
A calibration of cellulose isotopes in modern prostrate Nothofagus and its application to fossil material from Antarctica



Rhian L. Rees-Owen, Rob J. Newton, Ruza F. Ivanovic, Jane E. Francis, James B. Riding, Alina D. Marca

PII:	S0048-9697(20)35776-4
DOI:	https://doi.org/10.1016/j.scitotenv.2020.142247
Reference:	STOTEN 142247
To appear in:	Science of the Total Environment
Received date:	28 February 2020
Revised date:	21 August 2020
Accepted date:	4 September 2020

Please cite this article as: R.L. Rees-Owen, R.J. Newton, R.F. Ivanovic, et al., A calibration of cellulose isotopes in modern prostrate Nothofagus and its application to fossil material from Antarctica, *Science of the Total Environment* (2020), https://doi.org/10.1016/j.scitotenv.2020.142247

This is a PDF file of an article that has undergone enhancements after acceptance, such as the addition of a cover page and metadata, and formatting for readability, but it is not yet the definitive version of record. This version will undergo additional copyediting, typesetting and review before it is published in its final form, but we are providing this version to give early visibility of the article. Please note that, during the production process, errors may be discovered which could affect the content, and all legal disclaimers that apply to the journal pertain.

© 2020 Published by Elsevier.

A calibration of cellulose isotopes in modern prostrate *Nothofagus* and its application to fossil material from Antarctica

Rhian L. Rees-Owen<sup>a,1</sup>, Rob J. Newton<sup>a,\*</sup>, Ruza F. Ivanovic<sup>a</sup>, Jane E. Francis<sup>b</sup>, James B. Riding<sup>c</sup>, Alina D. Marca<sup>d</sup>

<sup>a</sup>School of Earth and Environment, University of Leeds, Leeds, UK

<sup>b</sup>British Antarctic Survey, Cambridge, UK

<sup>C</sup>British Geological Survey, Nottingham, UK

<sup>d</sup>School of Environmental Sciences, University of East Anglia, Norwich, UK <sup>1</sup>Present Address: Department for Business, Energy, and Ir Jusuial Strategy, 1 Victoria St, Westminster, London SW1H 0ET

\*corresponding author: r.j.newton@leeds.ac.u'

#### Abstract

Carbon and oxygen isotopes ( $\delta^{13}$ U and  $\delta^{18}$ O) in tree rings are widely used to reconstruct palaeoclimate variables such as 'emperature during the Holocene (12 thousand years ago present), and are used in creasingly in deeper time. However, their use is largely restricted to arboreal trees, which excludes potentially important data from prostrate trees and shrubs, which grow in high latitude and altitude end-member environments. Here, we calibrate the use of  $\delta^{13}$ C and  $\delta^{18}$ O as climatic archives in two modern species of southern beech (*Nothofagus*) from Tierra del Fuego, Chile, at the southern limit of their current range. We show that prostrate trees are potentially suitable archives for recording climatological means over longer periods (on the order of decades), which opens up these important environments for tree ring isotope analysis. We then apply our new understanding to a remarkable late Neogene (17-2.5 Ma) fossil *Nothofagus* assemblage from the Transantarctic Mountains, Antarctica, representative of a

prostrate tundra shrub growing during a period of significant ice sheet retreat. The  $\delta^{13}$ C of the fossil cellulose was found to be ~4‰ enriched relative to that of the modern tress. This is likely to be due to a combination of a more positive  $\delta^{13}$ C of contemporaneous atmospheric CO<sub>2</sub> and enhanced water use efficiency at the fossil site. Using the cellulose- $\delta^{18}$ O in the fossil wood, we are able to reconstruct precipitation oxygen isotopes over the Antarctic interior for the first time for this time period. The results show that  $\delta^{18}O_{\text{precip}}$  over Antarctica was -16.0±4.2‰, around 12‰ enriched relative to today, suggesting changes in the hydrol cical cycle linked to warmer temperatures and a smaller ice sheet.

Keywords: Antarctica; Neogene; Sirius Group; tree rin ; is topes, precipitation

#### 1 Introduction

Tree ring stable isotope analysis is a powe rul and widely-used tool for palaeo-climatic reconstructions (Cernusak and English 2014; Gessler *et al.*, 2014). It can provide rare insights into terrestrial palaeo-climate and environmental evolution at high temporal resolution, providing information on temperature (Gaden *et al.*, 2007; Naulier *et al.*, 2014; Lavergne *et al.*, 2016, 2018), precipitation (Cullen and Guerson, 2009; Xu *et al.*, 2016), drought (Kress *et al.*, 2010; Labuhn *et al.*, 2016), and large-scale atmospheric circulation patterns (Xu, Sano and Nakatsuka, 2013; Grießinger *et al.*, 2018).

A key source of information in much of this work is the oxygen isotopic composition of tree ring cellulose ( $\delta^{18}O_{cell}$ ). The theory on the underpinning variables controlling  $\delta^{18}O_{cell}$  is relatively well developed, albeit with large uncertainties and knowledge gaps e.g. (Gessler *et al.*, 2014; Treydte *et al.*, 2014). The relationship between these variables and  $\delta^{18}O_{cell}$  can be described by various numerical models and used to investigate oxygen isotope variations in multiple settings (Roden and Ehleringer, 2000; Farquhar and Gan, 2003; Ogée *et al.*, 2003, 2009; Danis *et al.*,

2012; Lavergne, Gennaretti, *et al.*, 2017). Cellulose oxygen isotopes are governed by a complex array of factors, including source water isotopic composition (itself a result of precipitation isotopes, soil residence time, and evaporative effects); leaf water enrichment due to transpiration (Yakir and Sternberg, 2000); fractionation between leaf water and carbonyl oxygen (Sternberg and DeNiro, 1983; Sternberg and Ellsworth, 2011); and other oxygen exchange processes between organic compounds and surrounding water, for example during remobilisation of organic matter or cellulose biosynthesis (e.g. Hi<sup>II</sup> *et al.*, 1995; Sternberg *et al.*, 2006; Gessler *et al.*, 2007; Offerman *et al.*, 2011; Nabeshima *et al.*, 2018). The underpinning link with source water oxygen isotopes means that tree-ring cellulose  $\delta^{18}$ O can be used to reconstruct the oxygen isotopic composition of precipite: This in itself is a function of precipitation amount, altitude, temperature, residence *form* in the atmosphere, distance from moisture source and transport patterns (Dansgrance 1964; Sime *et al.*, 2009; Aggarwal *et al.*, 2012). Cellulose  $\delta^{18}$ O can therefore be used *fors* a proxy for reconstructing global and regional hydrological change, for example, changers in basinal water regimes (Brienen *et al.*, 2012) or large-scale atmospheric circulation patterns (Baldini *et al.*, 2008; Zhu *et al.*, 2012).

Carbon isotopes in tree-ring cellul se ( $\delta^{13}C_{cell}$ ) also have utility as a palaeoclimatic proxy. In general,  $\delta^{13}C_{cell}$  is control ed, y the  $\delta^{13}C$  of atmospheric CO<sub>2</sub> (McCarroll and Loader, 2004; Treydte *et al.*, 2007); atm spheric CO<sub>2</sub> concentrations (Beerling, 1996; Köhler *et al.*, 2010; Battipaglia *et al.*, 2013), along with other factors that affect stomatal conductance including soil moisture and atmospheric vapour pressure deficit; and factors that control photosynthetic capacity such as nutrient availability and irradiance (Ehleringer *et al.*, 1986; Farquhar, Ehleringer and Hubick, 1989; Cernusak *et al.*, 2007; Cernusak, Winter and Turner, 2009). A range of downstream metabolic processes also play a role in shaping  $\delta^{13}C_{cell}$ , including postcarboxylation fractionation, phloem loading and transport, and respiratory isotope fractionation (Gessler *et al.*, 2009; Priault, Wegener and Werner, 2009; Werner and Gessler, 2011; Werner *et* 

*al.*, 2011).

Both carbon and oxygen tree ring isotopes are increasingly being applied to older time periods of up to 53 Ma as more fossil plants with adequate preservation are being recovered (Jahren and Sternberg, 2008; Schubert and Jahren, 2011; Schubert *et al.*, 2012; Wolfe *et al.*, 2012; Hare *et al.*, 2018). One particular advantage of this growing dataset is the ability of tree ring isotopes to reconstruct climatic parameters that are much harder to access through marine sediments. These include environmental geochemical signals like precipitation isotopes (Ballantyne *et al.*, 2006; Jahren and Sternberg, 2008; Jahren *et al.*, 2009) and atmospheric carbon isotopes (Arens, Jahren and Amundson, 2000; Jahlen *et al.*, 2001). A notable example is the rich treasure trove of exceptionally well-preserve <sup>1</sup> Eo zene and Pliocene fossil wood from multiple kimberlite deposits in the Canadian High for tic. These fossil recoveries have revealed unique details about Eocene and Pliocene providing insights into high latitude climate variability (Ballantyne *et al.*, 2006, 2010; Jahlen and Sternberg, 2008; Jahren *et al.*, 2009; Csank *et al.*, 2011; Wolfe *et al.*, 2006, 2010; Jahlen and Sternberg, 2008; Jahren *et al.*, 2009; Csank *et al.*, 2011; Wolfe *et al.*, 2012).

In this study, we apply trearing isotope analysis to a unique suite of fossil prostrate or *krummoltz Nothofagus* treas recovered from the mid-late Neogene (~17 – 2.5 Ma) Sirius Group deposits at the Oliver Bluffs in the Transantarctic Mountains, Antarctica (85°07'S, 166°35'E; Webb and Harwood, 1987, 1993; Francis and Hill, 1996; Hill, Harwood and Webb, 1996). The plants were deposited at a similar latitude to today (Lawver and Gahagan, 2003) and represent a period of significant Antarctic Ice Sheet retreat, where warming of the continent allowed a tundra-like shrub to grow 480 km from the South Pole.

Based on both geochemical (Rees-Owen et al., 2018) and macrofossil-derived (Francis and Hill,

1996; Ashworth and Cantrill, 2004) palaeothermometers, continental summer temperatures during the trees' lifetimes were ~5°C, implying a weakened latitudinal temperature gradient compared to the present day, where the mean temperature in December is -3.4°C (McMurdo Station; 77°51'S, 166°40'E). Shallower gradients are also supported by vegetation and marine proxy-based reconstructions, indicating, for example, a reduction of ~5.5°C in the meridional temperature gradient during the early Pliocene relative to today (Brierley *et al.*, 2009; Pound *et al.*, 2012).

The age of these sediments has been the subject of a lengthy dubate, relating to the nature of the East Antarctic Ice Sheet under warmer-than-present crino.icons (Barrett, 2013). Biostratigraphical dating of the plant fossils by association with late Pliocene marine diatoms (Webb et al., 1984; Harwood, 1986) suggests the incursion of seaways deep into the Antarctic interior and indicates a dynamic ice sheet acting as 3 million years ago. This relatively young age for the plant fossils has been challenged by suggestions that the diatoms represent windblown contamination from the open occon, Surckle and Potter, 1996; Stroeven, Prentice and Kleman, 1996). Furthermore, cosr log nic exposure dating of nearby moraines indicates these sediments are much older (at 'ea.' 5 Ma, but possibly as old as 17 Ma; Ackert, Jr. and Kurz, 2004) and therefore that the ice sheet has been a stable climatic feature since the mid-Miocene. Evidence for a periodical, reduced ice sheet accompanied by vegetation along the margins exists for the mid-Miocene (17-15 Ma; Warny et al., 2009; Feakins, Warny and Lee, 2012; Griener et al., 2015; Gasson et al., 2016; Levy et al., 2016). Increasingly both modelling (Dolan et al., 2011; Austermann et al., 2015; Pollard, Deconto and Alley, 2015; Pollard and Deconto, 2016) and data (Fielding et al., 2012; Cook et al., 2013; Ohneiser et al., 2020) studies also suggest that at least partial EAIS retreat occurred during the Pliocene, allowing a tundra shrub to grow around 4.1 Ma. These competing scenarios pose a challenge to dating these fossils. Nevertheless, the fossiliferous bed clearly represents a period of significant East Antarctic Ice

Sheet (EAIS) retreat in response to warming temperatures (Mercer, 1986; Francis and Hill, 1996). Our data will therefore give novel insight into past Antarctic climate change during a vital period in its glacial history.

To date, the vast majority of tree ring stable isotope studies have been applied to trees with an arboreal habit. Prostrate trees (where stems grow horizontally to avoid harsh conditions such as freezing winds e.g. Salix arctica in the High Arctic and the fossil plants considered in this study) and shrubs are increasingly used in modern dendrochronological Endies (Woodcock and Bradley, 1994; Hantemirov, Shiyatov and Gorlanova, 2011; Buras and Wilmking, 2014), where they can provide vital information on past climate for tree-less regions such as those at high latitude or altitude, and deserts. However, to our know dge, no studies using tree ring isotopes in prostrate plants to reconstruct past climate exist, so there is uncertainty over the extent to which isotope theory developed for arboreal tree rings holds true for krummholz-type plants. Therefore, the objective of the first part of the study is to calibrate the use of tree ring isotopes  $(\delta^{13}C \text{ and } \delta^{18}O)$  in high latitude prostrate trees for climatic reconstructions using plants from Isla Navarino, Chile, where two decide out southern beech (Nothofagus) species grow in both arborescent and prostrate forr. in a subpolar forest environment at the southern limit of their range. The objective of the encound part is to apply this new knowledge to our fossil Nothofagus trees to enhance our unconstanding of how the Antarctic Ice Sheet has behaved during past warm periods of Earth's history.

#### 2 Materials and methods

#### 2.1 Oliver Bluffs; fossil site

The fossil wood was sampled from a sedimentary succession at Oliver Bluffs in the Dominion Range of the Transantarctic Mountains (85°07'S, 166°35'E), which forms part of the Sirius Group sediments (Fig. 1). The fossil plant material occurs within one main bedding horizon in the central part of the exposure at Oliver Bluffs, on the eastern side of the upper valley of the

Beardmore Glacier. The present elevation is approximately 1760 m above sea level, but deposition likely occurred at a much lower altitude (Webb and Harwood, 1993; Ackert, Jr. and Kurz, 2004). The sedimentary sequence consists of glacial diamictites, and are thought to be lodgement tills deposited by the ancestral Beardmore Glacier during glacial advance and retreat (McKelvey *et al.*, 1991). The fossiliferous bed containing fossil wood and leaves comprises poorly-sorted sandstones with silt lenses, representing an outwash deposit, in places burying poorly-developed glacial soils on a braided outwash plain (Ashworth and Cantrill, 2004). We envisage sporadic accretion of sediment over the plain, such thrate, and cantrill, 2004). We retreat event (Rees-Owen *et al.*, 2018).

The fossil wood fragments were first described as  $r_{i}$  thofagus (Carlquist, 1987) and later identified as *Nothofagus beardmorensis* and are dated to between 17 and 2.5 Ma (Hill and Jordan, 1996; Hill, Harwood and Webb, 199c). Leaf remains and tree ring analyses suggest that these were deciduous prostrate shrubb, vely similar to the *krummholz N. pumilio* and *N. antarctica*, which grow at the treeline in rierra del Fuego, Chile (Francis and Hill, 1996). Due to the small ring size (<100 µm) and friability of the material, fossil wood fragments were sampled for isotope analysis in bulker by isolating individual rings where possible, so our measurements are averages over multiple years and up to several decades. The necessity of combining multiple rings together for the analysis of the fossil wood material sets the context for the modern part of our study in which we stress the interpretation of data on decadal rather than annual timescales.

#### 2.2 Isla Navarino; modern analogue site

Isla Navarino (55°56'S, 67°37'W; Fig. 1) is part of the Magellanic subpolar forests ecoregion which stretches west of the Andes down to Tierra del Fuego, Chile. The island has a maritime climate, with mean annual temperatures of 6 °C, average summer highs of 10°C and winter

averages of 2°C. Cool windy conditions prevail year round; Mean Annual Precipitation (MAP) is 400-500 mm, which is uniformly distributed throughout the year. The island vegetation is characterised by Magellanic forest dominated by *Nothofagus* trees to the north, and Magellanic moorland to the south.

The overall intention of this study is to ascertain whether the Antarctic fossil trees can be used for tree ring isotope work, so we designed our sampling strategy for the modern plants to mimic this where possible, including limiting our study to Nothofagus only. Wood cores and rounds from branches (for prostrate trees) from 31 living trees were collected at five sites on Isla Navarino during the austral summer of 2013. Three species of *Aothofagus* trees grow on the island, one evergreen species (N. betuloides) and two leciduous species (N. antarctica and N. pumilio). Because the fossil Nothofagus from the Sups Group sediments are deciduous (Hill, Harwood and Webb, 1996), cores were taken from two deciduous Nothofagus species over an altitude transect from near sea-level to the trealine (~600 m) at 5 sites (Table 1; Fig. 1). Over the transect, Nothofagus ranged in hear from arborescent (single stem and generally greater than 4 m in height) to krummholz form (i.e. prostate, with a small trunk or stem and multiple branches lying horizontally upon the ground). Species were identified by leaf character (Moore, 1983) and sampled during the neight of austral summer 2013 (January), when the trees were in full leaf. Arborescent tree were cored at chest height (~130 cm above the ground) using an increment wood corer with a diameter of 5 mm. Prostrate individuals were sampled from primary branches in order to match sampling from the fossil trees. Two cores or rounds were sampled per individual tree and the cores and rounds were air-dried; cores were stored in plastic straws. Rounds were sanded with progressively fine sandpaper, and the surface of the tree-ring cores were cut using a core-microtome to improve ring visibility.

The core samples were dated to the calendar year of their formation and cross-dated using the techniques described in (Stokes and Smiley, 1968). These were then statistically tested using

the programme COFECHA (Holmes, 1983; Grissino-Mayer, 2001) and chronologies were constructed using ARSTAN. As the austral growing season overlaps two calendar years, rings were assigned to the year when ring growth began (i.e. the last complete ring taken for each core in January 2013 was dated to austral summer 2011, as the 2012-2013 ring was still incomplete at the time of sampling).

A 30 year sequence was isolated for isotopic analysis covering the period 1981-2011. This sequence length was chosen to roughly match the available tree ring spans of the fossil trees sampled here. Tree rings are composed of earlywood and latewood the former comprises large thin-walled cells made of stored photosynthates from the previous year and the latter comprises thicker-walled cells formed during summer. Therefore to carticle at true annual resolution, it has been suggested that only latewood should be taken (Sixter *et al.*, 1995). However, the rings in the prostrate plants in this study were too small to obtain sufficient latewood, so the entire ring was sampled each time; this approach habe an used successfully to reconstruct temperature in the same region (Lavergne *et al.*, 20, 5). Isotope ratios were measured separately for each year and each tree. There are multiple missing years in the isotope chronologies where rings were too small to extract sufficient callulose for analysis.

Chronologies at annual reaction require the construction of chronologies that are statistically representative of the vancbuilty of the site. An Expressed Population Signal (EPS; Wigley, Briffa and Jones, 1984) was calculated for each site's  $\delta^{18}$ O and  $\delta^{13}$ C chronologies. This is a measure of how well a chronology constructed from a finite number of trees represents the hypothetical perfect or true chronology; a value of 0.85 is generally considered to be an acceptable confidence level. On the whole, EPS is highly sensitive to the number of trees in the chronology. In this study, the EPS for each site was low (particularly for  $\delta^{13}$ C) (0.65 – 0.87 for  $\delta^{18}$ O; 0.46 – 0.76 for  $\delta^{13}$ C), suggesting that a greater sample size is needed to be representative of the whole sample site, particularly for  $\delta^{13}$ C, which generally exhibits lower EPS (Daux *et al.*, 2018).

Because we are not intending to develop a detailed chronology for Isla Navarino, but instead test whether tree ring isotopes are broadly applicable to our prostrate fossil trees, we judge that this is adequate for the purposes of this study.

Soil and root samples were also collected, along with water from a stream network covering the altitude transect in order to estimate source water  $\delta^{18}$ O. Soils were sampled from 50 cm depth around the roots of three trees from each of the five sites (where  $\gamma_{0\%}$  of *Nothofagus* forest root mass is situated; Schulze *et al.*, 1996). Root samples were take it is mat least one tree at three of the five sites. Roots and soils were wrapped in cling film, tored in multiple airtight bags and frozen until required for water extraction. Source water camples were taken from seven fast-flowing streams and one lake, covering the entire altitudine transect, filtered (0.2 µm), and stored in McCartney vials.

#### 2.3 Sample preparation and isotopic analycis

Except where otherwise indicated, the poloving procedures were all carried out in the University of Leeds Cohen Geochemistry laboratories in the School of Earth and Environment, 2013 - 2016.

Oxygen isotope ratios are ext ressed as  $\delta^{18}$ O; where delta notation is the conventional notation used for the ratio of isotopes (e.g.  ${}^{18}$ O/ ${}^{16}$ O) in a sample (R) relative to a standard (R<sub>STD</sub>) such that  $\delta = (R/(R_{STD} - 1)1000)$ , reported in per mil (‰). Results are reported with respect to Vienna Standard Mean Ocean Water (VSMOW). Carbon isotope ratios ( ${}^{13}$ C/ ${}^{12}$ C) are expressed as  $\delta^{13}$ C and reported relative to the Vienna Pee Dee Belemnite standard.

#### 2.3.1 Preservation of fossil material

Exceptional preservation of the fossil *Nothofagus* utilised in this study is well documented (Francis and Hill, 1996), and is supported by scanning electron microscope imaging (Fig 1D), which shows excellent retention of wood fibres. Although it is clear that some degradation of vessels has occurred, this should not impact the isotopic signal of the remaining cellulose; cellulose extracted from fossil trees significantly older than those used in this study (up to 53 Ma; (Wolfe *et al.*, 2012; Hook *et al.*, 2014, 2015; Staccioli, Santon<sup>1</sup> and Pizzo, 2014) was extracted in low yield (<5%; Hook *et al.*, 2015) indicating a high us ree of cellulose degradation, but showed no signs of isotopic alteration. Mineral contaminants in the form of microcrystalline calcite were detected in the Sirius Group fossil trees using every dispersive X-ray spectroscopy, which could affect both  $\delta^{18}$ O and  $\delta^{13}$ C, hut use delignification step during extraction is performed below pH 5, which removes every every calcite. After extraction, cellulose was recovered as a white fluffy material (5 - 30 % ) eld), which is a clear indication that cellulose is well-preserved and hence the fossil material is appropriate for isotope analysis.

#### 2.3.2 Cellulose isotope measure me. "ts

Cellulose was extracted from Coti. modern and fossil samples using batch extraction equipment described by (Wieloch *et al.*, 2011). To summarise, ground wood samples were heated in aqueous NaOH solution (5%, 2 hours, 60°C, repeated twice) to remove tannins, resins and fatty acids. Samples were then heated (60°C) in acidified NaClO<sub>2</sub> (via glacial acetic acid; 7.5%, pH 4-5) for 10 hours; this step was repeated four times to ensure complete delignification. Finally, we used a solution of NaOH (17%; 60°C, 2 hours) to remove hemicelluloses, leaving  $\alpha$ -cellulose for analysis. Cellulose samples were homogenised using a Retsch MM301 Mixer Mill, then freeze-dried for 24 hours to remove ambient water. Samples were stored in Eppendorf vials and kept in a desiccator for >24 hours prior to isotope analysis.

In order to measure  $\delta^{18}O_{cell}$ , the milled, freeze-dried cellulose samples were weighed, packed into silver capsules and pyrolysed at 1450°C. Oxygen isotope ratios were measured using an elemental analyser with a purge and trap column (Elementar vario PYRO cube), coupled to an Isoprime isotope ratio-mass spectrometer. Ratios of  ${}^{18}O/{}^{16}O$  were converted to  $\delta^{18}O_{VSMOW}$  with a one point linear calibration using IAEA-601 (benzoic acid;  $\delta^{18}O = 23.15 \pm 0.3\%$ ) with reference to cellulose from Sigma-Aldrich, UK (Lot#SLBD2972V; hereafter Leeds Sigma cellulose). The Leeds Sigma cellulose was analysed at the University of Leeds a cinst IAEA-CH-3 cellulose, assuming  $\delta^{18}$ O = 31.9±0.5‰ (Hunsinger, Hagopian and Jahren, 201 )) and assigned a value of 29.2±0.2. Standards were included at an interval of every twilke samples. Within-run reproducibility of an internal check standard was  $\pm 0.37^{\circ}$  to  $5^{13}$ C analysis, extracted cellulose samples were weighed and packed into tin capsulco. Carbon isotope ratios were measured using an Elementar vario PYRO cube elementa, analyser coupled to an Isoprime mass spectrometer. The encapsulated samples w. re combusted at 1150°C in pure oxygen. Ratios of <sup>13</sup>C/<sup>12</sup>C were calibrated to the international VPDB scale using in-house urea and C4 sucrose. These were assigned values of -47.23±0.22‰ and -11.93±0.24‰, respectively after calibration using six replicates of each of the following international standards: IAEA-LSVEC (-46.479‰), IAEA-CH7 (-31.83‰), IAEA-C.12 (-10.45‰) and IAEA-CO1 (+2.48‰). The precision obtained for repeat analysis was  $\downarrow$  stuer than ±0.2‰ ( $\sigma$ ).

#### 2.3.3 Water isotope measurements

Water was extracted from roots and soils by cryogenic vacuum distillation, following the procedure detailed by West, Patrickson and Ehleringer (2006). Extracted samples, along with stream waters, were stored frozen until they were measured for water isotope ratios at the School of Environmental Sciences, University of East Anglia, UK. The <sup>18</sup>O/<sup>16</sup>O ratios were

analysed using a Picarro L1102-i cavity ring-down spectroscopy analyser with a CTC Analytics autosampler. Each sample was injected and measured 6 times using 2.5  $\mu$ l of water for each injection. Together with the samples, two secondary international standards (USGS 64444 and USGS 67400) and one internal laboratory standard (NTW – Norwich tap water) were measured, each injected 10 times in order to minimize memory effects. Final isotopic compositions were calculated using the calibration line based on the secondary international standards and reported in permil units with respect to V-SMOW on the V-SMOW – SLAP scale. The precision of the measurements is 0.1 ‰ for  $\delta^{18}$ O.

The isotopic composition of plant source water for the mode n *N* thofagus in this study was constrained by measuring  $\delta^{18}$ O of soil waters ( $\delta^{18}O_{soil}$ ) for the five sites, which ranged between - 13.1±0.73‰ and -10.6±1.17‰ (1  $\sigma$ ; grand mean = -11.9±0.99‰; n=16; Table 1). Oxygen isotopes from eight streams and lakes across the sumpling transect ( $\delta^{18}O_{stream}$ ), ranged between -11.1‰ and -9.8‰ (mean = -10.8±0.41‰). Puot water extracted from *Nothofagus* trees at three sites (mean = -10.5±0.54‰, n=4) was isotopically similar to  $\delta^{18}O_{stream}$  and  $\delta^{18}O_{precip}$ , indicating that plants took up water from an amously integrated precipitation signal.

The  $\delta^{18}$ O data presented here only represent one year's precipitation. We also used temperature, precipitation and precipitation  $\delta^{18}$ O data from the nearby Global Network of Isotopes in Precipitation (GNIP) station at Ushaia, Argentina (54°46'48" S; 68°16'48" W), approximately 50 km away, in order to take into consideration summer and winter seasonal precipitation in this study, noting that there are a number of missing years for the data set; a more complete dataset is available from Punta Arenas but this station is significantly further away. Mean summer precipitation for Ushaia was -9.9±0.9‰; mean winter precipitation was -11.92±0.75‰, which is not statistically different from the mean soil water  $\delta^{18}$ O (p<0.001).

# 2.3.4 Modelling $\delta^{18}O_{source}$

There are multiple models of varying complexity linking these parameters and it is not clear whether more complex models provide better predictions than simpler ones. For the purposes of this study, we used a relatively simple model given by eq. 1 (Anderson *et al.*, 2002), which was chosen because there are only two unconstrained parameters (relative humidity, RH, and the fraction of leaf water not subject to fractionation, *f*). We acknowledge that there are more complex process-based and mechanistic models described in the literature, but consider that the use of more complex models linking  $\delta^{18}O_{source}$  with  $\delta^{18}O_{cell}$  (Fode n, Lin and Ehleringer, 2000; Danis *et al.*, 2012) would require making assumptions about a la ger number of parameters which are difficult to constrain in deep time, for example a nount of precipitation and daily max and min temperatures. The Anderson model has been use,' in multiple studies to reconstruct past precipitation isotopes (Csank *et al.*, 2011; \voi.~ *et al.*, 2012; Hook *et al.*, 2015).

$$\delta^{18}O_{\text{source}} = \delta^{18}O_{\text{cell}} - (1 - f)(1 - RH)(\varepsilon_{\text{e}} + \varepsilon_{\text{k}}) - \varepsilon$$
(1)

where  $\varepsilon$  is the biological fractionation forthar associated with the formation of cellulose (+27±3‰; (Sternberg and DeNiro, 1983), the equilibrium liquid-vapour fractionation for water and approximates  $\delta^{18}$ O of atmospheric vapour (assumed here to be 11‰; Majoube, 1971) and the subscript *source* denoted source water. The kinetic liquid-vapour fractionation ( $\varepsilon_k$ ) is dependent on leaf morphology and boundary layer vapour transport conditions; broad-leaf trees have quasi-laminar boundary layer conditions so  $\varepsilon_k = 21\%$  (Buhay, Edwards and Aravena, 1996). The parameter *f* is the fraction of leaf water not subject to evaporation (Allison, Gat and Leaney, 1985) and also includes the isotopic alteration of carbon-bound oxygen via exchange with stem water (Roden and Ehleringer, 1999).

We tested the assumptions made by Anderson et al. (2002) using measured  $\delta^{18}O_{cell}$  from the modern analogue trees as input for the model (with RH = 0.7, *f* = 0.2 as in Allison et al., 1985)

and compared the results against measured  $\delta^{18}O_{source}$  (i.e. soil and stream water)  $\delta^{18}O_{root}$  from Isla Navarino, and the GNIP precipitation data from Ushaia. In order to apply the model to fossil *Nothofagus*, we applied a large range of values for RH that are consistent with measurements from high latitude modern analogue sites such as Isla Navarino (0.5 - 0.85) and using a random number generator with uniform distribution, we sampled between these constraints (n=10000) to provide an estimate of the possible range of  $\delta^{18}O_{precip}$ .

#### 3. Results and discussion

### 3.1. Oxygen and carbon isotope ratios in modern Nothofagus

Oxygen and carbon isotope ratios in modern *Nothofagu*'s trees over a range of morphologies were measured to provide a first order check on the ability of fossil prostrate *Nothofagus* plants to record long-term climate and environmental vanchies. Mean  $\delta^{18}O_{cell}$  for all sites over the sample period (1981-2011) ranged between A.1% and 26.9%. There was no statistically significant difference between the two Nethofagus species (p>0.7; Student's unpaired *t*-test). However, there is also no statistically significant difference between the two Nethofagus species (p>0.7; Student's unpaired *t*-test). However, there is also no statistically significant difference between sites for mean  $\delta^{18}O_{cell}$ , and therefore for altitude and morphology (i.e. prostrate or arboreal form), indicating that morphology does not impact absolute  $\delta^{10}O_{cell}$  integrated over multiple tree rings. Intriguingly, prostrate trees in this study exhibit much is reference variability than their arborescent counterparts ( $\sigma = 2.1\%$  and  $\sigma = 0.8\%$ , for arboreal and prostrate morphologies, respectively (Fig. 3)). Prostrate plants are more aerodynamically decoupled from the atmosphere, and retain tight control over their microclimate (Barrera *et al.*, 2000; Korner, 2003), which may reduce inter-tree variability in transpiration.

Mean  $\delta^{13}C_{cell}$  for each site ranged between -27.2‰ and -26.7‰, (grand mean = -26.6±0.7‰), which is consistent with typical values for C3 land-plants (O'Leary, 1988). Mean inter-tree variability was low ( $\sigma$  range = 0.6 - 0.8‰) and did not vary with altitude or morphology. In this

case,  $\delta^{13}C_{cell}$  variability may be dominated by carbon assimilation rather than stomatal conductance (in support of findings of Farquhar, Barbour and Henry, (1998) and Scheidegger *et al.*, (2000) for example). A dominant stomatal conductance signal would lead to co-varying carbon and oxygen isotope ratios with morphology (Lavergne, Daux, *et al.*, 2017; Guerrieri *et al.*, 2019).

The low EPS in this study means our chronology is inappropriate for studying climate variations at interannual resolution, and would need to be updated with more crees if that were the purpose of the study. However, this does not prevent us using the data to updated a longer-term integrated climate signal; the low inter-tree variability in the producate plants in particular suggests they may function well as a record of climate of rodo nation integrated over longer timescales and we test this hypothesis using a physical glical model below. This is particularly pertinent to the fossil plants in this study, where the ring widths are extremely narrow and do not provide sufficient material for analysis of annual resolution; data from the fossil plants is integrated over the entire individual plants.

#### 3.2 Carbon isotopes in fossil No. hoj ... ous

Mean  $\delta^{13}C_{cell}$  was -22.6±1.9% (1 J). The inter-tree variability here is much larger than in either the arboreal or prostrate planes from Isla Navarino (-26.6±0.7‰), which again is consistent with the dataset spanning millionnial timescales. This range of values is significantly enriched by ~+4‰ (p<0.001) relative to the mean values seen in the modern *Nothofagus* trees (Fig. 2).

Scarring on the bark (Francis and Hill, 1996) of the fossil plants implies strong winds and paleosol analysis suggests that MAP was 120-220 mm (Retallack, Krull and Bockheim, 2001), which is considerably lower than the MAP on Isla Navarino (400-500 mm). This would lead to enhanced water stress, although fossil *Nothofagus* leaves associated with the wood fragments are large in size indicating that the plants were not living in a marginal habitat (Hill et al., 1996)

and thus any water stress could not have been too severe. For both fossil tree age scenarios, atmospheric CO<sub>2</sub> was equal to, or greater than present day, at ~400 ppm for the Pliocene, and exceeding 500 ppm for the warmest periods of the mid-Miocene (Pagani *et al.*, 2010; Holbourn *et al.*, 2015; Levy *et al.*, 2016). Both of these factors would lead to enhanced water-use efficiency, reducing stomatal conductance and hence enriching  $\delta^{13}C_{cell}$ .

Additionally, Tipple, Meyers and Pagani, (2010) (Tipple, Meyers and Pagani, 2010) find that  $\delta^{13}$ C of atmospheric CO<sub>2</sub> was higher than present day for both the relicience (between around - 6.7 and -6‰) and mid-Miocene (between around -5.7 and -5%) compared to between -8.5 and -7.5‰ for the present day (Keeling *et al.*, 2017). This increase in the baseline  $\delta^{13}$ C in combination with enhanced water-use efficiency, is subject to explain the large enrichment we see between modern and fossil  $\delta^{13}$ C<sub>cell</sub> data.

# 3.3. Source water $\delta^{18}$ O in modern Nothofag.

There was no significant trend in  $\delta^{18}$ O of measured soil, root or stream waters with altitude, which is most likely because of the email altitude range covered in this study (0-600 m). Sites 2 and 3  $\delta^{18}$ O<sub>soil</sub> are statistically different from each other (p<0.05; one way ANOVA with post-hoc Tukey test) and site 2 is alon significantly depleted relative to the stream and root water, suggesting an increased contribution from winter precipitation to soils. From these observations we infer that plant source water  $\delta^{18}$ O ( $\delta^{18}$ O<sub>source</sub>) can be treated as  $\delta^{18}$ O<sub>precip</sub>, where  $\delta^{18}$ O<sub>precip</sub> is controlled by latitude, condensation temperature and precipitation amount (Dansgaard, 1964).

# 3.4 Source water $\delta^{18}$ O prediction from modern cellulose $\delta^{18}$ O

We now test whether  $\delta^{18}O_{\text{precip}}$  can be reconstructed from  $\delta^{18}O_{\text{cell}}$ , using the model from Anderson et al., (2002).

The chosen model under-predicted  $\delta^{18}O_{source}$  by between 0.2‰ and 2.9‰ (mean for all sites =

1.5‰; Fig. 3). This could be due to model parametrization; we chose a value of exactly 27‰ for the biological fraction factor  $\varepsilon$ , but another value within the accepted range of 24-30‰ could equally be chosen (as in Anderson et al., 2002 and demonstrated by the *x*-axis error bars). Moreover, modelled  $\delta^{18}O_{source}$  was not statistically different from  $\delta^{18}O_{root}$ ,  $\delta^{18}O_{stream}$  or GNIP summer precipitation, indicating that the model works well for predicting  $\delta^{18}O_{precip}$  from measured  $\delta^{18}O_{cell}$  in *Nothofagus*. We now apply the model to the fossil *Nothofagus* in order to calculate ancient  $\delta^{18}O_{precip}$ .

# 3.5. Reconstructing ancient precipitation $\delta^{18}$ O from fossil Notlog gus

Mean  $\delta^{18}O_{cell}$  for the fossil plants was 20.3±3.0‰. The intertree variability is similar in magnitude to that seen in modern trees, but is greater the the inter-tree variability seen in the prostrate plants of this study. It seems likely that type data capture both significant temporal variability and climate variability. It is impo can to note that here, we are treating all fossils as being geologically contemporaneous at they were all collected from the same bed, but it is highly likely that our data may span r. u'in a millennia. Ice sheet fluctuations during both the mid-Miocene and Pliocene occurred at orbital timescales (Greenop et al., 2014; Patterson et al., 2014); therefore the duration represented by the fossils must be less than 100 kyr, but long enough for poorly developed boils to form and woody plants to colonise the area. This is consistent with the larger rariability in the fossil data compared to the modern. Mean  $\delta^{18}O_{cell}$  for the Sirius Group plant is significantly depleted by  $\sim 5\%$  (p<0.001) relative to the mean of the modern Nothofagus trees from Isla Navarino (25.5±1.5‰). Broadly, there are two major controls on  $\delta^{18}O_{cell}$ , which could cause such an offset: evapotranspiration rates (controlled by relative humidity and stomatal conductance) and  $\delta^{18}$ O of the plant's source water (McCarroll and Loader, 2004). From the modern data, we assume that plant source water is equal to precipitation  $\delta^{18}$ O within the uncertainty of precipitation variability. In addition to latitude,

precipitation amount, and temperature, there are further processes that could modify this signal, including evaporation from soil or plants using groundwater as a moisture source. Depletion could result from a large decrease in stomatal conductance caused by increased vapour pressure deficit reducing evapotranspiration from leaves. However, vapour pressure deficit across southern Chile is already relatively low (<0.5 kPa; Du *et al.*, 2018) and it is unlikely that there would have been significant decreases in vapour pressure deficit for Antarctica when summer temperatures are not predicted to have been much lower (Rees-Owen *et al.*, 2018). Alternatively, decreased  $\delta^{18}O_{cell}$  could be caused by a difference in  $s^{1e}O_{precip}$ , which is consistent with the higher palaeolatitude of the fossil plants (85°S for th  $\Rightarrow$  Sin us Group, 54°S for Isla Navarino). We test this hypothesis using the physiological model for  $\delta^{18}O_{precip}$  from Anderson et al. (2002). Using this approach, we calculate that mean continental Antarctic palaeoprecipitation was -16±4.2‰ (1  $\sigma$ ; ranging between -26‰ and -3.5%). Since  $\delta^{18}O_{cell}$  is strongly modified by ambient relative humidity, the large range to cur results is consistent with the conservative (i.e. wide) humidity range used in this study.

In the present day,  $\delta^{18}O_{\text{precip}}$  over Cast Antarctica is highly variable, ranging from -55‰ at the highest elevations and furthest from the coast, to -25‰ near sea level at lower latitudes <75°S (Masson-Delmotte *et al.*, 2003). However, there is considerable uncertainty surrounding the palaeoaltitude of the *Noth* of agus fossils sampled in this study (Ackert, Jr. and Kurz, 2004), which makes it difficult to provide context for the reconstructed  $\delta^{18}O_{\text{precip}}$  values. We therefore compared our record to measured

Antarctic  $\delta^{18}O_{precip}$  from sites above 75°S and less than 700 m above sea level (the height of the timberline on Isla Navarino; Masson-Delmotte et al., 2008), representing a reasonable habitat range. Reconstructed  $\delta^{18}O_{precip}$  was significantly enriched by ~+12‰ relative to modern  $\delta^{18}O_{precip}$  (ancient mean = -16‰, modern mean = -28‰; p <0.001; Fig. 4). Growth experiments have

suggested that plant  $\delta^2$ H (and therefore by extension,  $\delta^{16}$ O) can be significantly enriched in plants grown under continuous light, analogous to the polar light regime (Yang *et al.*, 2009). Therefore, part of the enrichment in the Sirius Group specimens could be accounted for by the continuous light regime experienced by the Antarctic plants during the growing season, which would increase  $\delta^{16}$ O<sub>cell</sub> via continuous transpiration, as opposed to the light regime on Isla Navarino, where plants undergo a diurnal transpiration-respiration cycle. However, the plants used by Yang et al. (2009) have a relatively high transpiration ration because of the relatively warm growing temperatures used in their experimental study. We suggest that the transpiration rate for the Sirius Group plants would likely be much lower black se of the cold summer temperatures (~5°C, compared to ~20°C in the environment used by Yang et al., 2009). Furthermore, *Nothofagus* have been documented as having significantly tighter stomatal control of transpiration than co-existing conifers (Ferné idez, Gyenge and Schlichter, 2009), as used by Yang et al. (2009). Therefore it seems like, *t* that there is much lower enrichment due to continuous light in the Sirius Group fossion (see Supplementary Information for further discussion).

Our result has implications for regional and global climate during periods of ice sheet retreat in the Neogene. A significant enrichment in precipitation isotopes implies a considerable change in some of the atmospheric, rocesses of the hydrological cycle. Plausible mechanisms include increased temperatures affecting fractionation during condensation, or changes in rainout patterns due to shifts in source moisture region or different atmospheric circulation patterns leading to a shortened vapour transport pathway. As previously discussed, warmer Antarctic temperatures (relative to today) are consistent with multiple contemporaneous terrestrial temperature proxies, which suggest that summer temperatures reached 5°C during the period of study (Ashworth and Kuschel, 2003; Ashworth and Preece, 2003; Ashworth and Cantrill, 2004; Rees-Owen *et al.*, 2018). This result is also consistent with both age scenarios for the site:

during both the mid-Miocene and Pliocene, sea surface temperatures in the Southern Ocean were several degrees warmer than today (Warny et al., 2009; McKay et al., 2012; Clark et al., 2013) and there is evidence for reduced sea ice cover (Whitehead, Wotherspoon and Bohaty, 2005; Warny et al., 2009). However, previous work by Feakins et al, (2012) suggests that the relationship between temperature and precipitation isotopes earlier in the Miocene (20 - 15 Ma) on the Antarctic coast was different from the modern, driven by increased evaporation from a warmer Southern Ocean. Similarly, isotopic disequilibrium between vapour and precipitation in modern-day Patagonia has been suggested to explain greater than expected  $\delta^{18}O_{cell}$ (Penchenat et al., 2020). This implies that other factors may also influence the hydrological cycle at this time, which is plausible within the context of a warmer Neogene world, where warmer Southern Ocean temperatures could drive an increase in evaporation from high latitude moisture sources. Equally, the smaller ice sheet cuild well have influenced regional atmospheric circulation patterns, and chainer in global atmospheric circulation are documented for the Pliocene (Brierley et al., 2009). These variables are likely to be important for understanding the full significance of o ir Jata, but are unconstrained, and a full exploration of hydrological changes is beyond the cope of this study. These questions could be more fully answered through further data collection to reduce proxy uncertainty, and the use of a coupled ocean-atmosphere clinate model to investigate hydrodynamic changes.

#### 4. Conclusions

By testing a simple physiological model linking  $\delta^{18}O_{cell}$  with  $\delta^{18}O_{precip}$  in two species of modern *Nothofagus* plants, which grow in both arboreal and prostrate form, we found that  $\delta^{18}O_{cell}$  of prostrate *Nothofagus* faithfully records  $\delta^{18}O_{precip}$  at multi- year resolution. Hitherto, most tree ring stable isotope analyses have been applied to trees with an arboreal habit in temperate and tropical environments. Therefore, it was previously unclear whether the assumptions made in

tree ring isotope theory hold true for *krummholz*-type plants, such as those from Oliver Bluffs, which feature growth asymmetry that could affect isotopic signals via resource partitioning. Our findings demonstrate that prostrate trees are potentially suitable archives for recording climatological means over longer periods (on the order of decades). This result opens up high latitude and altitude end-member environments in both palaeo and modern times for tree ring isotope analysis.

The carbon isotope composition of cellulose from exceptionally well-oreserved Neogene fossil wood from the Transantarctic Mountains, Antarctica was ~4‰ nore positive than that of the modern samples. This difference is best explained as the result of a more positive value for the  $\delta^{13}$ C of contemporaneous atmospheric CO<sub>2</sub> and enhanced vater use efficiency at the Oliver Bluffs site, although the precise contribution of each of these factors to this signal is unknown.

The oxygen isotopic composition of the fc sil vood provides new insights into Neogene hydrological cycling. Our record indicates that during a period of EAIS ice sheet retreat in which small prostrate shrubs colonised the expressed glacial landscape close to the South Pole, the hydrological cycle was marked to different to today with precipitation significantly enriched in <sup>18</sup>O by ~12‰ relative to modern precipitation over the continent. While the enrichment may be temperature driven alone, our result correlates well with the result of Feakins et al. (2012), suggesting that moisture cource regions may have been different in the past. However, it is not possible to distinguish between these two possibilities, or some combination of both, based on the geochemical data alone.

#### Acknowledgements

Many thanks are due to our two anonymous reviewers, whose detailed and helpful comments have helped to improve this manuscript. We thank F. Keay and A. Connolly of Leeds University for technical and analytical support, J. Forth for support in the field, and R. Brienen for

equipment loans and useful discussions on sampling tree rings. R.L.R.O. thanks the Natural Environmental Research Council (NERC) for supporting her PhD studentship (NE/K500847/1), the BGS for CASE support, and the Trans-Antarctic Association for support with fieldwork (TAA/13/10). R.I. was supported by a NERC Independent Fellowship (NE/K008536/1). J.B.R. publishes with the approval of the Executive Director, British Geological Survey (NERC). Fossil samples were obtained from A. Ashworth, North Dakota State University, and were collected during fieldwork for an NSF-funded project undertaken by A. Ashworth, J. Francis, D. Cantrill and S. Roof. Modern tree core samples were taken during the 2012-13 field season; thanks are due to Omora Ethnobotanical Park for permission to sample their trees and use their field station, as well as Marcelo Leppe at INACH for invaluable activice on conducting fieldwork in Chile.

#### References

Ackert, Jr., R. P. and Kurz, M. D. (2004) 'Age and uplift rates of Sirius Group sediments in the Dominion Range , Antarctica , from surface exposure dating and geomorphology', *Global and Planetary Change*, 42, pp. 207–225. doi: 10.1016/j.gloplacha.2004.02.001.

Aggarwal, P. K. *et al.* (2012) 'Stable isotopes in global precipitation: A unified interpretation based on atmospheric moisture residence time', *Geophysical Research Letters*, 39(11), p. n/a-n/a. doi: 10.1029/2012GL051937.

Allison, G. B., Gat, J. R. and Leaney, F. W. J. (1985) 'The relationship between deuterium and oxygen-18 delta values in leaf water', *Chemical Geology (Isc tope Geoscience Section)*, 58, pp. 145–156.

Anderson, W. T. *et al.* (2002) 'Model evaluation for reconstructing the oxygen isotopic composition in precipitation from tree ring cellulose over the last century', *Chemical Geology*, 182(2–4), pp. 121–137. doi: 10.1016/50002-2541(01)00285-6.

Arens, N. C., Jahren, A. H. and An. an

Ashworth, A. C. and Cantrill, D. J. (2004) 'Neogene vegetation of the Meyer Desert Formation (Sirius Group) Transantarctic Mountains, Antarctica', *Palaeogeography, Palaeoclimatology, Palaeoecology*, 213(1–2), pp. 65–82. doi: 10.1016/j.palaeo.2004.07.002.

Ashworth, A. C. and Kuschel, G. (2003) 'Fossil weevils (Coleoptera: Curculionidae) from latitude 85°S Antarctica', *Palaeogeography, Palaeoclimatology, Palaeoecology*, 191(2), pp. 191–202. doi: 10.1016/S0031-0182(02)00712-5.

Ashworth, A. C. and Preece, R. C. (2003) 'The first freshwater molluscs from Antarctica', *Journal Molluscan Studies*, 69(1), pp. 89–92. doi: 10.1093/mollus/69.1.89.

Austermann, J. *et al.* (2015) 'The impact of dynamic topography change on Antarctic ice sheet stability during the mid-Pliocene warm period', *Geology*, 43(10), pp. 927–930. doi:

10.1130/G36988.1.

Baldini, L. M. *et al.* (2008) 'Spatial variability in the European winter precipitation δ 18 O-NAO relationship: Implications for reconstructing NAO-mode climate variability in the Holocene', *Geophysical Research Letters*, 35(4), p. L04709. doi: 10.1029/2007GL032027.

Ballantyne, A. P. *et al.* (2006) 'Pliocene Arctic tempera' are constraints from the growth rings and isotopic composition of fossil larch', *Palaeogeogre in y Palaeoclimatology Palaeoecology*, 242(3–4), pp. 188–200.

Ballantyne, A. P. *et al.* (2010) 'Significantly warmer Arctic surface temperatures during the Pliocene indicated by multiple independent proxies', *Geology*, 38(7), pp. 603–606. doi: 10.1130/G30815.1.

Barrera, M. D. *et al.* (2000) 'Sumptural and functional changes in Nothofagus pumilio forests along an altitudinal gradient in Tierra del Fuego, Argentina', *Journal of Vegetation Science*, 11, pp. 179--188. doi: 10.2307/3236797.

Barrett, P. J. (2013) 'Resolving views on Antarctic Neogene glacial history – the Sirius debate', *Earth and Environmental Science Transactions of the Royal Society of Edinburgh*, 104(May 2013), pp. 31–53. doi: 10.1017/S175569101300008X.

Battipaglia, G. *et al.* (2013) 'Elevated CO2 increases tree-level intrinsic water use efficiency: insights from carbon and oxygen isotope analyses in tree rings across three forest FACE sites.',

New Phytologist, 197(2), pp. 544–54. doi: 10.1111/nph.12044.

Beerling, D. J. (1996) 'Ecophysiological responses of woody plants to past CO2 concentrations', *Tree Physiology*, 16(4), pp. 389–396. doi: 10.1093/treephys/16.4.389.

Brienen, R. J. W. *et al.* (2012) 'Oxygen isotopes in tree rings are a good proxy for Amazon precipitation and El Nino-Southern Oscillation variability', *Proceedings of the National Academy of Sciences*, 109(42), pp. 16957–16962. doi: 10.1073/pnas.1205977109.

Brierley, C. M. *et al.* (2009) 'Greatly Expanded Tropical Warm P to J and Weakened Hadley Circulation in the Early Pliocene', *Science*, 323(5922).

Buhay, W. M., Edwards, T. W. D. and Aravena, R. (1996, Evaluating kinetic fractionation factors used for ecologic and paleoclimatic reconstructions from oxygen and hydrogen isotope ratios in plant water and cellulose', *Geoch mic a et Cosmochimica Acta*, 60(12), pp. 2209–2218. doi: 10.1016/0016-7037(96)00073-7.

Buras, A. and Wilmking, M. (2014) Ctraight lines or eccentric eggs? A comparison of radial and spatial ring width measurements and its implications for climate transfer functions', *Dendrochronologia*. Elsevier Cr.oH., 32(4), pp. 313–326. doi: 10.1016/j.dendro.2014.07.002.

Burckle, L. H. and Potter, J. (1996) 'Pliocene-Pleistocene diatoms in Paleozoic and Mesozoic sedimentary and igneous rocks from Antarctica : A Sirius problem solved Pliocene-Pleistocene diatoms in Paleozoic and Mesozoic sedimentary and igneous rocks from Antarctica : A Sirius problem solved', *Geology*, 24, pp. 235–238. doi: 10.1130/0091-7613(1996)024<0235.

Carlquist, S. (1987) 'Pliocene Nothofagus wood from the Transantarctic mountains', *Aliso*, 11, pp. 571–583.

Cernusak, L. A. et al. (2007) 'Transpiration efficiency of a tropical pioneer tree (Ficus insipida) in

relation to soil fertility', *Journal of Experimental Botany*, 58(13), pp. 3549–3566. doi: 10.1093/jxb/erm201.

Cernusak, L. A. and English, N. B. (2014) 'Beyond tree-ring widths: Stable isotopes sharpen the focus on climate responses of temperate forest trees', *Tree Physiology*, 35(1), pp. 1–3. doi: 10.1093/treephys/tpu115.

Cernusak, L. A., Winter, K. and Turner, B. L. (2009) 'Physiologica' and isotopic (δ13C and δ18O) responses of three tropical tree species to water and nutrient availability', *Plant, Cell & Environment*, 32(10), pp. 1441–1455. doi: 10.1111/j.1365-3040.2009.02010.x.

Clark, N. A. *et al.* (2013) 'Fossil proxies of near-shore ceas urface temperatures and seasonality from the late Neogene Antarctic shelf', *Naturwissencohaften*, 100, pp. 699–722. doi: 10.1007/s00114-013-1075-9.

Cook, C. P. *et al.* (2013) 'Dynamic behaviour or the East Antarctic ice sheet during Pliocene warmth', *Nature Geoscience*, 6(9), pt. <sup>-</sup>6 –769. doi: 10.1038/ngeo1889.

Csank, A. Z. *et al.* (2011) 'Climate variability in the Early Pliocene Arctic: Annually resolved evidence from stable isotope values of sub-fossil wood, Ellesmere Island, Canada', *Palaeogeography Palaeccurnatology Palaeoecology*, 308(3–4), pp. 339–349.

Cullen, L. E. and Grierson, P. F. (2009) 'Multi-decadal scale variability in autumn-winter rainfall in south-western Australia since 1655 AD as reconstructed from tree rings of Callitris columellaris', *Climate Dynamics*, 33(2–3), pp. 433–444. doi: 10.1007/s00382-008-0457-8.

Danis, P.-A. *et al.* (2012) 'MAIDENiso: a multiproxy biophysical model of tree-ring width and oxygen and carbon isotopes', *Canadian Journal of Forest Research*, 42(9), pp. 1697–1713. doi: 10.1139/x2012-089.

Dansgaard, W. (1964) 'Stable isotopes in precipitation', *Tellus*, 16(4), pp. 436–468. doi: 10.3402/tellusa.v16i4.8993.

Daux, V. *et al.* (2018) 'Comparisons of the Performance of  $\delta$  13 C and  $\delta$  18 O of Fagus sylvatica , Pinus sylvestris , and Quercus petraea in the Record of Past Climate Variations', *Journal of Geophysical Research: Biogeosciences*, 123(4), pp. 1145–1160. doi: 10.1002/2017JG004203.

Dolan, A. M. *et al.* (2011) 'Sensitivity of Pliocene ice sheets to orbital forcing', *Palaeogeography, Palaeoclimatology, Palaeoecology*, 309(1), pp. 98–110. doi: 10.10130/j.palaeo.2011.03.030.

Du, J. *et al.* (2018) 'Global Satellite Retrievals of the Near-3u. '20 Atmospheric Vapor Pressure Deficit from AMSR-E and AMSR2', *Remote Sensing*, 10(8), p. 1175. doi: 10.3390/rs10081175.

Ehleringer, J. R. *et al.* (1986) 'Leaf carbon isotone and mineral composition in subtropical plants along an irradiance cline', *Oecologia*, 70(4, pr. 520–526. doi: 10.1007/BF00379898.

Farquhar, G. D., Barbour, M. M. and Honry B. K. (1998) 'Interpretation of oxygen isotope composition of leaf material.', *Stalic Iscopes: Integration of Biological, Ecological, and Geochemical Processes*, pp. 27-48.

Farquhar, G. D., Ehlering er, R. and Hubick, K. T. (1989) 'Carbon isotope discrimination and photosynthesis', *Annual F eview of Plant Physiology and Plant Molecular Biology*, 40, pp. 503–537.

Farquhar, G. D. and Gan, K. S. (2003) 'On the progressive enrichment of the oxygen isotopic composition along a leaf', *Plant Cell Environment*, 26(6), pp. 801–819.

Feakins, Sarah J., Warny, S. and Lee, J.-E. (2012) 'Hydrologic cycling over Antarctica during the middle Miocene warming - Supplementary Information', *Nature Geoscience*, 5(8), pp. 557–560. doi: 10.1038/ngeo1498.

Feakins, Sarah J, Warny, S. and Lee, J. (2012) 'Hydrologic cycling over Antarctica during the middle Miocene warming', *Nature Geoscience*. Nature Publishing Group, 5(8), pp. 557–560. doi: 10.1038/ngeo1498.

Fernández, M. E., Gyenge, J. and Schlichter, T. (2009) 'Water flux and canopy conductance of natural versus planted forests in Patagonia, South America', *Trees - Structure and Function*, 23(2), pp. 415–427. doi: 10.1007/s00468-008-0291-y.

Fielding, C. R. *et al.* (2012) 'Neogene stratigraphy of Taylor Vallcy, Transantarctic Mountains, Antarctica: Evidence for climate dynamism and a vegetated 'ang' Pliocene coastline of McMurdo Sound', *Global and Planetary Change*, 96–97 pp. 97–104. doi: 10.1016/j.gloplacha.2010.09.003.

Francis, J. E. and Hill, R. S. (1996) 'Fossil Plane from the Pliocene Sirius Group , Transantarctic Evidence for Mountains : Cline te from Growth Rings and Fossil Leaves', *PALAIOS*, 11(4), pp. 389–396.

Gagen, M. *et al.* (2007) 'Exorcising the 'segment length curse': summer temperature reconstruction since AD 1640 using non-detrended stable carbon isotope ratios from pine trees in northern Finland', *The Holc cene*, 17(4), pp. 435–446. doi: 10.1177/0959683607077012.

Gasson, E. *et al.* (2016) 'Dynamic Antarctic ice sheet during the early to mid-Miocene', *Proceedings of the National Academy of Sciences*, (34), p. 201516130. doi: 10.1073/pnas.1516130113.

Gessler, A. *et al.* (2007) 'Oxygen isotope enrichment of organic matter in Ricinus communis during the diel course and as affected by assimilate transport', *New Phytologist*, 174(3), pp. 600–613. doi: 10.1111/j.1469-8137.2007.02007.x.

Gessler, A. *et al.* (2009) 'Tracing carbon and oxygen isotope signals from newly assimilated sugars in the leaves to the tree-ring archive.', *Plant, cell & environment*, 32(7), pp. 780–95. doi: 10.1111/j.1365-3040.2009.01957.x.

Gessler, A. *et al.* (2014) 'Stable isotopes in tree rings : towards a mechanistic understanding of isotope fractionation and mixing processes from the leaves to the wood', *Tree Physiology*, 00, pp. 1–23. doi: 10.1093/treephys/tpu040.

Greenop, R. *et al.* (2014) 'Middle Miocene climate instability associated with high-amplitude CO 2 variability', *Paleoceanography*, 29(9), pp. 845–853. doi: 10.10.2/2014PA002653.

Griener, K. W. *et al.* (2015) 'Early to middle Miocene voget tion history of Antarctica supports eccentricity-paced warming intervals during the Aria ctic icehouse phase', *Global and Planetary Change*. Elsevier B.V., 127, pp. 67–78. doi: 10.1016/j.gloplacha.2015.01.006.

Grießinger, J. *et al.* (2018) 'Imprints of Uimate signals in a 204 year δ18O tree-ring record of nothofagus pumilio from Perito Morei o G acier, Southern Patagonia (50°S)', *Frontiers in Earth Science*, 6(April), pp. 1–17. doi: 10.3389/feart.2018.00027.

Grissino-Mayer, H. D. (2001) E aluating crossdating accuracy: a manual and tutorial for the computer program COFECHA'.

Guerrieri, R. *et al.* (2019) 'Disentangling the role of photosynthesis and stomatal conductance on rising forest water-use efficiency', *Proceedings of the National Academy of Sciences*, 116(34), pp. 16909–16914. doi: 10.1073/pnas.1905912116.

Hantemirov, R., Shiyatov, S. and Gorlanova, L. (2011) 'Dendroclimatic study of Siberian juniper', *Dendrochronologia*, 29(2), pp. 119–122. doi: 10.1016/j.dendro.2010.05.001.

Hare, V. J. et al. (2018) 'Atmospheric CO2 effect on stable carbon isotope composition of

terrestrial fossil archives', *Nature Communications*, 9(1), p. 252. doi: 10.1038/s41467-017-02691-x.

Harwood, D. M. (1986) *Diatom biostratigraphy and paleoecology with a Cenozoic history of Antarctic ice sheets*. Ohio State University.

Hill, R. S., Harwood, D. M. and Webb, P.-N. (1996) 'Nothofagus beardmorensis (Nothofagaceae), a new species based on leaves from the Pliocene Sirius Group, Transantarctic Mountains, Antarctica', *Review of Palaeobotany and Folynology*, 94, pp. 11–24.

Hill, R. S. and Jordan, G. J. (1996) 'Macrofossils as indicators of Plio-Pleistocene climates in Tasmaniaand Antarctica', *Papers and Proceedings of the Poyal Society of Tasmania*, 130(2), pp. 9–15.

Hill, S. A. *et al.* (1995) 'Rapid recycling of 'lios' phosphates in oak stem tissue', *Plant, Cell & Environment*, 18(8), pp. 931–936.

Holbourn, A. *et al.* (2015) 'Global rentuication of the carbon cycle at the onset of the Miocene Climatic Optimum', *Geology*, 43(2), pp. 123–126. doi: 10.1130/G36317.1.

Holmes, R. L. (1983) 'Co npu er-assisted quality control in tree-ring dating and measurement', *Tree-Ring Bulletin*, 43(1), pp. 69–78.

Hook, B. A. *et al.* (2014) 'Stable isotope paleoclimatology of the earliest Eocene using kimberlite-hosted mummified wood from the Canadian Subarctic', *Biogeosciences Discussions*, 11(11), pp. 16269–16308. doi: 10.5194/bgd-11-16269-2014.

Hook, B. A. *et al.* (2015) 'Extraction of α-cellulose from mummified wood for stable isotopic analysis', *Chemical Geology*, 405, pp. 19–27. doi: 10.1016/j.chemgeo.2015.04.003.

Hunsinger, G. B., Hagopian, W. M. and Jahren, A. H. (2010) 'Offline oxygen isotope analysis of organic compounds with high N:O', *Rapid Communications in Mass Spectrometry*, 24(21), pp. 3182–3186. doi: 10.1002/rcm.4752.

Jahren, A. H. *et al.* (2001) 'Terrestrial record of methane hydrate dissociation in the Early Cretaceous', *Geology*, 29(2), pp. 159–162. doi: 10.1130/0091-7613(2001)029<0159:TROMHD>2.0.CO.

Jahren, A. H. *et al.* (2009) 'The environmental water of the midd's Encene Arctic: Evidence from δD, δ18O and δ13C within specific compounds', *Palaeogeo( rap. y Palaeoclimatology Palaeoecology*. Elsevier B.V., 271(1–2), pp. 96–103. doi: 10.1016/j.palaeo.2008.09.016.

Jahren, A. H. and Sternberg, L. S. L. (2008) 'Annuai patterns within tree rings of the Arctic middle Eocene (ca. 45 Ma): Isotopic signatures of precipitation, relative humidity, and deciduousness', *Geology*, 36(2), pp. 99–10<sub>4</sub> doi: Doi 10.1130/G23876a.1.

Keeling, R. F. *et al.* (2017) 'Atmospheric evidence for a global secular increase in carbon isotopic discrimination of land photosynthesis', *Proceedings of the National Academy of Sciences*, 114(39), pp. 10361–1.366. doi: 10.1073/pnas.1619240114.

Köhler, I. H. *et al.* (2010, 'Inumsic water-use efficiency of temperate seminatural grassland has increased since 1857: an analysis of carbon isotope discrimination of herbage from the Park Grass Experiment', *Global Change Biology*, 16(5), pp. 1531–1541. doi: 10.1111/j.1365-2486.2009.02067.x.

Korner, C. (2003) 'Plant ecology at high elevations', in *Alpine plant life: functional plant ecology* of high mountain ecosystems, pp. 1–7.

Kress, A. et al. (2010) 'A 350 year drought reconstruction from Alpine tree ring stable isotopes',

Global Biogeochemical Cycles, 24(2), p. n/a-n/a. doi: 10.1029/2009GB003613.

Labuhn, I. *et al.* (2016) 'French summer droughts since 1326 CE: a reconstruction based on tree ring cellulose  $\delta$  18 O', *Climate of the Past*, 12(5), pp. 1101–1117. doi: 10.5194/cp-12-1101-2016.

Lavergne, A. *et al.* (2016) 'Are the oxygen isotopic compositions of *Fitzroya cupressoides* and *Nothofagus pumilio* cellulose promising proxies for climate reconstructions in northern Patagonia?', *Journal of Geophysical Research: Biogeosciences* p.  $\eta/\alpha$ -n/a. doi: 10.1002/2015JG003260.

Lavergne, A., Daux, V., *et al.* (2017) 'Improvement of ic btop e-based climate reconstructions in Patagonia through a better understanding of clima'... 'influences on isotopic fractionation in tree rings', *Earth and Planetary Science Letters.* 155, pp. 372–380. doi: 10.1016/j.epsl.2016.11.045.

Lavergne, A., Gennaretti, F., *et al.* (2017) 'Modelling tree ring cellulose d18O variations in two temperature-sensitive tree species from North and South America', *Climate of the Past*, 13(11), pp. 1515–1526. doi: 10.5194/cp 10.1515-2017.

Lavergne, A. *et al.* (2018) 'Past Summer Temperatures Inferred From Dendrochronological Records of <scp> *Fitzro, a cupressoides* </scp> on the Eastern Slope of the Northern Patagonian Andes', *Journal of Geophysical Research: Biogeosciences*, 123(1), pp. 32–45. doi: 10.1002/2017JG003989.

Lawver, L. A. and Gahagan, L. M. (2003) 'Evolution of Cenozoic seaways in the circum-Antarctic region', *Palaeogeography, Palaeoclimatology, Palaeoecology*, 198(1–2), pp. 11–37. doi: 10.1016/S0031-0182(03)00392-4.

Levy, R. H. et al. (2016) 'Antarctic ice sheet sensitivity to atmospheric CO2 variations in the

early to mid-Miocene', *Proceedings of the National Academy of Sciences*, 113(13), pp. 3453–3458. doi: 10.1073/pnas.1516030113.

Majoube, M. (1971) 'Oxygen-18 and deuterium fractionation between water and steam', *Journal de Chimie Physique et de Physico-Chimie Biologique*, 68(10), p. 1423.

Masson-Delmotte, V. *et al.* (2008) 'A Review of Antarctic Surface Snow Isotopic Composition: Observations, Atmospheric Circulation, and Isotopic Modeling\*', *Journal of Climate*, 21(13), pp. 3359–3387. doi: 10.1175/2007JCLI2139.1.

McCarroll, D. and Loader, N. J. (2004) 'Stable isotopes in the rings', Quaternary Science Reviews, 23, pp. 771–801.

McKay, R. M. *et al.* (2012) 'Antarctic and Southen Ocean influences on Late Pliocene global cooling.', *Proceedings of the National Ace Jerry of Sciences of the United States of America*, 109(17), pp. 6423–8. doi: 10.1073/pna. 1112248109.

McKelvey, B. C. *et al.* (1991) 'The Dominion Range Sirius Group: a record of the late Plioceneearly Pleistocene Beardmore Giocer, in *Geological Evolution of Antarctica*, pp. 675–682.

Mercer, J. H. (1986) 'Souther most Chile : A modern analog of the southern shores of the Ross Embayment during Plioce ie warm intervals', *Antarctic Journal of the United States*, 21(5), pp. 103–105.

Moore, D. M. (1983) Flora of Tierra del Fuego. Anthony Nelson, Oswesrty.

Nabeshima, E. *et al.* (2018) 'Seasonal changes of δD and δ18O in tree-ring cellulose of Quercus crispula suggest a change in post-photosynthetic processes during earlywood growth', *Tree Physiology*. Edited by M. Mencuccini, 38(12), pp. 1829–1840. doi: 10.1093/treephys/tpy068.

Naulier, M. *et al.* (2014) 'Carbon and oxygen isotopes of lakeshore black spruce trees in northeastern Canada as proxies for climatic reconstruction', *Chemical Geology*, 374–375, pp. 37–43. doi: 10.1016/j.chemgeo.2014.02.031.

O'Leary, M. H. (1988) 'Carbon isotopes in photosynthesis', *BioScience*, 38(5), pp. 328–336.

Offerman, C. *et al.* (2011) 'The long way down - are carbon and oxygen isotope signals in the tree ring uncoupled from canpoy physiological processes?', *Tree Physiology*, 31(10), pp. 1088–1102.

Ogée, J. *et al.* (2003) 'MuSICA, a CO2, water and energy Guided yer, multileaf pine forest model: evaluation from hourly to yearly time scales and sensitivity analysis', *Global Change Biology*, 9(5), pp. 697–717. doi: 10.1046/j.1365-2486.2003 CC528.x.

Ogée, J. *et al.* (2009) 'A single-substrate r odr I to interpret intra-annual stable isotope signals in tree-ring cellulose', *Plant, Cell & Environment*, 32(8), pp. 1071–1090. doi: 10.1111/j.1365-3040.2009.01989.x.

Ohneiser, C. *et al.* (2020) 'Warn, fiords and vegetated landscapes in early Pliocene East Antarctica', *Earth and Planotacy Science Letters*. Elsevier B.V., 534, p. 116045. doi: 10.1016/j.epsl.2019.116045.

Pagani, M. *et al.* (2010) 'High Earth-system climate sensitivity determined from Pliocene carbon dioxide concentrations', *Nature Geoscience*. Nature Publishing Group, 3(1), pp. 27–30. doi: 10.1038/ngeo724.

Patterson, M. O. *et al.* (2014) 'Orbital forcing of the East Antarctic ice sheet during the Pliocene and Early Pleistocene', *Nature Geosci*, 7(11), pp. 841–847. doi: 10.1038/ngeo2273.

Penchenat, T. et al. (2020) 'Isotopic Equilibrium Between Precipitation and Water Vapor in

Northern Patagonia and Its Consequences on  $\delta$  18 O cellulose Estimate', *Journal of Geophysical Research: Biogeosciences*, 125(3). doi: 10.1029/2019JG005418.

Pollard, D. and Deconto, R. M. (2016) 'Contribution of Antarctica to past and future sea-level rise', *Nature*. Nature Publishing Group, 531(7596), pp. 591–597. doi: 10.1038/nature17145.

Pollard, D., Deconto, R. M. and Alley, R. B. (2015) 'Potential Antarctic Ice Sheet retreat driven by hydrofracturing and ice cliff failure', *Earth and Planetary Science Letters*. Elsevier B.V., 412, pp. 112–121. doi: 10.1016/j.epsl.2014.12.035.

Pound, M. J. *et al.* (2012) 'Global vegetation dynamics and latticulate under the model of the second dynamics and latticular during the Mid to Late Miocene (15.97–5.33Ma)', *Earth Science Reviews*, 112(1–2), pp. 1–22. doi: 10.1016/j.earscirev.2012.02.005.

Priault, P., Wegener, F. and Werner, C. (2 J09 'Pronounced differences in diurnal variation of carbon isotope composition of leaf res<sub>L</sub>'red CO 2 among functional groups', *New Phytologist*, 181(2), pp. 400–412. doi: 10.1111/j.11f.9.0137.2008.02665.x.

Rees-Owen, R. L. *et al.* (2018) The last forests on Antarctica: Reconstructing flora and temperature from the Neogene Sirius Group, Transantarctic Mountains', *Organic Geochemistry*, 118, pp. 4–14. doi: 10.1016/j.orggeochem.2018.01.001.

Retallack, G. J., Krull, E. S. and Bockheim, J. G. (2001) 'New grounds for reassessing palaeoclimate of the Sirius Group, Antarctica', *Journal of the Geological Society, London*, 158, pp. 925–935.

Roden, J. S. and Ehleringer, J. R. (1999) 'Observations of hydrogen and oxygen isotopes in leaf water confirm the Craig-Gordon model under wide-ranging environmental conditions', *Plant Physiology*, 120(4), pp. 1165–1174.

Roden, J. S. and Ehleringer, J. R. (2000) 'Hydrogen and oxygen isotope ratios of tree ring cellulose for field-grown riparian trees', *Oecologia*, 123(4), pp. 481–489. doi: 10.1007/s004420000349.

Roden, J. S., Lin, G. and Ehleringer, J. R. (2000) 'A mechanistic model for interpretation of hydrogen and oxygen isotope ratios in tree-ring cellulose', *Geochimica et Cosmochimica Acta*, 64(1), pp. 21–35. doi: 10.1016/S0016-7037(99)00195-7.

Scheidegger, Y. *et al.* (2000) 'Linking stable oxygen and carbon 'schopes with stomatal conductance and photosynthetic capacity: a conceptual model', *Secologia*, 125(3), pp. 350–357. doi: 10.1007/s004420000466.

Schubert, B. A. *et al.* (2012) 'A summertime rainy senson in the Arctic forests of the Eocene', *Geology*, 40(6), pp. 523–526. doi: 10.1130/C32c56.1.

Schubert, B. A. and Jahren, A. H. (2011) 'Quantifying seasonal precipitation using highresolution carbon isotope analyses ir. eve green wood', *Geochimica Et Cosmochimica Acta*, 75(22), pp. 7291–7303. doi: DO' 10 1016/j.gca.2011.08.002.

schulze, E.-D. *et al.* (1996) 'Kooling depth, water availability, and vegetation cover along an aridity gradient in Patagonia, *Oecologia*, 108(3), pp. 503–511. doi: 10.1007/BF00333727.

Sime, L. C. *et al.* (2009) 'Evidence for warmer interglacials in East Antarctic ice cores.', *Nature*. Nature Publishing Group, 462(7271), pp. 342–345. doi: 10.1038/nature08564.

Staccioli, G., Santoni, I. and Pizzo, B. (2014) 'Decay of fossil wood from kimberlite pipes of Lac de Gras in the Canadian sub-Arctic area', *Annales de Paléontologie*, 100(1), pp. 87–94. doi: 10.1016/j.annpal.2013.11.004.

Sternberg, L. and Ellsworth, P. F. V. (2011) 'Divergent Biochemical Fractionation, Not

Convergent Temperature, Explains Cellulose Oxygen Isotope Enrichment across Latitudes',

PLoS ONE. Edited by H. Y. H. Chen, 6(11), p. e28040. doi: 10.1371/journal.pone.0028040.

Sternberg, L. S. L. *et al.* (2006) 'Variation in oxygen isotope fractionation during cellulose synthesis: intramolecular and biosynthetic effects', *Plant, Cell & Environment*, 29(10), pp. 1881–1889.

Sternberg, L. S. L. and DeNiro, M. J. (1983) 'Isotopic Composition of Cellulose from C3, C4, and CAM Plants Growing Near One Another', *Science*, 220(4600), pp. 347–949. doi: 10.1126/science.220.4600.947.

Stokes, M. A. and Smiley, T. L. (1968) *An introduction* o tree-ring dating. The University of Chicago Press, Chicago and London.

Stroeven, A. P., Prentice, M. L. and Klemr n, J. (1996) 'On marine microfossil transport and pathways in Antarctica during the late reogene: Evidence from the Sirius Group at Mount Fleming', *Geology*, 24(8), pp. 727–730 a *i*: 10.1130/0091-

7613(1996)024<0727:OMMTAP>2 3.CO;2.

Switsur, V. R. *et al.* (1995) 'Such' e isotope studies in tree rings from oak—techniques and some preliminary results', *Paicokunaforschung*, 15, pp. 129–140.

Tipple, B. J., Meyers, S. R. and Pagani, M. (2010) 'Carbon isotope ratio of Cenozoic CO2 : A comparative evaluation of available geochemical proxies', *Paleoceanography*, 25(3), p. n/a-n/a. doi: 10.1029/2009PA001851.

Treydte, K. *et al.* (2014) 'Seasonal transfer of oxygen isotopes from precipitation and soil to the tree ring: source water versus needle water enrichment.', *The New phytologist*, 202(3), pp. 772–83. doi: 10.1111/nph.12741.

Treydte, K. S. *et al.* (2007) 'Signal strength and climate calibration of a European tree-ring isotope network', *Geophysical Research Letters*, 34(24), p. L24302. doi: 10.1029/2007GL031106.

Warny, S. *et al.* (2009) 'Palynomorphs from a sediment core reveal a sudden remarkably warm Antarctica during the middle Miocene', *Geology*, 37(10), pp. 955–958. doi: 10.1130/G30139A.1.

Webb, P.-N. and Harwood, D. M. (1993) 'Pliocene Fossil Nothofagus (Southern Beech) from Antarctica: Phytogeography, Dispersal Strategies, and Survival in 'ign Latitude Glacial-Deglacial Environments', in *Forest Development in Cold Clir (ates*, pp. 135–165.

Webb, P. N. *et al.* (1984) 'Geology Cenozoic marine schimentation and ice-volume variation on the East Antarctic craton Cenozoic marine sedimentation and ice-volume variation on the East Antarctic craton', *Geology*, 12(5), pp. 287–201. Coi: 10.1130/0091-7613(1984)12<287.

Webb, P. N. and Harwood, D. M. (1987) 'Terrestrial flora of the Sirius Formation: its significance for Late Cenozoic glacial history', *Anarct Journal of the United States*, 22(4), pp. 7–11.

Werner, C. and Gessler, A. (2011) 'Diel variations in the carbon isotope composition of respired CO 2 and associated carbon sources: a review of dynamics and mechanisms', *Biogeosciences*, 8(9), pp. 2437–2459. doi:10.5194/bg-8-2437-2011.

Werner, R. A. *et al.* (2011) 'Metabolic fluxes, carbon isotope fractionation and respiration lessons to be learned from plant biochemistry', *New Phytologist*, 191(1), pp. 10–15. doi: 10.1111/j.1469-8137.2011.03741.x.

West, A. G., Patrickson, S. J. and Ehleringer, J. R. (2006) 'Water extraction times for plant and soil materials used in stable isotope analysis', *Rapid Communications in Mass Spectrometry*, 20(8), pp. 1317–1321. doi: 10.1002/rcm.2456.

Whitehead, J. M., Wotherspoon, S. and Bohaty, S. M. (2005) 'Minimal Antarctic sea ice during the Pliocene', *Geology*, 33(2), pp. 137–140. doi: 10.1130/G21013.1.

Wieloch, T. *et al.* (2011) 'A novel device for batch-wise isolation of α-cellulose from smallamount wholewood samples', *Dendrochronologia*, 29(2), pp. 115–117. doi:

10.1016/j.dendro.2010.08.008.

Wigley, T. M. L., Briffa, K. R. and Jones, P. D. (1984) 'On the Average Value of Correlated Time Series, with Applications in Dendroclimatology and Hydrometeorationary', *Journal of Climate and Applied Meteorology*, 23(2), pp. 201–213. doi: 10.1175/1520. 0450(1984)023<0201:OTAVOC>2.0.CO;2.

Wolfe, A. P. *et al.* (2012) 'Pristine early eocene wood' buried deeply in kimberlite from northern Canada.', *PloS one*, 7(9), p. e45537. doi: 10.13,1/journal.pone.0045537.

Woodcock, H. and Bradley, R. S. (1995) 'Salix arctica (pall.): its potential for dendroclimatological studies in the H.g<sup>t</sup>, A.ctic', *Dendrochronologia*, 12, pp. 11–22.

Xu, C. *et al.* (2016) 'Potential utility or tree ring  $\delta$  18 O series for reconstructing precipitation records from the lower reaches of the Yangtze River, southeast China', *Journal of Geophysical Research: Atmospheres*, 121(8), pp. 3954–3968. doi: 10.1002/2015JD023610.

Xu, C., Sano, M. and Nakatsuka, T. (2013) 'A 400-year record of hydroclimate variability and local ENSO history in northern Southeast Asia inferred from tree-ring δ18O', *Palaeogeography, Palaeoclimatology, Palaeoecology*, 386, pp. 588–598. doi: 10.1016/j.palaeo.2013.06.025.

Yakir, D. and Sternberg, L. S. L. (2000) 'The use of stable isotopes to study ecosystem gas exchange', (January), pp. 297–311.

Yang, H. et al. (2009) 'Carbon and hydrogen isotope fractionation under continuous light:

implications for paleoenvironmental interpretations of the High Arctic during Paleogene warming', *Oecologia*, 160(3), pp. 461–470. doi: 10.1007/s00442-009-1321-1.

Zhu, M. F. *et al.* (2012) 'Indo-Pacific Warm Pool convection and ENSO since 1867 derived from Cambodian pine tree cellulose oxygen isotopes', *Journal of Geophysical Research-Atmospheres*, 117. doi: Artn D11307 Doi 10.1029/2011jd017198.

#### **Figure Captions**

Figure 1: (**A**) Location of sampling sites on Isla Navarino in Tierra del Fuego, Chile. Yellow triangle = marks the location of the GNIP station at Ushuaia; open circles = mark the tree ring sampling sites. (**B**) Fossil wood location at Oliver Bluffs (black filled circle), Transantarctic Mountains, Antarctica. White represents ice; grey shapes are Transantarctic Mountain outcrops. (**C**) Photograph of exceptionally preserved fossil Nothofagus from wiver Bluffs. (**D**) Scanning Electron Microscope image of fossil *Nothofagus*, demonstrating excellent preservation of wood fibres. (**E**) Prostrate *Nothofagus antarctica* from Isla Navarino.

Figure 2: (**A**) Standard deviation of  $\delta^{13}C_{cell}$  ( $c_{r}er_{r}circles$ ) and  $\delta^{18}O_{cell}$  (closed circles) with altitude for Nothofagus from Isla Navarino, demonstrating a decrease in variability for  $\delta^{18}O_{cell}$  for prostrate trees. (**B**) Mean  $\delta^{18}O_{cell}$  date is a modern Nothofagus separated into arboreal and prostrate form, and fossil Nothofagus. (**C**) As panel (**B**) but for  $\delta^{13}C_{cell}$ .

Figure 3: The relationship between modelled source water  $\delta^{18}O$  and measured  $\delta^{18}O_{\text{source}}$  water for each site (from soils nom each of the five sites (circles), roots from three sites (squares) and Global Network of Isotopes in Precipitation  $\delta^{18}O_{\text{precip}}$  (summer precipitation; diamond). Modelled source water  $\delta^{18}O$  was calculated from measured  $\delta^{18}O_{\text{cell}}$  (modern *Nothofagus*) using the same method as Anderson et al. (2002). Markers give the mean  $\delta^{18}O$ , y-error bars show the full measured data range, x-errors show the range of modelled  $\delta^{18}O_{\text{source}}$  if  $\varepsilon$  were varied within the range given by Sternberg and DeNiro, (1983), and a 1:1 ratio is given by the dotted line for comparison. Modelled data is calculated using RH = 0.7, *f* = 0.2.

Figure 4: Cellulose  $\delta^{18}$ O from the Sirius Group fossil *Nothofagus*, with modelled  $\delta^{18}$ O of palaeo precipitation and modern Antarctic snow. Modern measurements from Masson-Delmotte et al. (2008); data restricted to >75°S and below 700 masl. The median is given by the line, the first and third quartiles by the box, and the whiskers denote the full range of data.

Rees-Owen et al, A calibration of cellulose isotopes in modern prostrate Nothofagus and its application to fossil material from Antarctica

Author contribution statement (using CRediT defined terms):

Rhian Rees-Owen: Conceptualization, Methodology, Investigation, Formal analysis,

Writing - Original draft preparation, Visualisation

Robert Newton: Conceptualization, Methodology, Writing - Review & editing

Ruza F. Ivanovic: Conceptualization, Writing – Review & cuiting

Jane E. Francis: Conceptualization, Writing - Review & editing

James B. Riding: Writing - Review & er'in g

Alina D. Marca: Resources, Writing - Review & editing

### **Declaration of interests**

For 'A calibration of cellulose isotopes in modern prostrate Nothofagus and its application to fossil material from Antarctica' by Rhian L. Rees-Owen, Robert J. Newton, Ruza F. Ivanovic, Jane E. Francis, James B. Riding, Alina D. Marca

The authors declare that they have no known competing financial interests or personal relationships that could have appeared to influence the work reported in this paper.

□The authors declare the following financial interests/personal relationships which may be considered as potential competing interests:



Site	Latitude	Longitude	Elevation / m	No. trees	$\delta^{18}O_{soil}$ / ‰	No. soil water replicates
1	54° 56' 37" S	67° 39' 25" W	29	5	-11.5±0.25	3
2	54° 57' 04" S	67° 38' 58" W	97	4	-13.1±0.73	4
3	54° 58' 33" S	67° 40' 22" W	247	5	-10.5±1.17	3
4	54° 59' 19" S	67° 41' 02" W	395	.70	-12.0±1.29	2
5	54° 59' 35" S	67° 41' 04" W	527	011	-12.0±0.58	4

Table 1: Summary of sample sites on Isla Navarino with mean site  $\delta^{18}O_{\text{soil}}$ 

Sontra

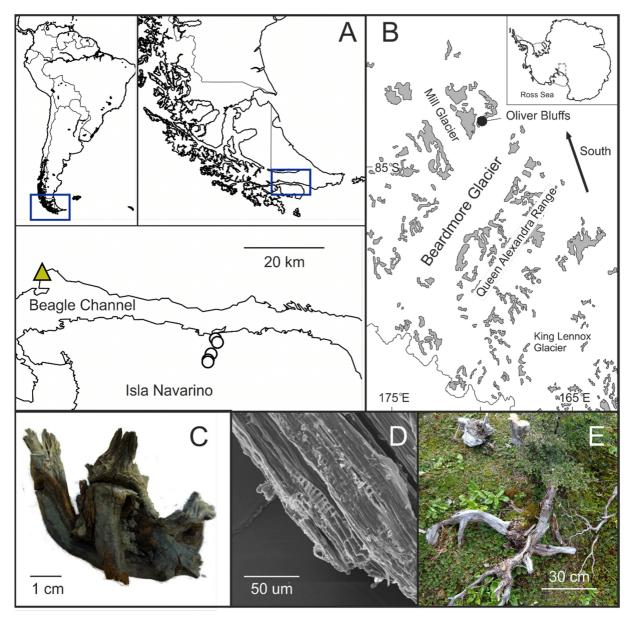
Graphical abstract

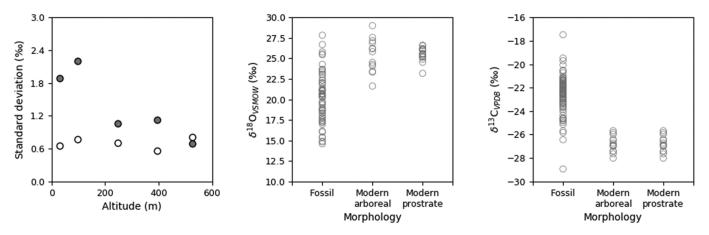
Rees-Owen et al, A calibration of cellulose isotopes in modern prostrate Nothofagus and its application to fossil material from Antarctica

Highlights

- Prostrate trees record average climate over decadal time periods in tree ring cellulose-  $\delta^{18} {\rm O}$
- Late Neogene Antarctic wood indicates a ~12‰ enrichment in  $H_2O\text{-}\delta^{18}O$  relative to today
- Evidence for marked changes in Antarctic hydrological c cle

Solution





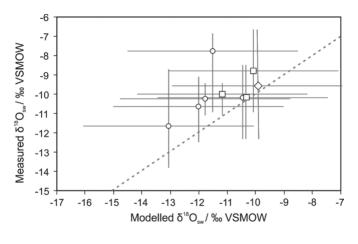


Figure 3

