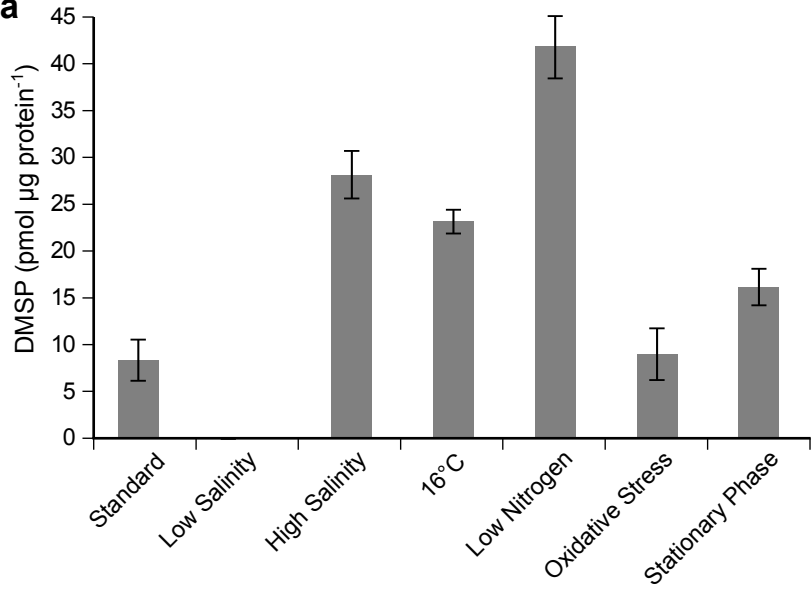
a
DMSP (pmol µg protein^{-1})
45
40
35
30
25
20
15
10
5
0
Standard
Low Salinity
High Salinity
16°C
Low Nitrogen
Oxidative Stress
Stationary Phase

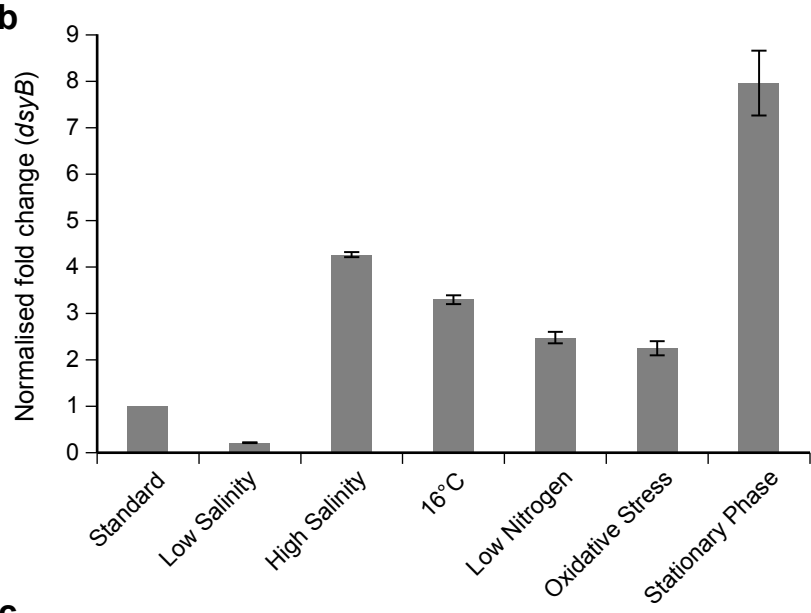
b
Normalised fold change (*dsyB*)
9
8
7
6
5
4
3
2
1
0
Standard
Low Salinity
High Salinity
16°C
Low Nitrogen
Oxidative Stress
Stationary Phase

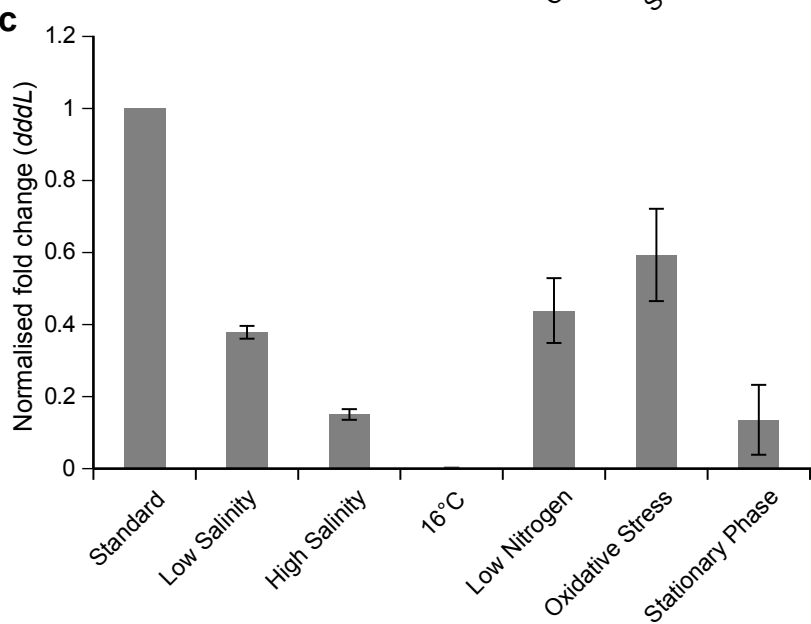
c
Normalised fold change (*dddL*)
1.2
1
0.8
0.6
0.4
0.2
0
Standard
Low Salinity
High Salinity
16°C
Low Nitrogen
Oxidative Stress
Stationary Phase