Sustainable agriculture - the potential to increase yields of wheat and rapeseed in Poland

Jolanta B Królczyk¹, Agnieszka E Latawiec^{1, 2, 3*}, Maciej Kuboń⁴

- ¹ Department of Biosystems Engineering, Faculty of Production Engineering and Logistics,
 Opole University of Technology, ul. Mikołajczyka 5, 45-271 Opole, Poland
 - ² International Institute for Sustainability, Estrada Dona Castorina 124, 22460-320 Rio de Janeiro, Brazil
 - ³ University of East Anglia, School of Environmental Sciences, NR4 7TJ, Norwich, Norfolk, UK
- ⁴ Department of Agricultural Engineering and Informatics, Faculty of Production Engineering and Energetics, University of Agriculture in Krakow,

ul. Balicka 116B 30-149, Kraków, Poland

Keywords: sustainable agriculture, wheat, rapeseed, increasing productivity, yield gap

Abstract Poland represents a country with an overall relative low agricultural productivity but a high potential, particularly for certain crops. The aim of the study was to (i) show the potential to increase crop yields to sustainable levels of wheat and rapeseed in Poland based on the simulations in Global Agro-Ecological Zones (GAEZ v3.0) model, (ii) show the yield gap for wheat and rapeseed for Poland, (iii) compare yield gaps in Poland with yield gaps of neighbouring counties: Germany, Czech Republic and Slovakia, and finally (iv) discuss the potential of agricultural productivity increase along with challenges and pragmatic requirements associated with increasing agricultural productivity in Poland. To our knowledge, this is the first study that discusses spatially sustainable intensification of agriculture in Poland and critically assesses opportunities pertinent to such intensification. The results show that Polish agriculture can play an important role in contributing to sustainable agricultural productivity increase in a resource-constrained world. The results presented here also demonstrate that yields can even be doubled, yet significant investment and relevant *know-how* for agriculture must be provided.

1

^{*} Corresponding author, email: a.latawiec@iis-rio.org

Introduction

Concomitant with worldwide trends to sustainably increase agricultural productivity, developing sustainable agriculture within the European Union (EU) has been highlighted as one of the priorities of the Common Agricultural Policy [1]. Indeed, the need to protect the environment while simultaneously increasing agricultural production can be found in political and research agendas worldwide [2, 3, 4]. Sustainable agriculture is one of European Commission's key objectives aiming at supplying sufficient food, feed, biomass and raw materials, while safeguarding natural resources and mitigating climate change. According to the Report setting priorities for research and development in the EU [1], sustainable agriculture should be developed based on research and innovation, with the bioeconomy strategy action plan (promoting sustainable production of renewable biological resources and their conversion into food, bio-based products, biofuels and bioenergy) and the research should be focused on how to increase productivity in a sustainable way and to eliminate food waste [1]. Those principles are also included in 'Horizon 2020 - the Framework Programme for Research and Innovation', introduced in the beginning of 2014 [2]. One of the objectives of the Horizon 2020 program is to provide the basis to secure sufficient supplies of safe and high quality food and other bio-based products by developing productive and resource efficient primary production systems, fostering related ecosystems services, alongside with competitive and low carbon supply chains [2].

Notwithstanding differences in interpretation, 'sustainable' approach plays also an increasingly important role in research, not only agricultural and environmental [5], but also within 'sustainable production' or 'sustainable manufacture' [6-10]. Sustainable agriculture can be described as the management and utilization of the agricultural ecosystems in a way that maintains its biological diversity, productivity, regeneration capacity, vitality and ability to function, to fulfil ecological, economic and social functions at the local, national and global levels, and that does not harm other ecosystems [11], or in other words, 'achieve more and better from less' [12].

The role of innovation and sustainably increasing agricultural productivity is now more important than ever because of steadily growing world population and increasing consumption fuelled by increasing per capita income [13]. Humanity is faced with a problem 'how to feed 9 billion people in the near future?' [13]. FAO estimates that food production increase by 70% (including 1000 million tons of grain and 200 million tons of meat), will be required to

adequately feed a population of approximately 9 billion compared to the current 7 billion [14]. In that respect, sustainable intensive agriculture has been highlighted as a key solution to reconcile growing demand on one side and the need to protect natural resources that the agricultural systems ultimately depend on, on the other. Sustainable intensification has been defined as a form of production wherein 'yields are increased without adverse environmental impact and without the cultivation of more land' [15]. In this context, sustainable intensification 'denotes an aspiration of what needs to be achieved, rather than a description of existing production systems, whether this be conventional high-input farming, or smallholder agriculture, or approaches based on organic methods' [16]. The expansion of agriculture into new land is not a sustainable solution not only because the remaining unconverted natural land provides a variety of ecosystem services [17] but also because given land scarcity [18] there is also competition with other land uses, such as for fuel [19]. In addition, under the new European Commission regulations, 7% of farm area will have to be transformed under the protection of biodiversity, which further diminishes the available area for future crops. In 2011 the European Commission introduced systems to ensure greater environmental protection and management, known as 'greening measures' [20].

Agriculture and its expansion is the one of the major causes of global environmental change [17], driving land clearing and habitat fragmentation [22 – 23], harming ecosystems, polluting marine and freshwater through pesticides and fertilizers excess [17]. About one-quarter of global greenhouse gas emission result from crop production, fertilization and land clearing [18]. Others also showed [24] that the loss of tropical forests ensued agricultural expansion. Although research shows that environmental impacts of global agriculture development until 2050 would have lower impacts than past business-as-usual [25 – 27], if significant investment in appropriate spatial planning and other measures (such as incentives, legislation, extension) are not in place, agriculture can have a range of adverse impacts over the next coming decades [26].

Consequently, because increasing yields per hectare is indicated as a sustainable solution to meet growing demands and sparing land for nature, and other land uses, here we explore this concept for Poland. Increasing agricultural productivity should be focused in the areas of high bio-physical potential (yet low current productivity) and best edaphoclimatic conditions, if benefits of improving agricultural productivity are to be maximized, and in order to diminish the use of agro-chemicals. We use a model of Global Agro-ecological Zones (GAEZ) developed by the International Institute for Applied Systems Analysis (IIASA) and Food and Agriculture

Organization of the United Nations (FAO), which allows to spatially present agricultural production, weather conditions, potential yield and yield predictions for 2050 in a global scale [28]. This model also allows identifying areas with the largest yield gaps, and thus facilitates the prioritization of areas where sustainable increase of agricultural productivity could be pursued.

The aim of the study was to (i) show the potential to increase crop yields to sustainable levels of wheat and rapeseed in Poland based on the simulation in program Global Agro-Ecological Zones (GAEZ v3.0), (ii) show the yield gap for wheat and rapeseed for Poland, (iii) compare yield gaps in Poland with yield gaps of neighbouring counties: Germany, Czech Republic and Slovakia, and finally (iv) discuss the potential of agricultural productivity increase along with challenges and pragmatic requirements associated with increasing agricultural productivity in Poland. To our knowledge this is the first study that comprehensively discusses different data bases on agricultural outputs, analyses it roots and consequences, and proposes sustainable increase of agricultural productivity as a pragmatic way forward for the country to develop a greener and a more efficient agricultural sector. Furthermore, this research shows how Polish agriculture can play an important role in fulfilling sustainable food production in a resource-constrained world. Given the EU's key objective: 'sustainable agriculture', the results presented here may be a valuable contribution to the current scientific and political discussions related to sustainable resources management and food security.

Materials and methods

In this paper an analysis for two crops is presented: wheat and rapeseed. These crops belong to the group of the most important plants cultivated mainly for food and feed [29 - 33]. Moreover the production of the rapeseed is increasing because of growing demand for biodiesel [19, 30, 34].

We performed a series of computer simulations based on Global Agro-Ecological Zones (GAEZ v3.0) model. Food and Agriculture Organization of the United Nations (FAO) and the International Institute for Applied Systems Analysis (IIASA) have been continuously developing the Agro-Ecological Zones (AEZ) methodology over the past 30 years for assessing agricultural resources. The GAEZ database provides the agronomic backbone for various applications and includes data on land resources, agro-climatic resources or suitability and potential yields, to mention just a few. GAEZ simulations for potential production and yield gap enable rational

land-use planning based on an inventory of land resources (e.g. all relevant components of climate, soils and landform, which are basic for the supply of water, energy, nutrients and physical support to plants) and evaluation of their biophysical limitations and potentials for crop production [28].

The methodology for data modelling in this study is as follows:

- 1. First, the spatial distribution for actual yield of wheat and rapeseed is presented.
- 2. Then data on yields over the last 30 years is shown graphically to observe the trends in production.
- 3. The next steps provide an estimate of potential production capacity taking into account agroecological suitability and productivity model for current cultivated land for wheat and rapeseed.
 Results are presented both in in maps and as statistical values (minimum, maximum, range and
 mean). Among three basic available levels of inputs generated by GAEZ, here two of them are
 presented: high and intermediate as the most preferable, taking into account growing demand for
 food. In order to be consistent with current agricultural practices and for clarity of discussion,
 intermediate-inputs level will hereafter be referred as 'improved management', while the highinput level will hereafter be named as 'advanced management'. In intermediate-input level
 assumes improved varieties used in agriculture, some level of mechanization with hand tools
 and/or animal traction, selected fertilizer and chemical pest, disease and weed control. This
 system is partly market oriented [28]. High-level agriculture is mainly market oriented and the
 production is based on improved high-yield varieties. It is fully mechanized with low labour
 intensity and optimum applications of nutrients, while chemical pest, disease and weed control
 are also used [28]. These variables of the model were chosen because they are best aligned with
 the assumptions and goals of sustainably increasing agricultural productivity.
- 4. The last step of the simulation was the assessment of a crop-yield ratio (actual over potential) and the production gap for selected crops. Yield gaps and production gaps have also been estimated in GAEZ v3.0 by comparing potential attainable yields and estimated production (from downscaling year 2000 statistics of main food products, derived mainly from FAOSTAT [35] and the FAO study 'Agriculture. Towards 2010/30' [36]). The yield gap represents the difference between the potential yield and actual yield achieved in percentage or alternatively the difference between potential yield and actual yield in t/ha [28]. Yield gaps provide important information

which can be used, for example, for identifying causes and addressing rural poverty and local food security.

We also reviewed the most up to date literature on causes of spatial patterns of agricultural productivity in Poland and we discuss opportunities and constraints to diminishing existing productivity gap. The results presented here are therefore also discussed in the light of existing body of knowledge and validated within a number of consultations with agricultural experts in Poland.

Results and discussion

Current and past production

Spatial distribution of yield for wheat and rapeseed obtained from the model is presented in Fig. 1 and Fig. 2, respectively. All figures are shown for 5 arc-minute resolutions. For wheat, yield values can be observed as follow: mean of 3 t/ha with a range 0 - 8.3 t/ha, and for rapeseed: mean of 2 t/ha, range 0 - 4.9 t/ha. The actual production was assessed using data from GAEZ.

Fig. 1

Fig. 2

According to Polish Central Statistical Office, the yield for wheat is estimated at the level of 4.14 t/ha and for rapeseed 2.59 t/ha [29]. Current yields of wheat and rape (including turnip rape) based on data from Polish Central Statistical Office are presented in Fig. 3 [29]. The average value for the last 30 years is 3.6 t/ha for wheat and 2.28 t/ha for rape and turnip rape [29, 37]. It can be observed that actual production obtained from the GAEZ model (Fig. 1 and Fig. 2) differ from values presented obtained from the Polish Central Statistical Office for the year 2012 (Fig. 3). Although there are differences in average current yields for wheat and rapeseed between the national and GAEZ estimates, the yield gap is still high, hence a potential possibilities of increasing yield are high. Differences between both estimates therefore do not undermine the results of this study, rather opposite, they both reinforce high yield gap for selected crops in Poland (see also analysis below). For consistency, our further assessment for agro-ecological suitability, productivity and yield gap presented in Fig. 5 – 9 was calculated using production values based on GAEZ database.

Fig. 3

Fig. 4

The highest wheat yield was observed in opolskie and pomorskie province (5.97 t/ha and 4.82 t/ha respectively; Fig. 3) [29]. Yields above 4.2 t/ha were also registered in provinces: zachodniopomorskie (4.57 t/ha), dolnoslaskie (4.48 t/ha) and warminsko-mazurskie (4.4 t/ha), lubuskie (4.32 t/ha) [29]. Values for the share in production are similar. All above-mentioned provinces are at the same time the largest producers of wheat in Poland (opolskie: 8658082 dt, pomorskie 6573055: dt, zachodniopomorskie: 7199648 dt, dolnoslaskie: 10699128 dt, warminsko – mazurskie: 6617804 dt, lubelskie: 10018211 dt).

The highest yield values for rapeseed and turnip rape (Fig. 3) were observed for the following provinces: malopolskie (3.08 t/ha), opolskie (3.05 t/ha), pomorskie (2.92 t/ha), zachodniopomorskie (2.89 t/ha) and lubuskie (2.87 t/ha), while the highest production for these crops was observed in provinces: zachodniopomorskie (3084587 dt), dolnoslaskie (2535984 dt), wielkopolskie (2038399 dt), warminsko-mazurskie (1823304 dt) and opolskie (1657186 dt). Spatial differences in the extents of production of both wheat and rapeseed in Poland are primarily due to the type of soil but also the climate and the level of fertilization and mechanization of agriculture. For instance in opolskie, pomorskie and zachodniopomorskie provinces, where the agrarian structure (size of the farm) is much better than in other regions (bigger farms), yields are much higher than in the southern part of Poland. Fragmentation of the farms in the south of Poland and steep areas are not conducive to the introduction of mechanization at a very high level, which is crucial for high-productivity agriculture.

Notwithstanding periods with lower yields (e.g. 1993 – 1994, 1996 – 1997 and 2003), over the last 30 years the yields have been steadily growing both for wheat and for rapeseed, owing to technological progress and improving technical performance (see the regression line; Fig. 4).

Growing production of major oils and fats industry products is predicted for Poland and indeed a slow upwards trend of rapeseed yield will likely continue in the future [30]. In Poland, production of rapeseed crops stabilised in 2011 and 2012, but it is expected to grow in 2013 by ca. 16% (to 2.2 million tons) due to large increase in acreage (by 14%). In a season 2013/14 a further increase of rapeseed crops is expected at the level of 3 - 6% [30].

Worldwide wheat production is growing as well and in 2010/11 it amounted to 652.3 million tons [31]. In 2013, global wheat harvest may reach 683 million tons, which is about 4% more than in the previous year. The increase is a result of higher yields and a slightly larger area of crops, which may reach 222.3 million hectares, which is the highest value of four years [38]. Production raised 2.8 million tons for the European Union with the biggest increases for Spain, France, and Germany, and smaller increases for Romania, Bulgaria, and Hungary [39].

Agro-ecological suitability and productivity

A potential production capacity taking into account agro-ecological suitability and productivity for current cultivated land for wheat and rapeseed is showed in Fig. 5 - 8.

Fig. 5

Fig. 6

Fig. 7

Fig. 8

Table 1 presents selected statistical values for a potential production for wheat and rapeseed in improved management model and advanced management model.

Table 1

For the model of intermediate input level the potential production for wheat is between 0.2 t/ha and 6.5 t/ha with a mean of 4 t/ha. For the model of high input level the potential production for wheat is between 0.4 t/ha and 10.4 t/ha with a mean of 8 t/ha. While for rapeseed potential production ranges from 0.3 t/ha to 2.6 t/ha with a mean of 2 t/ha (for intermediate input level), and for high input level it ranges from 0.1 t/ha to 4.4 t/ha with a mean of 4 t/ha. Both for wheat and rapeseed, for advanced management, yield doubling could be achieved as compared with improved management model. In other words, up to 8 t/ha for wheat and 4 t/ha for rapeseed could be harvested in the future (harvest values in 2012 were at levels of 4.14 t/ha for wheat and 2.59 t/ha for rapeseed).

The feasibility of increasing yields and sustainably increasing agricultural productivity in Poland is determined primarily by natural conditions (agro-ecological suitability) but also by financial inputs and organizational specificity of Polish agriculture. Sustainable increase of

agricultural productivity depends also largely on the technical and technological progress, and the rational and ecologically adequate, intensification of production. An important aspect is also to limit degradation of the productive potential of soils. Furthermore, expansion and modernization of technical infrastructure in rural areas and the farms are also paramount. Indeed, without adequate technical infrastructure modern, higher yields agriculture is unlikely to develop. Current unfavourable economic situation of agriculture indicates the need to financially support (from the state as well as from the EU) any action that underpins development of sustainable agriculture and promotes changes in the agrarian structure. Action is also needed to improve the income situation of agriculture, as this is the main reason for limiting the opportunities for efficient investing in agriculture.

Yield gap

The difference between current productivity and the maximum sustainable productivity that can be achieved using current genetic material and available technologies and management is termed the 'yield gap' [13]. In addition to factors discussed above, the maximum sustainable yields as estimated in GAEZ model can be obtained depending on capacity of farmers to access and use of seeds, water, nutrients, pest management, soils, biodiversity, and knowledge, among others [13]. Based on GAEZ programme simulation we assessed that the majority of crop yield ratio (actual over potential) and production gap for rain-fed wheat is between 25% - 40% (for 94.5% of total area) and only 0.1% ratio of actual over potential yield is in the range 40% - 55% (Table 2). A slightly better situation is for rapeseed because a production gap is smaller: 55% - 70% of crop yield ratio amount 91.6% of total land and 0.1% is a range over 85% (Table 2).

In 2020, area planted with wheat in Poland is expected to reach 2.15 million hectares, and an average cereal yield may reach 3.4 t/ha [32]. Research shows that it is indeed possible to achieve average yields in the range 3.8 – 3.9 t/ha and that production in Poland at the level of 29-30 million tons is possible but it is necessary to increase investment in economically justifiable intensification of production and to improve soil fertility and pH [40 – 41]. On the other side, there are also predictions that acreage of wheat in Poland will be smaller due to the increase in the competitiveness of other cereal relative to wheat [13]. Current acreage of wheat is related to easy sale of this grain. It is expected that when wheat area decreases and at the same time soil fertility increases, it may result in increasing of the national harvest of about 10% [33]. In Poland grain surpluses will likely not be used for fodder purposes, because the increase in livestock

production is not expected, in fact, opposite - livestock production will likely diminish, as the country's population decreases [33, 42].

In conclusion, these simulations show a remarkable opportunity for Poland to improve agricultural production. Owing to agro-meteorological conditions in Poland it is possible to obtain average yield of wheat of 4 t/ha and 8 t/ha while yield of rapeseed could reach 2 t/ha and 4 t/ha, for improved (intermediate input level) and advanced (high-input level) scenarios, respectively (Fig. 5 - 8). Given that our estimates assumed rain-fed production, it may be anticipated that if irrigation is used the yields may be higher. In case of rapeseed, 91.6% of land is represented by 55% - 70% ratio, which means that the yields of rapeseed in some places have still potential to double.

However, to achieve such an increase in productivity, the management of current agricultural lands will have to improve, for example, by the use of optimal applications of nutrient and chemical pest, better disease and weed control. Because low yields are often associated with technical and economic constrains preventing local producers from increasing productivity, these aspects should be prioritized when considering productivity increase in Poland. In order to achieve higher yields, it is also necessary to use high-quality seeds, increase NPK fertilization and protection from diseases and pests as well as the use of appropriate technology. This is the only way for Poland to increase yields and to be competitive in Europe in terms of productivity.

Comparing with other countries

The crop yield ratio and production gap for wheat for neighbouring countries such as Czech Republic, Slovakia and Germany is shown in Fig. 9. Obtained values of the ratio of actual over potential yield for wheat and rapeseed are presented numerically in Table 2.

Fig. 9

Table 2

Comparing data for wheat (Table 2) for Germany, Czech Republic, Poland and Slovakia it can be observed that Germany has the smallest production gap (Fig. 9). Because farming in Germany is mostly fully mechanised, low-labour intense and involves optimal applications of nutrients and chemical pesticides, disease and weed control, in many places it already achieved its maximum sustainable yields given edaphoclimatic conditions. Almost the entire area of the

country (93.6%) presents high crop-yield ratio corresponding to a range between 70% - 85%. Poland and Slovakia are similar with respect to the ratio. The majority of land (94.5% for Poland and 84.7% Slovakia, respectively) is characterized with a crop yield ratio between 25% - 40% for wheat. Similarly, in the Czech Republic the majority of production of wheat could still be doubled, because 94.8% of area is represented by the crop yield ratio 40% - 55%.

On the other hand, the Czech Republic and Germany have high values for rapeseed ratio (over 85%) of 96.8% and 92.9%, respectively. Overall, Slovakia also presents better ratio than Poland. For Slovakia the ratio is higher and the majority of land (83%) is characterised by the crop yield ratio between 55% and 70%. Poland has 91.6% of land with a crop yield ratio between 40% – 55%, thus significant improvements can be done to increase productivity. In both simulations for wheat and rapeseed, Poland has the lowest ratio and the highest yield gap of all countries analysed here.

Poland is already among the four key European rapeseed producers. The growth in rapeseed oil production in the future will be favoured by increasing demand for that raw product in European biofuels industry [30]. Taking into account results of this investigation – majority of land in Poland has a crop yield ratio between 40 – 55% (high yield gap) – Poland may significantly increase its role as a producer in the European market. Although improving agricultural productivity in Poland may be a formidable challenge, it also presents a great opportunity for the country to improve agricultural productivity in a sustainable manner. Further, because sustainably increasing agricultural productivity is up political agendas worldwide due to increasing demands for agricultural products and land scarcity, hence the stakes are high, sustainable production increase while minimizing environmental impacts can be opportunity for a country to follow a better development path.

Sustainably increasing agricultural productivity

The results presented in this paper are concurrent with other authors. For example, Licker *et al.* [43] in their global analysis also demonstrate a 'yield gap' in agriculture by accessing 'climatic potential yield' as the 90th percentile yield achieved for a given crop in a given climate zone. In that, yield gaps for most crops (maize, wheat, rapeseed and sunflower) are high for Eastern Europe and approximately 60% more wheat could be produced if the top 95% of crops' harvested areas met the current climatic potential [43]. While their study was performed at a

global scale, here we complement this analysis with more intricate downscale to local circumstances. Our results are therefore congruent with Licker *et al.* and in this paper we additionally analyse in more detail factors pertinent specifically to sustainable increase of agricultural yields in Poland.

Our results along with the discussion relating to the current production may contribute to future considerations of the agricultural development in Poland. The simulations presented here may, for example, be directly useful within spatial planning and when considering setting priority areas for agricultural development. In recent years, in Poland, changes in agricultural structure of farms can be observed, which resulted in a range of environmental impacts. It is expected that the yields will further increase, keyed to increasing total farmed area. In fact, the number of farms is decreasing, but their average size is increasing. Significant changes in the structure of farms have been reported: over 34% increase in the largest farms of 50 hectares or more, 25% decrease in the smallest farms 0 - 5 ha of agricultural land, 17% decrease of farms of 5 - 20 ha of agricultural land, farms of 5 - 20 ha area maintained their numbers [44].

Moreover, as a result of increasing yields and a lack of opportunities to increase animal production in Poland, surplus grain production can in the future be used for industrial use for the production of bioenergy. Grzybek [45] showed that the total demand for land for biofuel production, according with legal regulations, would amount to 787.9 thousand ha in 2010 and 1511.5 thousand ha in 2020. According to Grzybek [45] maintaining current level of consumption and allocation of crops for energy purposes may cause competition for land. This further emphasises the importance of our results as sustainable yield increase can be a strategy to mitigate (or indeed to avoid) competition for land [3]. Increase in yield can be reconciled with increase in production for energy purposes while maintaining the increased demands of 7% under the protection of biodiversity ('greening').

Polish agriculture can play an important role in fulfilling sustainable food production in a resource-constrained world. Given growing competition for natural resources, increasing food consumption and new regulations concerning protection of environment, a global competition for land is predicted to escalate. One of the key entities within the European Commission – Standing Committee on Agriculture Research states that a 'research, innovation and agricultural knowledge systems must be fundamentally reorganized' [4]. Sustainable agriculture can be a way to compromise multiple demands with a profit for a future. Greater yield is a key to greater

production [46]. Greater yield of agriculture has been proposed paramount to save land for nature, also known as 'land sparing' effect [47]. Agricultural intensification and land sparing indeed have been suggested to result in larger areas dedicated to nature conservation [48] provided that intensification leads to lower demand for new land clearance and do not cause a so called 'rebound effect' [18]. Although land sparing has been proposed to best reconcile agriculture and biodiversity, others propose coexistence of biodiversity and agriculture on the same area within agro-ecological matrixes as the best strategy, so called 'land sharing' approach [49]. There are currently ongoing debates on which approach is better, while some authors show that this apparent dichotomy is context dependent and both approaches may lead to positive benefits depending on local circumstances [50].

To sum up, in Poland further technological progress and technical performance is necessary [51 – 53] through better use of natural conditions and rational use of mineral fertilizers and liming, improved natural and organic fertilizers management, optimizing the use of soils for agricultural purposes and optimal selection of crop species and varieties to conditions. Owing to these activities, land and labour productivity can be increased, which represents a unique opportunity for the country agricultural sector for a better way forward. Indeed, Poland is already often brought into scientific discussions regarding biodiversity management because of hallmark Białowieża forest, and this paper demonstrates Poland as a country where reconciliation of biodiversity protection and agricultural development can be possible. In that respect, we show opportunities for Poland to take a different route than some already developed countries with highly intensive (yet not necessarily sustainable) agriculture.

Conclusions

Although increasing agricultural productivity in Poland may be a formidable challenge, it also presents a great opportunity for the country to improve yields in a sustainable manner. Poland has a large yield gap for wheat in the majority of the land (94.5%) meaning that Poland has a high potential to increase yield per hectare of wheat. A potential to increase yield was found also for rapeseed, but the gap was smaller than for wheat. The yield for wheat as well as for rapeseed could potentially be doubled. Indeed, it may be possible in the future to harvest even 8 t/ha of wheat and 4 t/ha of rapeseed comparing with the harvests in 2012 at the levels of 4.14 t/ha

for wheat and 2.59 t/ha for rapeseed. Improvements in productivity can be achieved through technological progress and technical performance, through rational use of mineral fertilizers and liming, improved natural and organic fertilizers management, optimizing the use of soils for agricultural purposes and optimal selection of crop species and varieties adapted to certain conditions.

Comparing data for wheat for different countries: Poland, Slovakia, Czech Republic and Germany we observed that Germany has the smallest yield gap. Poland and Slovakia present similar levels of yield gap. The majority of land (94.5% for Poland and 84.7% for Slovakia) has a crop yield ratio between 25% – 40%, while in the Czech Republic, 94.8% of the area has the wheat yield ratio between 40% – 55%. In the Czech Republic majority of production of wheat could potentially be doubled, because 94.8% of area has the crop yield ratio 40% – 55%. Comparing data for rapeseed for Poland, Slovakia, Czech Republic and Germany we observed that the highest values for ratio (over 85%) is in the Czech Republic and Germany (respectively 96.8% and 92.9%).

Sustainable intensification of agriculture in Poland could avoid or, at least, contribute to mitigating, possible future competition for land between different crops (for example between crops for food and fuels). Increase in agricultural yields can also be reconciled with increasing demands for nature protection (for example 7% under the protection for biodiversity, so called 'greening'). Consequently, Polish agriculture can play an important role in fulfilling sustainable food production in a resource-constrained world. In that the country faces an opportunity to follow development of high-yield agriculture while minimizing adverse impacts on the environment. Poland therefore is in an extraordinary position not only to demonstrate sustainable increase in agricultural productivity within European Union but also in the international context, especially for the countries with agricultural productivity still below potential.

Acknowledgements

We thank four anonymous Reviewers for a constructive review of this manuscript.

References

1. Report 'Priorities for research and development in EU agriculture – How do we develop Sustainable Intensive Agriculture'. Brussels, March, **2012**.

- 2. European Commission Brussels. Communication from the Commission to the European Parliament, the Council, the European economic and social committee and the committee of the regions. Horizon 2020 The Framework Programme for Research and Innovation, COM(2011) 808 final, 30.11.2011.
- 3. Foresight. The Future of Food and Farming. Final Project Report. The Government Office for Science, London, **2011**.
- 4. European Commission Standing Committee on Agricultural Research (SCAR). The 3rd SCAR Foresight Exercise. Sustainable food consumption and production in a resource-constrained world. February **2011**.
- 5. HELDAK M., RASZKA B. Evaluation of the local spatial policy in Poland with regard to sustainable development. Polish Journal of Environmental Studies **22** (2), pp. 395-402, **2013**.
- 6. FRATILA D. Evaluation of near-dry machining effects on gear milling process efficiency. Journal of Cleaner Production. Volume **17**, Issue 9, Pages 839–845, **2009**.
- 7. KROLCZYK G., GAJEK M., LEGUTKO S. Predicting the tool life in the dry machining of duplex stainless steel. Eksploatacja i Niezawodnosc Maintenance and Reliability; **15** (1): 62–65, **2013**.
- 8. KROLCZYK G., LEGUTKO S., RAOS P. Cutting wedge wear examination during turning of duplex stainless steel, Tehnički Vjesnik Technical Gazette, 20 (3), pp. 413-418, **2013**.
- 9. PUŠAVEC F., STOIĆ A., KOPAČ J. The role of cryogenics in machining processes, Tehnički Vjesnik Technical Gazette, **16**, 4, pp. 3-10, **2009**.
- 10. PUSAVEC F., KRAJNIK P., KOPAČ J. Transitioning to sustainable production Part I: application on machining technologies. Journal of Cleaner Production, Volume **18**, Issue 2, Pages 174–184, **2010**.
- 11. LEWANDOWSKI I., HARDTLEIN M., KALTSCHMITT M. Sustainable crop production: definition and methodological approach for assessing and implementing sustainability. Crop Sci. **39**, 184–193, **1999**.
- 12. European Innovation Partnership 'Agricultural Productivity and Sustainability'. Available on: http://ec.europa.eu/agriculture/eip/
- 13. GODFRAY H.C., BEDDINGTON J.R., CRUTE I.R., HADDAD L., LAWRENCE D., MUIR J.F., PRETTY J., ROBINSON S., THOMAS S.M., TOULMIN C. Food security: The challenge of feeding 9 billion people. Science **327**:812–818, **2010**.

- 14. BRUINSMA, J. The Resource Outlook to 2050. By How Much Do Land, Waterand Crop Yields Need to Increase by 2050? FAO Expert Meeting on How to Feed the World in 2050. FAO, Rome, p.33, **2009**.
- 15. The Royal Society. Reaping the benefits: science and the sustainable intensification of global agriculture, London, **2009**.
- 16. GARNETT T., GODFRAY C. Sustainable intensification in agriculture. Navigating a course through competing food system priorities, Food Climate Research Network and the Oxford Martin Programme on the Future of Food, University of Oxford, UK, **2012**.
- 17. DAILY G. C. Nature's services: societal dependence on natural ecosystems. Island Press, Washington, D.C., USA. **1997**.
- 18. LAMBIN E.F., MEYFROIDT P. Global land use change, economic globalization, and the looming land scarcity. Proceedings of National Academy of Sciences **108** (9), 3465-3472. **2011**.
- 19. SMITH P., GREGORY P.J., VAN VUUREN D., OBERSTEINER M., HAVLIK P., ROUNSEVELL M., WOODS J., STEHFEST E., BELLARBY J. Competition for land. Philosophical Transactions of the Royal Society B-Biological Sciences **365**, 2941-2957, **2010**.
- 20. Greening the Common Agricultural Policy: MEPs vote on environmental measures. The British Ecological Society. Available on:

http://www.britishecologicalsociety.org/blog/2013/03/21/greening-the-cap/#sthash.TPDrkO4t.dpufhttp://www.britishecologicalsociety.org/blog/2013/03/21/greening-the-cap/, 21 March **2013**.

21. A few words about the agreement on the reform of the CAP. Agricultural portal Gospodarz.pl based on FAMMU/FAPA/Reuters

Available on: http://www.gospodarz.pl/aktualnosci/finanse/dotacje-i-doplaty/jest-porozumienie-w-kwestii-reformy-wpr.html, 3 July **2013** [In Polish].

- 22. DIRZO R., RAVEN P.H. Global state of biodiversity and loss. Annu Rev Environ Resour **28**:137–167, **2003**.
- 23. STRASSBURG B.B.N., LATAWIEC A.E., CREED A., NGUYEN N., SUNNENBERG G., LOVETT A., JOPPA L., ASHTON R., SCHARLEMANN J.P.W., CRONENBERGER F.J., IRRIBAREM A. Biophysical suitability, economic pressure and land-cover change: a global probabilistic approach and insights for REDD+. Sustainability Science, 2013, Pages 1-13, DOI: 10.1007/s11625-013-0209-5, article in press, **2013**.

- 24. GIBBS H.K., RUESCH A.S., ACHARD F., CLAYTON M.K., HOLMGREN P., RAMANKUTTY N., FOLEY J.A. Tropical forests were the primary sources of new agricultural land in the 1980s and 1990s. Proceedings of the National Academy of Sciences of the United States of America **107**, 16732-16737, **2010**.
- 25. TILMAN D., BALZER C., HILL J., BEFORT B.L. Global food demand and the sustainable intensification of agriculture. PNAS, December 13, vol. **108**, no. 50, **2011**.
- 26. TILMAN D., FARGIONE J., WOLFF B., D'ANTONIO C., DOBSON A., HOWARTH R., SCHINDLER D., SCHLESINGER W.H., SIMBERLOFF D., SWACKHAMER D. Forecasting agriculturally driven global environmental change. Science 292: 281-284, **2001**.
- 27. LAMBIN E.F., GEIST H. (Eds). Land-Use and Land-Cover Change: Local processes and global impacts, Springer, Berlin, **2006**.
- 28. IIASA/FAO. Global Agro-ecological Zones (GAEZ v3.0). IIASA, Laxenburg, Austria and FAO, Rome, Italy, **2012**.
- 29. Concise Statistical Yearbook of Poland. Central Statistical Office, Statistical Publishing Establishment, Warsaw, **2013** [In Polish].
- 30. SEREMAK-BULGE J. (Ed.). Rapeseed market. State and perspectives. Instytut Ekonomiki Rolnictwa i Gospodarki Żywnościowej Państwowy Instytut Badawczy, Agencja Rynku Rolnego, Ministerstwo Rolnictwa i Rozwoju Wsi. Nr 43, ISSN 1231-269X, Czerwiec 2013 [In Polish].
- 31. FAS USDA: Grain: World Markets and Trade, May 2013 r.
- 32. HARASIM A. (Ed.). Trends in the plant production in Poland until 2020. Instytut Uprawy Nawożenia i Gleboznawstwa Państwowy Instytut Badawczy. Studia i Raporty IUNG PIB, 14, ISBN 978-83-7562-030-6, Puławy, **2009** [In Polish].
- 33. GRABINSKI J., Production of cereals in Poland-present condition and perspectives. IUNG Puławy. Available on: http://iung.pulawy.pl/pszenica/Produkcja%20zboz%20w%20Polscestan%20obecny%20i%20perspektywy.pdf [In Polish].
- 34. ROSIAK E., BODYŁ M., WIEGIER M., ZDZIARSKA T. Cereals market: state and perspectives. Instytut Ekonomiki Rolnictwa i Gospodarki Żywnościowej Państwowy Instytut Badawczy. Nr 42, ISSN 1231-3149, Październik **2012** [In Polish].
- 35. Food and Agriculture Organization of the United Nations (FAOSTAT). Available on: http://faostat.fao.org/site/567/default.aspx#ancor (accessed, March **2011**).

- 36. Food and Agriculture Organization (FAO) (2000); agriculture towards 2010/30 technical interim report, Rome. April **2000**.
- 37. Concise Statistical Yearbook of Poland. Central Statistical Office, Statistical Publishing Estabishment, Warsaw, years: **1980 2012** [In Polish].
- 38. ZWOLIŃSKA M., KOWALSKI A., SEREMAK-BULGE J., SZAJNER P., TRAJER M., MACHOWINA E. Cereals market: state and perspectives. Instytut Ekonomiki Rolnictwa i Gospodarki Żywnościowej Państwowy Instytut Badawczy. Nr 44, ISSN 1231-3149, Maj **2013** [In Polish].
- 39. World Agricultural Supply and Demand Estimates. ISSN: 1554-9089 United States Department of Agriculture, August 12, **2013**.
- 40. KRASOWICZ S. Possibilities to increase cereal production in Poland. W: Is the cereal crisis threatens Poland under the non-agricultural use of grain. Wyd. Wieś Jutra, Warszawa, 66-78, **2007** [In Polish].
- 41. KUŚ J., FABER A., MADEJ A. Expected trends in crop production in regional perspective. W: Regional differences in agricultural production in Poland. Raporty PIB, IUNG Puławy, 3: 195-210, **2006** [In Polish].
- 42. MICHAŁEK R., KUBOŃ M., GROTKIEWICZ K., PESZEK A. Scientific and technological progress in the modernization of Polish agriculture and rural development. PTIR Kraków, ISBN 978-83-935020-5-9, **2013** [In Polish].
- 43. LICKER R., JOHNSTON M., FOLEY J.A., BARFORD C., KUCHARIK C. J., MONFREDA C., RAMANKUTTY N. Mind the gap: how do climate and agricultural management explain the 'yield gap' of croplands around the world? Global Ecology and Biogeography **19**, 769-782, **2010**.
- 44. Report of the results. Agricultural Census 2010. Central Statistical Office, Statistical Publishing Establishment, Warsaw,
- Available on: http://www.stat.gov.pl/cps/rde/xbcr/gus/rl_psr_raport_z_wynikow_PSR_2010_260711.pdf, **2010** [In Polish].
- 45. GRZYBEK A.: Land area as a factor conditioning production of the biofuels. Problemy Inżynierii Rolniczej. R. **16**, nr 1, 63-70, **2008** [In Polish].
- 46. CONNOR D.J., MÍNGUEZ M.I. Evolution not revolution of farming systems will best feed and green the world. Global Food Security **1** (2), pp. 106-113, **2012**.

- 47. PHALAN B., BALMFORD A., GREEN R.E., SCHARLEMANN J.P.W. Minimising the harm to biodiversity of producing more food globally. Food Policy 36, S62-S71, **2011**.
- 48. BALMFORD A., GREEN R., PHALAN B. What conservationists need to know about farming. Proceedings of the Royal Society B. Pages 1-11, **2012**.
- 49. PERFECTO I., VANDERMEER J. The agroecological matrix as alternative to the land-sparing/agriculture intensification model. Proceedings of the National Academy of Sciences of the United States of America 107, 5786-5791, **2010**.
- 50. LATAWIEC A.E., STRASSBURG B.N.S., RODRIGUEZ A.M., MATT E., NIJBROEK, R., SILOS M. Suriname: reconciling agricultural development and conservation of unique natural wealth. Land Use Policy, **38**, 627–636, **2014**. http://dx.doi.org/10.1016/j.landusepol.2014.01.007
- 51. MICHAŁEK R., KUBOŃ M. Scientific and technological progress and its social and ecological effects. Inżynieria Rolnicza, **1**(110), 207-212, **2009** [In Polish].
- 52. MICHAŁEK R., GROTKIEWICZ K. The scientific and technological progress and land and labor productivity in selected Polish Regions. Problemy Inżynierii Rolniczej, **2**(64), 25-32, **2009** [In Polish].
- 53. MICHAŁEK R., GROTKIEWICZ K., PESZEK A. Land and labour productivity in selected European Union countries. Inżynieria Rolnicza, **1**(110), 199-205, **2009** [In Polish].

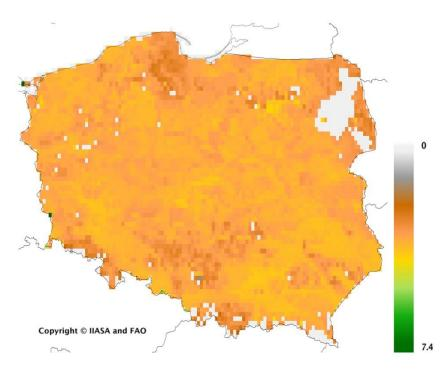


Fig. 1 Spatial distribution of yield for rain-fed and irrigated wheat [t/ha] [based on IIASA/FAO, 2010. Global Agroecological Zones (GAEZ v3.0). IIASA, Laxenburg, Austria and FAO, Rome, Italy]

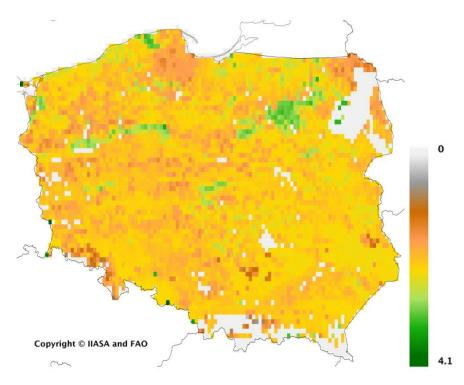


Fig. 2 Spatial distribution of yield for rain-fed and irrigated rapeseed [t/ha] [based on IIASA/FAO, 2010. Global Agro-ecological Zones (GAEZ v3.0). IIASA, Laxenburg, Austria and FAO, Rome, Italy]

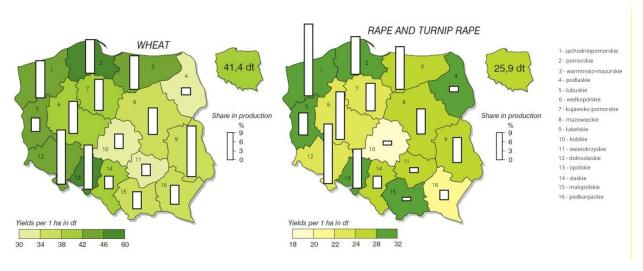


Fig. 3 Spatial distribution of yield for rapeseed and wheat in 2012 [dt/ha] [29]

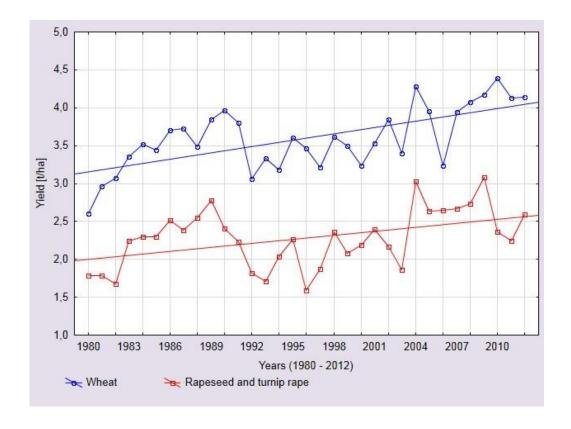


Fig. 4 Yield for wheat and rapeseed and turnip rape over the years 1980 - 2012 with a linear trend line [based on 29, 37]

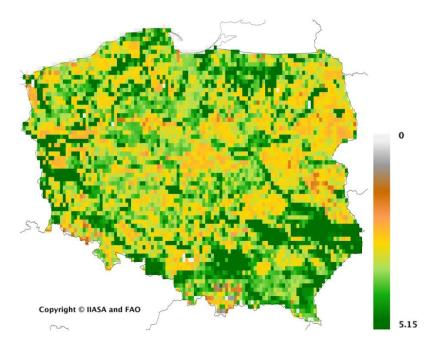


Fig. 5 Agro-ecological suitability and productivity - potential production capacity (t/ha) for current cultivated land of (intermediate input level) wheat [based on IIASA/FAO, 2010. Global Agro-ecological Zones (GAEZ v3.0). IIASA, Laxenburg, Austria and FAO, Rome, Italy]

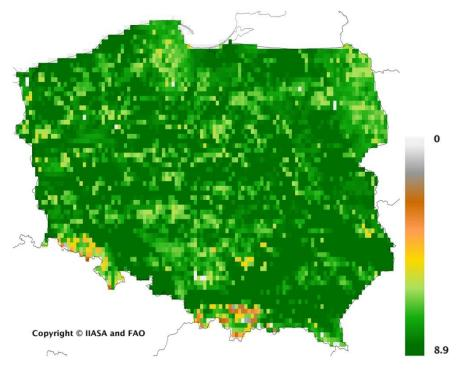


Fig. 6 Agro-ecological suitability and productivity - potential production capacity (t/ha) for current cultivated land of (high input level) wheat [based on IIASA/FAO, 2010. Global Agro-ecological Zones (GAEZ v3.0). IIASA, Laxenburg, Austria and FAO, Rome, Italy]

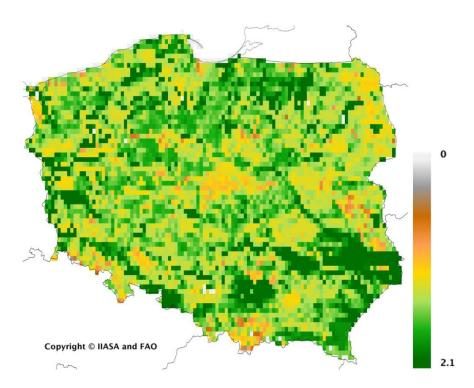


Fig. 7 Agro-ecological suitability and productivity - potential production capacity (t/ha) for current cultivated land of (intermediate input level) rapeseed [based on IIASA/FAO, 2010. Global Agro-ecological Zones (GAEZ v3.0). IIASA, Laxenburg, Austria and FAO, Rome, Italy]

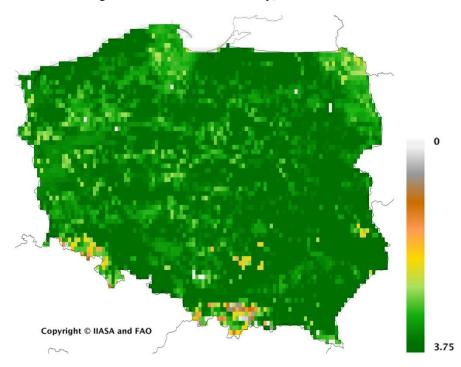


Fig. 8 Agro-ecological suitability and productivity - potential production capacity (t/ha) for current cultivated land of (high input level) rapeseed [based on IIASA/FAO, 2010. Global Agro-ecological Zones (GAEZ v3.0). IIASA, Laxenburg, Austria and FAO, Rome, Italy]

Table 1 Statistics values of potential production in agroecological model GAEZ [based on IIASA/FAO, 2010. Global Agro-ecological Zones (GAEZ v3.0). IIASA, Laxenburg, Austria and FAO, Rome, Italy]

| | Potential production for wheat | | | | Potential production for rapeseed [t/ha] | | | |
|--|--------------------------------|------|-------|------|--|------|-------|------|
| | [t/ha] | | | | | | | |
| | Min. | Max. | Range | Mean | Min. | Max. | Range | Mean |
| Intermediate input level – improved management | 0.2 | 6.5 | 6.3 | 4 | 0.3 | 2.6 | 2.3 | 2 |
| High level – advanced management | 0.4 | 10.4 | 10 | 8 | 0.1 | 4.4 | 4.3 | 4 |

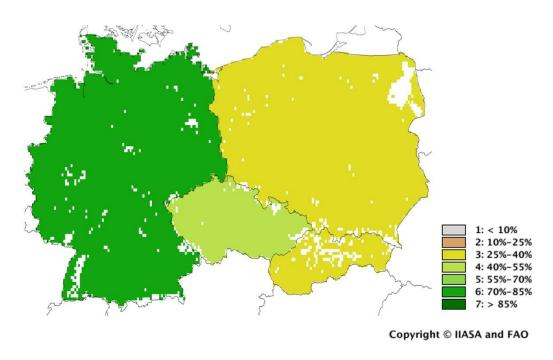


Fig. 9 Crop yield ratio (actual over potential) and production gap for rain-fed wheat in Czech Republic, Poland, Slovakia and Germany [based on IIASA/FAO, 2010. Global Agro-ecological Zones (GAEZ v3.0). IIASA, Laxenburg, Austria and FAO, Rome, Italy]

Table 2. Ratio of actual over potential yield for rain-fed wheat/rapeseed [based on IIASA/FAO, 2010. Global Agroecological Zones (GAEZ v3.0). IIASA, Laxenburg, Austria and FAO, Rome, Italy]

Crop yield ratio (wheat/rapeseed)

| | | _ | | | |
|--------------|----------|------------|----------|----------|----------|
| Country name | 25%-40% | 40%-55% | 55%-70% | 70%-85% | >85% |
| Czech | 0/0 | 94.8 / 0 | 0.1 / 0 | 0.1 / 0 | 0 / 96.8 |
| Republic | | | | | |
| Poland | 94.5 / 0 | 0.1 / 91.6 | 0/0 | 0/0 | 0/0.1 |
| Slovakia | 84.7 / 0 | 0/0.3 | 0 / 83.0 | 0/0 | 0/0 |
| Germany | 0/0 | 0/0 | 0/0 | 93.6 / 0 | 0 / 92.9 |