



### IS STREET ART GOOD OR BAD FOR YOU?

#### Liliana HARDING 1

DOI: 10.2478/tjeb-2019-0011

**Publication history** 

Received: 31 October 2019 | Accepted: 1 December 2019 | Last revision: 18 December 2019

#### **ABSTRACT**

Economic growth can occur within a monolithic, grey urban environment, allowing for decaying facades and deteriorating public spaces. Where artists provide a colorful facelift to urban infrastructure, cities learn to channel the creative capacity of street art. The public good aspect thereby becomes significant in street art's dimension of wide accessibility and going beyond the controversy of graffiti. This paper explores the case for supporting street art, as a driver for innovation in urban economies. We review the influence of cultural goods on the well-being of various demographic groups and explore the learning process in their consumption. The paper evaluates the willingness to pay towards public culture by controlling for conscious and unconscious exposure to street art in the public space. From a set of 970 field-based interviews, cultural goods ultimately emerge as a promotor of public well-being. Education is the strongest individual characteristic linked with the appreciation of public art. The better skilled further increase their support for potentially controversial cultural goods when works of street art are explicitly presented. A 'skilled consumption' emerges for such novel public goods, with further potential for increasing public tolerance through ongoing exposure to art in the urban environment. Finally, as the value of public art amongst the active population is primarily linked to its potential to drive creativity, we will reframe it as a promotor of dynamic local economies, going beyond individual preferences and well-being.

Keywords: The value of culture, Public art, Well-being, Novelty consumption, Creative economies.

JEL Classification: Z1, R1, P2.

<sup>&</sup>lt;sup>1</sup> Associate Professor, PhD, School of Economics, University of East Anglia, Norwich, United Kingdom

**HARDING, L. (2019).**Is street art good or bad for you?



#### 1. Introduction

Recently, street art festivals proliferate around the world - from Barcelona to Dubai. To catch up with the trend we open the debate on economic implications of this evolving form of public art. We propose to assess the value of street art as an emerging form of public culture, which has been broadly overlooked to date by economists. The setting of our empirical investigation is a rapidly changing urban economy, in the city of Timisoara, Romania. The public space in Eastern Europe has been long dominated by an ominous grey and is peppered with decaying building facades in historical centres, while property rights and civic responsibilities remain under negotiation. The colourful addition of street art marks the return of the region's public space to the global market, along with the rest of the economy.

Our paper hence contributes to the literature by evaluating a new form of public art, in a scarcely explored urban setting. It applies a methodological approach not considered to date by the literature on street art, and further reframes cultural goods in the urban economy. For an empirical estimation of the value of public art, various approaches have been previously used in the economic literature, including the contingency valuation method - as assessed in more detail with respect to the valuation of the environment (Arrow et al, 1993). We are following in this research various recommendations in the literature with respect to this method and assess the public willingness to pay for art drawing on an interview-based survey with some fieldwork interventions. Our method has the advantage of a high response rate, as well as the possibility to clarify the questions and the entities evaluated with the help of field researchers. Moreover, as we wish to assess the value attached to art on public display in the city, the field based interviews across different urban locations allows us to control for the direct exposure to street art versus a more general valuation of public art - where respondents would not encounter the public good to be valued through direct, visual exposure.

The following section provides an overview of the literature informing our understanding of street art as a public good and the methodological approach adopted in this paper. We then evaluate the relationship between the consumption of public art and individual well-being in the Romanian context. We emphasise specifically the value that working age individuals and 'skilled consumers' attribute to street art. Next, we assess the public willingness to pay towards cultural goods, and the motivation for doing so, observing mainly age and education. We explore the public good and externality dimensions of the public art (see Throsby, 2001 for a discussion of economic versus cultural value of the arts). As the focus here is on the economic value of public rather than private works of art, the typology for

205

HARDING, L. (2019).

Is street art good or bad for you?



valuation would follow Frey (2004), observing non-user values such as: a) the 'option value' of public art, where individuals draw a benefit from the availability of cultural goods even where they do not consume these at a specific point in time; b) the 'bequest value', whereas cultural goods are seen to benefit future generations; c) a 'prestige value' associated with the pride of hosting artistic goods in the local economy to which an individual belongs, d) and the 'innovative value' linked to a capacity of artistic goods to develop creativity and openness in the wider public space. We finally reflect on the dimension of creativity and innovation in the urban environment, and how a 'creative economy' can develop its human resources starting from public art.

#### 2. Literature review

In a commercialised urban economy, street art refocuses our attention on the public space, as discussed by Visconti et al (2011). The variety of forms in which street art manifests itself, from tagging and stylised writing to elaborate forms of urban design, capture the variety of purposes promoted by those involved in street art or graffiti. Tags, for example, associate with an appropriation of the public space and serve for the self-promotion of those drawing them on city walls and infrastructure. It is easy to see how a social cost has been attached to this form of graffiti, making street art or graffiti in many instances illegal. The type of street art on which we centre our discussion here is geared towards the creation of a collective good, as might be associated with urban design. Its focus is on place beautification, accessible to all. To keep this distinction, we henceforth use the term of street art, rather than graffiti, which -while not completely distinctive from street art - has acquired specific, often negative connotations.

There are expected positive implications of public art, for city dwellers and economic development alike. The role of a 'creative class' towards the promotion of modern urban economic development has been emphasised by Florida (2012). This is also the reason why cities around the world now seek to channel the creative capacity of street artists, capitalising on the experience of creative quarters in attracting sophisticated and skilled consumers, along with creative businesses or rapidly developing housing and estate markets around 'creative districts'. (See Zukin and Braslow, 2011, or McAuliffe, 2012.) It is within this framework that our research sets out to explore the extent to which street art adds value to the daily lives of individuals exposed to it - consciously or subconsciously - in the urban environment.

Perloff's (1979) early article on the significance of culture in the urban context observes that artistry is an ever-expanding concept, yet remains at the core of all culture, with its potential to promote social cohesion. It moves beyond established formats, as for example



#### HARDING, L. (2019).

Is street art good or bad for you?

from literature and museums to TV and electronic games, or in the specific case of our analysis, it evolves into various manifestations of street art. This public art form, through its expected accessibility to all, becomes a potent platform enhancing the education of groups that are traditionally hard to reach, as well as being the means for urban regeneration and local economic development.

A growing academic literature seeks to elucidate what really contributes to our well-being, going beyond the limited economic approach of equalling increasing income levels with increased life satisfaction (see Dolan et al, 2008 for a survey of the literature). Wheatley and Bickerton (2016) test the way in which involvement in cultural activities or the participation in artistic events impact on various dimensions of well-being, using data from the *Understanding Society* survey in the United Kingdom. As in previous studies (e.g. Ateca-Amestoy, 2014), they find a general positive association of the involvement in artistic activities with life or leisure satisfaction. One puzzle appearing in Wheatly and Bickerton (2016) is the fact that cultural goods consumption seems to have no real impact on individuals' job satisfaction. This could be due to a strict division of individual time between work and leisure, with a resulting lack of spill-over of well-being from leisure activities to employment.

Further research by Bryson and MacKerron (2016) manages to bridge the discontinuity between leisure and work by recording people's happiness during working hours, while they simultaneously engage in cultural activities, such as listening to music. Though work is generally associated with decreased individual happiness, the interaction of the cultural indicator with work improves the momentary well-being of individuals, compared to a situation where they do not encounter culture while at work. For the purpose of our study we accept that the arts or culture can make a difference to our well-being overall, including to our role as active individuals within the urban economy. In the process, access to the arts should help improve productivity, with positive effects on a city hosting happier individuals of working age.

Scitovsky (1976) contrasts economic versus non-economic human satisfaction, concluding that 'man wants novelty but cannot take, and gets disturbed by, too much of it.' (p. xi) Moreover, what we need is 'skilled consumers', able to distinguish quality goods, even if these are more complex and difficult to decipher at first. Yet, despite novelty constituting a potential barrier to the general public, initially controversial goods can be enjoyed more widely where there is ongoing exposure to them. Bianchi (2002) highlights this through the example of music, which becomes more enjoyable with increased exposure to music, which stimulates its ultimate consumption satisfaction.

207

### HARDING, L. (2019).

Timisoara Journal TJE<sub>&</sub>B

of **Economics** and **Business** 

Is street art good or bad for you?

Contemporary art is primarily concerned with producing novelty and challenging the status quo, and its consumption and perceived public value can be understood in the framework of novelty consumption, as shown above. As such street art is a relatively new form of cultural good and needs time to develop as a public good. Yet, public goods can come with both positive and negative externalities that coexist especially in controversial forms of art including street art. Brooks (2008) investigated such a case of controversial public art by evaluating public support for the New York City Brooklyn Museum of Art 'Sensation' Exhibition. City authorities initially considered to discontinue support to the museum, on the grounds of it hosting exhibits offensive to parts of the public. Yet, after a strong debate surrounding the subsidy granted to the museum, the decision was to continue funding based on the value attached to the freedom of expression it fostered in society. In contrast, Rushton (2000) believes that there are strong arguments for a 'decency-and-respect' provision attached to the public funding of art, allowing for the withdrawal of support where part of the public feels offended by artwork on public display.

Offense can be conceptualised as a public cost of artistic creation. Indeed, public art has a distinctive characteristic, in that it can generate externalities which are not only unknown in magnitude, as in the case of most other forms of public goods, but additionally, the sign of the externality it generates is unknown. Brooks (2008) noted in this respect that along with any positive value that we might attach to art, we need to also account for the costs of the offence or the impenetrability of new forms of art, including the conflict with minority groups that art can generate. The overall value attached to art by individuals in society can thus be both negative and positive, while remaining a valuable public good.

We can estimate individual preferences to contribute to public art through personal taxation, along the lines proposed by Throsby and Withers (1986). There is an expected variation in the way in which individuals express their willingness to pay depending on the formulation of questions they are asked about preferences to contribute to taxation. As such, alternative answers can be elicited from a survey of participants with respect to their tax payment preferences. A first question can ask individuals how much they would like to contribute to art from taxation, if their total tax contribution would grow by that specific amount dedicated to public art. The second option would consider a contribution through tax for the arts that leaves the total tax contribution of the individual unchanged, but implies a reallocation of contributions, from other types of public spending. The expectation is for the latter version to elicit higher level of potential payment, which might be beyond what people are realistically willing to pay if this expressed preference became binding rather than remaining a hypothetical tax payment. On the other hand, the question giving the option of a reallocation of spending might better show the strength of the preference that people have for the arts and cultural goods.

Timisoara Journal TJE,B

of Economics and Business

HARDING, L. (2019).

Is street art good or bad for you?

An option can be also considered in empirical valuations of public art preferences whereas those participating in a survey are given information about the background of the spending on public goods, including current levels of spending relative to individual income. We have found this option to be particularly relevant for the present research, after trialling it out in a pilot study of our own. Providing clarifying information is valuable, despite the potential drawback of influencing the way in which respondents state their preferences for contribution towards the arts, as noted by Throsby and Withers (1986). Adopting this approach, our own study ultimately informs respondents about average incomes and general public spending on the arts and culture in the Romanian context. We thereby raise awareness about public finances in a country where accountability of public spending is low, while giving a clearer reference framework for individuals considering tax payment preferences and the arts as a destination of public spending.

### 3. Methodology

This paper uses an original dataset, with data collected in a survey investigating the effects of exposure to public art and culture. A random sample of 970 respondents were interviewed in different streets of the city of Timisoara, over a period of about two months, between October and December. The survey followed a standard questionnaire format and answers were indicated as voluntary for all questions, with results being encoded and recorded anonymously in our database. A description of relevant variables is given in the Appendix of this paper.

The project started with a pilot study involving four field researchers, who later trained and co-ordinated eight pairs of interviewers to collect the primary data used in this research. At each time one pair of interviewers was located where street art was visible in the background, and a second pair in a nearby location, identical in all other respects except it being framed by a grey background. Interviewees were told at the outset about the researchers' interest in the valuation of publicly available art. There is however an experimental difference in the location of the interviews, which respondents are not told about, that is their direct exposure to a piece of street art.

The interviews first captured general perceptions and attitudes towards the arts and culture. Related questions sought respondents' assessment of their life satisfaction and happiness at the time of the interview, to assess any well-being derived from exposure to artistic work. In the later sections, respondents were asked to give an evaluation of how much they would be willing to contribute for subsidising public art and culture. The



#### HARDING, L. (2019).

Is street art good or bad for you?

interviews ultimately focussed the willingness to pay questions on individual pieces of street art or hypothetical mural paintings.

In this last part of the interviews, street art was directly revealed, to estimate public support for its specific production. Where street art was not visible in the specific location of the interview, support was sought for a hypothetical piece of mural decoration or street art. The broad locations for the interviews included the university campus, the city centre, a shopping mall and public transport stops. The aim was to include a large variety of respondents, and by interviewing people in different types of areas or at different times of the day to capture them during different activities of their daily lives.

To capture the willingness to pay towards public art through alternative forms of taxation, respondents were given a brief overview on how art and culture is funded, along with a note on public spending in Romania. The survey also framed questions on individual income with reference to the average earnings in the country at the time of the interview. (Note the exchange rate at the time at about RON 4.5/£ 1.)

The information made available to those interviewed is synthesised below:

- The monthly spending per capita for arts and culture, primarily through the central government income from taxation is estimated by official statistics in Romania as 24 RON.
- The government budget in Romania is about 33% of GDP, and spending for culture amounts to about 1% of GDP.
- The annual GDP per capita in Romania amounts to 29.000 RON
- The average monthly income in Romania is estimated at 2.300 RON.

The pieces of street art used for reference were legal artwork in the city and had received some support from local authorities in their production. They were typically developed within various editions of the Fisart street art festival in Timisoara, without remuneration to the artists. Fisart has focussed on a variety of derelict, industrial or grey public and private sites in the city, to be brightened up by local and international street artists. The festival is coordinated and curated by a professional artist of the University of Timisoara's Faculty of Arts and Design.

The next section looks into some descriptive statistics and specific characteristics of respondents in our sample, before considering the results of our analysis framed around the evaluation of street art and its contribution to the promotion of a 'creative city'.

Timisoara Journal TJE<sub>e</sub>B

of Economics and Business

HARDING, L. (2019).

Is street art good or bad for you?

### 4. Sample data

The variables used in this analysis and the way in which we have quantified alternative measures of the willingness to pay are discussed in the Appendix. We first summarise the frequency of demographic and socio-economic characteristics within the sample, including an overview of the direct exposure to street art that we have sought to record.

**Table 1. Sample characteristics** 

		Frequency	Percent
Street Art Exposure	no	430	44.3
	yes	540	55.7
Gender	female	519	53.5
	male	451	46.5
Attended cultural events during last year	yes	353	36.4
	no	617	63.6
Gross Monthly Income	0-499 RON	215	22.2
	500-999 RON	210	21.6
	1000-2299 RON	283	29.2
	2300-3999 RON	180	18.6
	over 4000 RON	67	6.9

**Table 2.** Descriptive statistics

210

	N	Minimum	Maximum	Mean	Std. Deviation
Overall Happiness	968	3	10	7.85	1.257
Well-being at time of interview	970	1	10	7.66	1.642
Contribution of public space to well- being	965	1	10	8.97	1.542
Age	958	15	77	31.70	13.721
Years of Study	930	5	32	14.48	2.920
Number of Children	967	0	5	.54	.885
Monthly willingness to pay for art	969	.00	1000.00	39.8483	66.55485
Willingness to pay if arts quota changes	968	.00	2400.00	58.2335	129.90782

In our sample there is a slightly higher representation of those exposed directly to street art than those without a mural decoration in the background. That is part of the experimental design rather than a general fact in the urban environment. We have intended to undertake interviews in alternative locations with otherwise similar characteristics over the same



#### HARDING, L. (2019).

Is street art good or bad for you?

period of time. That should allow us to observe the variation of people's preferences for public art with direct exposure to it, all else being equal. There might appear a slight bias in the inclination to respond to our survey by those approached for interviews, as they are happier to talk about art and culture in the presence of street art. That gives us a higher number of respondents with mural artwork in the background; yet we still have a good balance of answers recorded in both types of location, including 430 responses without visible street art.

The sample has as well a somewhat higher number of female than male respondents, with a 53.5 to 46.5 split. The reported income levels cluster around the median earnings in Romania, but we also have a relatively higher incidence of income levels reported as under the median. This could be due to a larger number of interviews being recorded around the university campus hosting prominent street art, and with students generally relying on money from parents or part-time jobs. However, research teams have endeavoured to include a variety of demographic groups, and the sample covered a good range of occupations. Though we have not reported here specific occupational statistics, some of our alternative estimations tried to control for the student status of respondents, with no significant differences in results.

One observation to further note in table 1 is that the variable on attendance of public cultural activities shows that well under half of our respondents (i.e. 36.4%) have participated in any such activities over the preceding year. Generally, participation in arts and culture is low in Romania compared to other European countries. This is often linked to accessibility of cultural objectives and events in the local area, rather than to the affordability of artistic events expected to act as a barrier to consumption in a country with relatively low-income levels. (European Commission, 2013).<sup>1</sup>

In table 2 descriptive statistics also show that the reported life satisfaction at the time of the interviews is much in line with general levels of happiness observed in more advanced European economies. The average recorded for personal satisfaction in the sample is over 7.5 on a scale from 1 to 10, where 1 is the lowest and 10 the highest level of momentary happiness. This relatively high level of well-being has been further recorded in the survey under a more generic question, on overall happiness. As such, the lower income potential of the population in Romania seems to have relatively little impact on the ability to enjoy life, as often linked with the inclination of consuming artistic goods. Finally, it emerges in this survey that people consider their general well-being to be strongly influenced by the

\_

211

<sup>&</sup>lt;sup>1</sup> Since our survey took place, the city of Timisoara has entered the competition for European Cultural Capital in 2021, enhancing access to various forms of public culture.

HARDING, L. (2019).
Is street art good or bad for you?



quality of the urban environment, rating the significance of the public space for individual well-being at an average of 8.97. This indicator has been once again measured on a scale from 1 to 10, with 10 representing the highest possible importance attached to the urban space.

The demographic indicators that we note here are the average years of education in our sample, which are rather high at 14.48 years, while respondents have on average less than one child. The latter might reflect the low birth rate and declining population trend of Romania during transition, but both indicators are again consistent with a relatively high number of students in the sample.

Finally, we note here the relatively higher willingness to pay towards the arts and culture in our sample than the presented RON 24 cited from public statistics - which is not unusual in contingent valuation studies. What remains still of interest is how the preference for contribution is affected by a rephrasing of the questions. As such, people are happy to pay on average a RON 39.84, above the current status quo, where they are faced with a (though of course, still hypothetical) possibility to have their taxes raised, and a considerably higher RON 58.23 where their total contributions would be kept constant, with a proportional reallocation of public spending towards culture.

## 5. Some evidence on the contribution of public arts and culture to well-being

This section phrases the significance of arts and culture in terms of its contribution to individual well-being, before going into a more standard approach on the valuation of public art with respect to a quantified willingness to pay. As such, we have asked our respondents to provide an overview of their general level of happiness which we have linked below to their stated participation and consumption of publicly subsidies culture. Figure 1 indicates a normal distribution of the level of happiness in the population, but with a stronger inclination for those noting their well-being to be good, very good or extremely good where they were involved in cultural activities over the previous year. While there is no clear indication here of whether general well-being influences an appreciation of culture, or rather that the arts and culture have the potential to raise general well-being, there remains a clear positive association between the two indicators in our sample - as in most earlier research discussed on culture and happiness.

Based on the t-test for the mean value of well-being for those who attended cultural activities (mean 7.72) versus those who have not been involved in these over the preceding year (mean 7.93) we get a statistically significant difference at 1% level between the two groups. When we replicate the same test using the variable on momentary life satisfaction

# Timisoara Journal TJE,B of Economics and Business

#### HARDING, L. (2019).

Is street art good or bad for you?

rather than general happiness, there is a much smaller difference for those exposed to cultural activities over the previous year and statistically significant only at 10% level.

We also tested the difference in happiness for those encountering street art against those who are not exposed to it, and there is no statistical difference between the two groups. This gives some support to the proposition that happier individuals enjoy the arts, rather than the other way around, with a one-off visualisation of art as a public good making little difference to well-being. The observation also supports the idea of a 'skilled consumption' being involved in the arts, needing a more sustained and conscious exposure, especially with reference to novelty or even controversial public goods of which street art is an example. In fact, in the initial stages of our interviews when their own well-being was estimated by respondents, we did not yet point out to them the works of street art, otherwise obvious (or not) in the background. To bring such work into the consciousness of our respondents, we have designed the willingness to pay questions to explicitly refer to the public work of art as well. The valuation of public art and culture in this framework will attempted in this framework by the discussion in the next section.

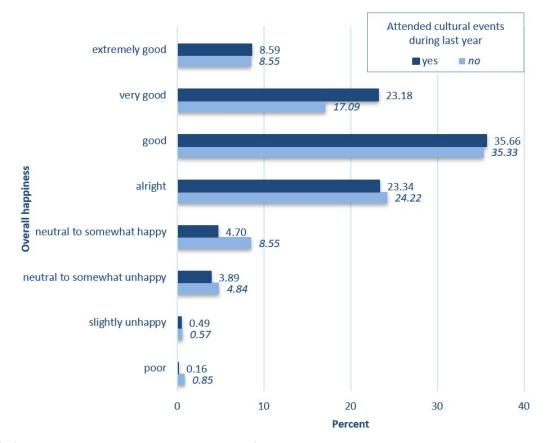


Figure 1. General happiness and the consumption of public culture

213

Timisoara Journal TJE<sub>e</sub>B

of Economics and Business

**HARDING, L. (2019).**Is street art good or bad for you?

### 6. Evidence towards the public evaluation of street art

#### 6.1 Willingness to pay for street art

To start with, Figure 2 records the incidence of various amounts that people stated as their preference for individual contributions towards specific work of street art, whereas this was either visible or just hypothetical.

As people have been shown to change their preferences when they reflect on the value of a public good as directly linked to their own contribution or more generally from public funds, we have reiterated the question asking respondents how much authorities should pay towards a piece of public art. Having been given six options for their own contribution, through taxation, individuals tended to prefer the slightly lower amounts. What is interesting however in this case is the fact that very few respondents (about 10%) considered that no contribution should be made towards street art. While the willingness to pay setting did not allow for a negative value to be attached by the public to potentially controversial street art, we can consider that those preferring a zero contribution would possibly dislike such artwork and in fact attach a negative value to individual murals as well.

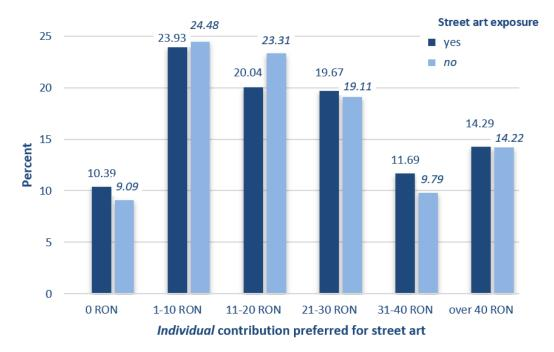


Figure 2. Preference for individual support to street art

# Timisoara Journal TJE B of Economics and Business

#### HARDING, L. (2019).

Is street art good or bad for you?

Beyond this observation, a disassociation appears between individual contributions and public contributions preferred towards street art. Figure 3 records the willingness to pay indirectly, through government spending, showing perhaps the more general preference for artistic goods, beyond what is usually captured in the price to be paid by the individual. As such, we note the estimated value of public spending towards a piece of street art, with answers being more normally distributed and with a median around the same value as median income. People might hence perceive that artists should be paid towards their public artwork a fair amount, comparable to other earnings in the economy of reference. Yet, the preference is for such payments to originate from some abstract public entity rather than linking this value with their own contributions to the public good.

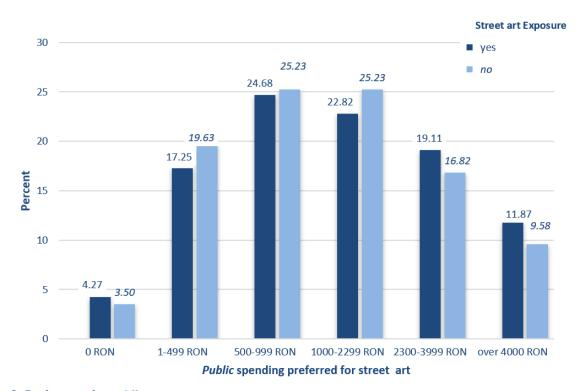


Figure 3. Preference for public support to street art

215

What is also interesting in this estimation is that the frequency of responses indicating a zero support or perhaps a negative value of controversial street art has declined even further, to less than 5% of all respondents. Instead, many more in our sample prefer to pay more than the value of average monthly earnings towards the work of street artist, albeit, from public funds.

Timisoara Journal TJE<sub>&</sub>B

of Economics and Business

HARDING, L. (2019).
Is street art good or bad for you?

#### 6.2 Estimating differences in Public Support for Art, depending on exposure to Street Art

Below we report some further statistics on the more general appreciation of art and culture, as revealed through the willingness to pay differentiated by whether are exposed in the background to street art of not. The average amount to be paid is considerably higher for those who had the work of public artists in their visual area, compared to respondents in a neutral location, even in circumstances where individual well-being seemed not to have been influenced by the display of artwork. This difference is statistically significant at under 5%, providing strong evidence that the economic value attached to art and culture is significantly higher where people are directly exposed to public art, and independent on their mood or general level of happiness. Our results are summarised in table 3 below.

Table 3. Mean willingness to pay for public culture

	Number of respondents	Monthly willingness to pay for art in RON
Not directly exposed to street art	430	35.13 RON
Exposed directly to street art	539	43.61 RON

The p-value for the t-test of the difference in the two means is just below 0.049, supporting our conclusion that those exposed to public art are willing to contribute more tax towards culture.

#### 6.3 The value of arts and culture based on demographics

We are looking next at the overall support in the population for cultural activities, differentiating by whether individuals attended public cultural events over the previous year. We considered at first demographic variables alone, to get an overall picture on engagement with the arts by various categories as given by the variables reported in table 4. We make a distinction between natives of the city in which the survey is implemented, and those born outside of the local area of reference. The involvement in cultural events (including the attendance of concerts, galleries, exhibitions, etc.) can inform our understanding of the predominant characteristics of the beneficiaries of public arts events, and whether these are locally consumed or rather make a city potentially more attractive through the promotion of public culture. The results in table 2 are based on a logistic regression, for which we report the independent variables' coefficients, standard errors and the p-value for the significance tests.

Timisoara Journal TJE,B of Economics and Business

#### HARDING, L. (2019).

Is street art good or bad for you?

Table 4. Effects of demographic characteristics on attending public cultural activities

Demographic variables influencing attendance	Coefficient	Standard error	p-value
Age	171	.038	.000
Age Square	.002	.000	.000
Gender	195	.145	.180
NrChild	083	.116	.477
Studies	.242	.032	.000
Local	.280	.137	.040
Constant	.084	.591	.887

While such a specification explains only part of the variation in attendance of artistic events, we observe a few significant results that merit further consideration. With an increase in age individuals initially attend less cultural events, but the relationship is reversing for the older population. Age has a relatively high negative impact, significant at 5% level, while age square has a smaller positive impact reversing this effect, at a 1% level of statistical significance.

Being a native of the city impacts most on involvement in cultural activities, at a 5% level of significance and showing the importance of the arts for the local population in particular. Given that locals are 28% more likely to have attended a public cultural event in the previous year, it is well possible that this is a reflection of the availability of such goods in the urban environment. Further implications for the general benefit of promoting a 'creative city' can be sought, whereas public spending towards cultural activities is best focussed on the long-term and primary beneficiaries of such investment, the active population in the city, valuing the arts and culture beyond any short-term tourist attraction.

In the same way as being a native of the city increases cultural involvement, having one more year of study also consistently increases the propensity to attend cultural events, this time at 1% significance level. This also underlines the relevance of investing in public arts, in particular for the attraction of a skilled urban population, or a broader 'creative class'.

#### 6.4 Income, education and the support of culture and innovative art forms (e.g. street art)

In this section we explicitly introduce the economic dimension in the valuation of culture, by analysing the financial contribution that people are willing to make towards public art. We are controlling at this step for the level of income of our respondents along with demographic characteristics, to disentangle the capacity to pay from other motivations in the support people state towards culture. Table 5 provides in this sense OLS results using a specification where contribution to art from taxes allows for a reallocation of public



#### HARDING, L. (2019).

Is street art good or bad for you?

spending. A similar regression was run with the variable on spending preferences where individual taxes would increase, with little difference in results.

Again, the results strongly support that education is the one most significant characteristic that increases support by individuals for the arts. Additionally, we see that having more children matters in the willingness to fund the arts and culture. With each child respondents are prepared to pay an additional RON 13.93 towards subsidising culture. Both children and education have an impact at 5% significance level on the support of public forms of culture.

Table 5. A valuation of public art and culture through individual willingness to pay

Regression results on willingness to pay towards public culture	Coefficient	Standard error	t-statistic
(Constant)	-21.022	33.277	632
Age	.840	2.013	.417
Age 2	016	.023	687
Gender	3.169	7.629	.415
Number of Children	13.938	5.964	2.337
Years of Study	3.521	1.559	2.258
In town of birth	-5.407	7.621	710
Gross Monthly income	4.152	4.196	.990

Next, we have also considered the support people indicate for street art, as a specific and new form of public art. We have undertaken a regression analysis separately for those exposed to street art and those not seeing street art during the interviews for our survey. The results presented in table 6 and 7 are from OLS regressions. While not shown, we have replicated the overall findings in ordered logit regressions that take into account levels in the willingness to pay variable towards estimating the value of street art.

First, we observe how individual incomes make a difference in how much the public is willing to pay in support for this form of urban art, with higher incomes meaning higher contributions. The result is significant at the 5% level. From tables 6 and 7 we can also see that higher income contributes to the willingness to pay towards public art, indifferent of whether respondents are encountering this directly or not. Additionally, age has seized to be of any relevance towards how people view public art.

In the estimations focussing on street art valuation we note for the first time that the inclination of those with extra years of schooling to contribute more towards public art is weak. In fact, where street art is not visible to respondents directly, the support for public art linked to education is not significant even at the 10% level. Yet, when street art is pointed out to respondents directly, their support for the public art becomes once more

219



#### HARDING, L. (2019).

Is street art good or bad for you?

positively correlated with education, with the result strongly statistically significant at the 1% level.

Table 6. Willingness to pay for street art where this is visible

Own contribution where individuals HAVE been exposed to street art	Coefficient	Standard error	p-value
(Constant)	1.423	.592	2.406
Age	054	.034	-1.577
Age 2	.000	.000	.800
Gender	004	.132	034
Number of Children	045	.098	456
Years of Study	.119	.026	4.651
In town of birth	.130	.134	.967
Gross Monthly income	.210	.075	2.805
R-Squared	.14		

Table 7. Willingness to pay for street art where this is a hypothetical option

Own contribution where individuals have NOT been exposed to street art	Coefficient	Standard error	p-value
(Constant)	1.922	.581	3.309
Age	002	.038	041
Age 2	.000	.000	283
Gender	.111	.136	.816
Number of Children	.028	.116	.241
Years of Study	.045	.031	1.481
In town of birth	445	.132	-3.365
Gross Monthly income	.137	.073	1.893
R-Squared	0.07		

In sum, education loses its strength of explanation for higher willingness to pay for what makes a hypothetical public good when respondents are not faced directly with the public art form under discussion. It is possible that we are dealing with a learning process requiring exposure to such new, public goods; visibility of street art enhances the appreciation of this form of art to the skilled, or more educated consumer and in spite of its initially controversial character in the collective mind. Given our experimental setting with exposure to street art as a form of public good we would conclude that those more open to learning about new or controversial goods are responding positively when encountering such goods directly and even where their initial attitude is no different to the rest of the population before being exposed to the new public good.

HARDING, L. (2019).

Is street art good or bad for you?

#### 6.5 Main reasons given for supporting the arts and culture, by socio-economic categories

Here we distinguish between the relevance of a few broad reasons for which the public in our survey expressed their support for public arts and culture. These reasons are aligned with the externalities of artistic output as a public good and reflect the non-user value dimension of the arts discussed earlier in this paper. The areas highlighted as most important in the public view can be interpreted as well as priorities to be pursued by cultural policy, and to be associated with various categories of beneficiaries. A distinction will be made in this sense between categories of beneficiaries of cultural goods, by the links they have to the city, and their broad socio-economic traits.

We report in figure 4 what mattered most to all those covered by our survey. As the bar chart suggests, creativity and innovation is most frequently identified as the primary benefit of arts and culture as a public good. About 40% of respondents overall and even a higher proportion of those native to the city saw the impulse to creativity as being most relevant. Values such as the reputation of a place, linked to cultural identity and prestige derived for a place from its support of culture are seen less relevant, though still being cited by a bit over 20% of those native to the city.

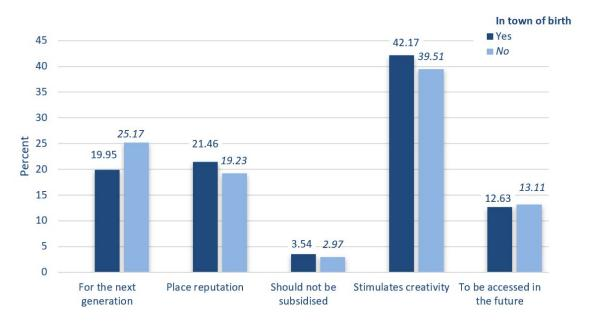


Figure 4. Reason for supporting art and culture, by origin of respondent

Note that the strength of our central empirical finding on creativity has been increased by reshuffling the order of options suggested by interviewers as the main reason why people

221

# Timisoara Journal TJE<sub>e</sub>B of Economics and Business

HARDING, L. (2019).

Is street art good or bad for you?

believe art and culture should be supported from public funds. The potential to enhance creativity emerges as the most important dimension to be encouraged through public cultural policies. Beyond the specific perceptions about cultural goods, creativity is also seen in urban studies as a priority for cities that wish to grow based on a skilled workforce capable to drive innovate industries. The argument for public support of the cultural sector can thus be linked with its ability to create the right environment towards the creative city and promoting urban economic development.

Finally, we observe the preferences for arts and culture support by socio-economic groups, in table 8. Note in this sense that students, employees and the self-employed value creativity more than other groups captured by the survey. People prioritise the values derived from the arts in line with their age profile or their main concerns. For example, pensioners or homemakers care most about the value of arts and culture through their contribution to future generations, or for the heritage dimension of public art. An inclusive arts policy would wish to account for all socio-economic categories and their distinctive priorities. Yet, where creativity remains the main aspect of culture valued by the economically active population it can justify public spending on arts and culture as an investment in innovation capacity for those directly involved in building a dynamic, creative economy.

Table 8. Main reason for supporting the Arts and Culture, by occupational categories

	Student	Employee	Unemployed	Self-Employed	Pensioner	Homemaker	ALL
For the next generation	16.9%	24.6%	28.6%	23.7%	41.1%	27.8%	23.1%
Place reputation	23.4%	18.8%	14.3%	18.6%	13.7%	27.8%	20.2%
Should not be subsidised	2.5%	2.9%	21.4%	3.4%	4.1%	5.6%	3.2%
Stimulates creativity	44.2%	40.1%	28.6%	45.8%	28.8%	16.7%	40.5%
To be accessed in the future	12.7%	13.5%	7.1%	8.5%	12.3%	22.2%	12.9%
Total	100.0%	100.0%	100.0%	100.0%	100.0%	100.0%	100.0%

### 7. Summary of findings and conclusion

To conclude, our study has contributed to the economic valuation of art and culture as public goods, using new manifestations of potentially controversial street art, in an urban setting. We have attempted an empirical evaluation based on a willingness to pay study, using as reference points the reactions of the public to street art in an urban economy with

222

**HARDING, L. (2019).**Is street art good or bad for you?



developing cultural forms and public spaces. We have thereby gone beyond the restrictive framework of the 'joyless economy' - for which we have had an early warning from Scitovsky (1976). We explored the challenges surrounding novelty for consumers. We questioned the characteristics of 'skilled consumers' who accept new public goods, including what might be labelled as controversial public art. Street art is a good candidate for such an exploration, both due to its novelty as a public good, and the controversy in which it has been conceived, starting with the graffiti movement. Nowadays, street art festivals proliferate around the world and are engaged as a means to drive urban creativity and stimulate innovative economic activity. It is in this sense that our specific research findings are framed below. We thereby observed how:

- Those who attend public cultural events are generally happier, with arts and well-being reinforcing each other in a sign of prosperity that goes beyond achieved income levels.
- People exposed to street art even subconsciously are prepared to pay some 20% more towards the arts and culture than those outside the visual range of such public art.
- New art forms in the shape of street art commands in over 90% of the population a positive valuation. People are more often willing to pay higher amounts towards a piece of public art if they are directly presented with street art, rather than talking about public art as a hypothetical good. There is a learning process involved in novelty goods, which might particularly capture the imagination of the better skilled, driving them to promote innovation.
- Education is shown once more to be a strong determinant of higher attendance of traditional forms of subsidised cultural events, leaving space for new forms of public art to be more inclusive and accessible for everyone. Street art is freely and indiscriminately available to all. Yet, when brought to the attention of the public and presented explicitly to surveyed individuals, only the better educated showed a learning process and attached to it higher monetary value on visual impact.
- Being a native of the city increases the probability of an individual to attend cultural
  activities by 28%, but we observe that people value the arts and culture primarily for their
  potential to stimulate creativity. Especially amongst the self-employed, employed, but also
  amongst students, the creativity that cultural goods support in everyone is seen as the main
  reason for subsidising public art.

As such, cultural policy would be very well aligned with economic policy in a dynamic urban economy. Investing in arts and culture can stimulate further economic growth through a creative environment for the active, skilled population, as the driving force behind creative cities. A new potential dimension of policy has emerged here, too. It underlines the need to educate the public about all forms and manifestation of public culture, including the freely available street art. As a 'controversial good' this can generate mixed externalities, dislikes and likes alike. Yet the variety of these perspectives is valuable in itself. Hence, we can see the significance of using street art to foster a more open-minded and innovative public

# Timisoara Journal TJE<sub>&</sub>B of Economics and Business

#### HARDING, L. (2019).

Is street art good or bad for you?

perspective. This can be celebrated and linked into education initiatives in a city that cultivates skilful consumers along with a tolerant public, ready for new ideas and a community prepared to innovate.

Further research might query next the way in which exposure to the arts in the public space can drive productivity at study or at work. We hence consider next to explore how inward mobility of skilled workers and students is shaped by the urban environment. This includes an exploration of the potential of street art to stimulate young people's engagement with the city and its creative development. Finally, we wish to explore in a dialogue between economics and the arts how some old industrial sites are being transformed by street art, beyond the rehabilitation of old city centers and creative quarters where artists have begun their trade.

#### **Acknowledgements:**

This research project benefitted from the financial support of the University of East Anglia (UEA), Norwich and a team of field researchers from the West University of Timisoara (UVT), with direct support by the ECREB centre. We wish to thank in particular Dr. Corina Nani for her thorough documentation on street art in the city and for providing a colourful background to our research. Her expertise was essential in our selection of reference pieces of street art, of similar artistic value.

#### References

- Arrow, K., R. Solow, P. Portnoy, E. Leamer, R. Radner, and H. Schuman. (1993) 'Report of the NOAA Panel on Contingent Valuation.' *Federal Register 58*, 4601-4614. Available at: http://citeseerx.ist.psu.edu/viewdoc/download?doi=10.1.1.129.2114&rep=rep1&t ype=pdf
- Ateca-Amestoy, V., Gerstenblüth, M., Mussio, I., & Rossi, M. (2014). 'How do Cultural Activities Influence Happiness? The Relation Between Self-Reported Well-Being and Leisure.' *Department of Economics Working Papers, dECON 06*/14. Available at: https://ideas.repec.org/p/ude/wpaper/0614.html
- Bianchi, M. (2002).' Novelty, preferences, and fashion: when goods are unsettling.' Journal of *Economic Behavior & Organization 47*(1), 1-18.
- Brooks, A. (2008). 'The Public Value of Controversial Art. The Case of the Sensation Exhibition' In M. Hutter & C. D. Throsby (eds). Beyond price: value in culture, economics, and the arts (Murphy Institute studies in political economy). Cambridge: Cambridge University Press, 270-282.
- Bryson, A., & MacKerron, G. (2016). 'Are You Happy While You Work?' *The Economic Journal*, January, doi:10.1111/ecoj.12269.

224

# Timisoara Journal TJE<sub>e</sub>B of Economics and Business

#### HARDING, L. (2019).

Is street art good or bad for you?

- Dolan, P., Peasgood, T., & White, M. (2008). 'Do we really know what makes us happy? A review of the economic literature on the factors associated with subjective well-being'. *Journal of Economic Psychology*, 29(1), 94–122.
- European Commission (2013). 'Cultural access and participation'. Special Eurobarometer 399. Accessible at: http://ec.europa.eu/public\_opinion/archives/ebs/ebs\_399\_en. pdf.
- Florida, R. (2012). The rise of the creative class: revisited. New York: Basic Books
- Frey, B. (2003). Arts & Economics. Analysis & Cultural Policy. 2<sup>nd</sup> ed. Springer-Verlag: Berlin, Heidelberg.
- McAuliffe, C. (2012). GRAFFITI OR STREET ART? NEGOTIATING THE MORAL GEOGRAPHIES OF THE CREATIVE CITY. *Journal of Urban Affairs*, 34(2), 189-20.
- Perloff, H. S. (1979). 'Using the arts to improve life in the city'. *Journal of Cultural Economics*, 3(2), 1-21
- Rushton, M. (2000). 'Public Funding of Controversial Art'. *Journal of Cultural Economics*, 24(4), 267-282.
- Visconti, L. M., Sherry Jr, J. F., Borghini, S., & Anderson, L. (2010). 'Street Art, Sweet Art? Reclaiming the "Public" in Public Place.' *Journal of Consumer Research*, 37(3), 511-529.
- Scitovsky, T. (1976) The joyless economy: an inquiry into human satisfaction and consumer dissatisfaction. New York, London (etc.): Oxford University Press.
- Throsby, C. D. (2001). Economics and culture. Cambridge: Cambridge University Press.
- Throsby CD, Withers GA. (1986). 'Strategic bias and demand for public goods. Theory and an application to the arts'. *Journal of Public Economics* 31:307-27.
- Wheatley, D., & Bickerton, C. (2016). 'Subjective well-being and engagement in arts, culture and sport'. *Journal of Cultural Economics*, 1-23, doi:10.1007/s10824-016-9270-0.
- Zukin, S., & Braslow, L. (2011). 'The life cycle of New York's creative districts: Reflections on the unanticipated consequences of unplanned cultural zones.' *City, Culture and Society, 2*(3), 131-140.

# Timisoara Journal TJE,B of Economics and Business

#### HARDING, L. (2019).

Is street art good or bad for you?

#### **APPENDIX**

#### Variables definition and content

#### Location of interview:

In front of a work of street art (1), In front of a neutral background, with no visible street art (0).

Gender:

Male (1), Female (0)

Happiness level time of interview:

Scale from 1 to 10 (where 1 is extremely bad and 10 is excellent)

General Life satisfaction:

Scale from 1 to 10 (where 1 is extremely bad and 10 is excellent)

Age:

In years.

Affinity to the city of reference:

If respondent is in her city of birth (1), if not in the city of birth (0)

#### Main Occupations:

Student, Employee, Unemployed, Self-Employed, Pensioner, Homemaker.

Alternative dummies have been used, with the status of student as (1) and non-student (0).

#### **Education:**

225

Stated years of education completed to date of interviews.

#### Gross monthly income:

This would include pocket money for students.

The following income brackets can be chosen by respondents: 0-499 RON; 500-1000 RON; 1000-2300 RON; 2300-4000 RON; over 4000 RON.

#### Attendance of Public Cultural Events:

The variable records whether individuals attended a set of public cultural or artistic events within the last 12 months including: theatre, classical concerts, ballet, museums or historical sites, arts exhibitions or opera, all of which are typically subsidised by governments.

If any of these events were attended the variable is (1), and if no public culture events were attended it is (0).

#### Reason for public support to art and culture:

Documents the main reason for which respondents believe that cultural activities should be subsidised. The options given are as follows, and draw on the non-user value dimensions of art summarised by Frey (2003):

#### HARDING, L. (2019).

Is street art good or bad for you?



'Art should not be subsidised',

'We can access them in the future',

'These are values for future generations',

'Culture is raising the reputation of a place',

'Arts and culture stimulate creativity'.

Willingness to pay for subsidising public culture:

Two related variables look into the amount respondents are willing to contribute through taxation towards the public arts and culture, in RON. The question has two options, as discussed in reference to Throsby and Withers (1986). We asked respondents:

'Indifferent whether you have been at any cultural or artistic event, what sum would you be happy to contribute monthly towards the support of arts and culture through public funds:

- a) If the tax you pay would change from the current level, so that your stated sum would become what you effectively paid instead. (in RON)
- b) Now suppose that indifferent of the sum that you would be happy to pay monthly from general taxes, your own effective tax would not change from the current level. In turn, the proportion dedicated to art and culture from your total tax bill would be changed to accommodate your preferred sum. What sum would you be happy to have allocated to arts and culture from your taxes under this new scenario? (In RON)'

#### Willingness to pay towards street art:

The two related variables look into the amount respondents are willing to contribute through taxation towards the public arts and culture, in a similar way as in the case of the general contribution to public arts and culture.

However, this time a few payment options were suggested by us, falling within the brackets given below. These restricted options arose as a consequence of our pilot project trials, whereas respondents found it hard to relate to a potential price for a specific work of public art.

The question varied slightly between those who were directly exposed to a piece of street art and those who were given a hypothetical choice to have a mural painted on a grey urban background.

We presented the following options for *individual payments towards a city mural decoration*:

0 RON; 1-10 RON; 11-20 RON; 21-30 RON; 31-40 RON; over 40 RON

We present the following options for a total payment towards a city mural decoration, through government spending:

0 RON; 0-499 RON; 500-1000 RON; 1000-2300 RON; 2300-4000 RON; over 4000 RON

Urban environment significance to individual well-being:

This variable assesses on a Likert scale the significance attached by respondents to the aesthetic quality of their city environment, towards their individual well-being (happiness). Scale from 1 to 10 (where 1 is not important at all and 10 is extremely important).