Journal of Food Protection, Vol. 82, No. 11, 2019, Pages 1950–1958 https://doi.org/10.4315/0362-028X.JFP-19-014 Copyright ©, International Association for Food Protection

Review

Outbreaks of Shiga Toxin–Producing *Escherichia coli* Linked to Sprouted Seeds, Salad, and Leafy Greens: A Systematic Review

ERICA KINTZ,^{1,2} LISA BYRNE,³ CLAIRE JENKINS,³ NOEL McCARTHY,^{2,4,5} ROBERTO VIVANCOS,^{2,3,6} and PAUL HUNTER^{2,7*}

¹Norwich Medical School, University of East Anglia, Norwich, Norfolk NR4 7TJ, UK (ORCID: https://orcid.org/0000-0002-6829-5701 [E.K.]); ²NIHR Health Protection Research Unit in Gastrointestinal Infections, UK; ³National Infection Service, Public Health England, London NW9 5EQ, UK; ⁴Department of Zoology, University of Oxford, UK; ⁵Warwick Medical School, University of Warwick, Coventry CV4 7AL, UK; ⁶NIHR Health Protection Research Unit in Emerging and Zoonotic Infections, UK; and ⁷Department of Environmental Health, Tshwane University of Technology, Private Bag X680, Pretoria 0001, South Africa

MS 19-014: Received 11 January 2019/Accepted 16 July 2019/Published Online 22 October 2019

ABSTRACT

Shiga toxin-producing Escherichia coli (STEC) outbreaks involving ready-to-eat salad products have been described in the scientific literature since 1995. These products typically do not undergo a definitive control step such as cooking to eliminate pathogens. To reduce the number of STEC infections from salad products, efforts will need to focus on preventing and reducing contamination throughout the food chain. We performed a systematic review of STEC outbreaks involving sprouted seeds, salad, or leafy green products to determine whether there were recurrent features, such as availability of microbiological evidence or identification of the contamination event, which may inform future investigations and prevention and control strategies. Thirty-five STEC outbreaks linked to contaminated leafy greens were identified for inclusion. The outbreaks occurred from 1995 to 2018 and ranged from 8 to more than 8,500 cases. Detection of STEC in the food product was rare (4 of 35 outbreaks). For the remaining outbreaks, the determination of leafy greens as the source of the outbreak mainly relied on analytical epidemiology (20 of 35) or descriptive evidence (11 of 35). The traceback investigation in 21 of 32 outbreaks was not able to identify possible routes leading to where the STEC bacteria came from or how the leaves were contaminated. Investigations in eight outbreaks found poor practice during processing that may have contributed to the outbreak, such as insufficient postharvest disinfection of the product. Six outbreak investigations were able to identify the outbreak strain in animal feces near the growing fields; two of these were also able to find it in irrigation water on the farms, providing a likely route of contamination. These results highlight the limitations of relying on microbiological confirmation as a basis to initiate investigations of upstream production to understand the source of contamination. This review also demonstrates the importance of, and difficulties associated with, food-chain traceback studies to inform control measures and future prevention.

HIGHLIGHTS

- Systematic review identified 35 STEC outbreaks linked to contaminated leafy greens.
- Most (20 of 35) outbreaks relied on epidemiological evidence to identify leafy greens.
- In 21 of 35 studies, no evidence was found for how original contamination occurred.
- In 11 studies, water was identified as the probable vector in the contaminating product.
- Only two studies were able to identify the likely source and route of contamination.

Key words: Epidemiology; Foodborne outbreaks; Food contamination; Public health; Shiga toxin-producing *Escherichia coli*; Sprouts

Shiga toxin–producing *Escherichia coli* (STEC) causes gastrointestinal infections characterized by bloody diarrhea. Shiga toxins that enter the bloodstream can lead to hemolytic uremic syndrome (HUS), a serious complication of STEC infection that damages the kidneys and can lead to longer-term sequelae (11). HUS most often affects children and is the leading cause of acute renal failure in children in the United Kingdom and elsewhere (47). Given the severity of STEC infection and the potential for complications, STEC remains a pathogen undergoing public health research in an effort to reduce the number of infections.

The first documented outbreak of STEC O157:H7 occurred in 1982 and resulted from contaminated hamburgers from an American fast-food restaurant (49), leading to the nickname "burger bug" (75). Over the last 20 years, control measures that have been implemented to reduce infections from contaminated meat products include adequate cooking, ground beef irradiation, and industry

^{*} Author for correspondence. Tel: 01603 591004; Fax: 01603 593752; E-mail: paul.hunter@uea.ac.uk.

practices to reduce contamination both at slaughter and at retail sources (2, 60, 73, 74). Meanwhile, other food vehicles, including raw dairy products, leafy greens, and raw vegetables, have been implicated in outbreaks of STEC (9, 10, 38, 46). In the United States, vegetable produce is the most frequent cause of STEC O157:H7 outbreaks after meat (35, 59). In England and Wales, produce has been increasingly reported as the vehicle in STEC outbreaks (2), motivating research to identify the basis for effective control measures.

Several factors may contribute to leafy greens serving as a food vehicle for STEC outbreaks (44). Contamination during production could result from direct spread of animal feces via wildlife or rainwater runoff, particularly if animal reservoirs of STEC, such as cattle, sheep, or deer, are close to where produce is grown (38, 45, 51). During cultivation, produce may also be contaminated by irrigation water sourced from rivers and/or ponds (38). Because of nonhomogeneous distribution of STEC in the environment, cross-contamination during processing is possible if a batch of product from a contaminated field on a farm is mixed with other batches of product. This can increase the extent of consumer exposure to the affected product. Furthermore, low sanitizer concentration in flume and/or wash water can contribute to dissemination of pathogens during processing. These factors, combined with the low infectious dose for STEC infection, less than 100 bacteria (76, 80), increase the chance of an individual ingesting enough bacteria to cause illness. Because these products are often eaten raw and washing may not provide a definitive control measure (65), there is no critical control point for prevention of infection. The lack of control measures at the point of consumption means that effective control measures farther up the food chain are important. Understanding the mechanisms of contamination involved and collating these data are required to inform better control measures. We performed a systematic review to determine whether there are identifiable recurrent features across STEC outbreaks caused by salad leaves, which may inform investigation and control.

MATERIALS AND METHODS

Search strategy. Medline Ovid and Scopus databases were searched with no restriction on year or language of publication up to 7 April 2019. The search strategy was limited to title, abstract, or keyword using the following medical subject heading terms or keywords: ((stec OR ehec OR vtec OR O157 OR shiga-toxin) AND (outbreak) AND (salad OR leaf OR leaves OR produce OR sprout OR seed)). Reference lists from relevant papers were screened for additional eligible articles. For gray literature, "stec salad outbreak" was searched in Google Scholar, and the first 100 hits were reviewed. The Web sites of the Centers for Disease Control and Prevention, the Canadian Public Health Association, the European Centre for Disease Prevention and Control, and the Australian Department of Health were also searched for STEC outbreaks.

Inclusion criteria and data extraction. All references were screened by title and abstract by one of the authors (E.K.). To be considered for inclusion, articles had to describe an outbreak of STEC linked to salad, sprouts, or leaves. Full text of potential studies was then acquired and screened for eligibility. Outbreaks

were excluded if STEC was not a confirmed cause of the illnesses, if no food item was identified as the likely source, if most of the outbreak's epidemiological information (number of cases, onset of symptoms, etc.) was not available, or if no details of the outbreak investigation were provided. For each article, the following information was extracted: location and date of the outbreak, duration of the outbreak, identified food item causing the outbreak, strain of STEC isolated, number of cases and associated hospitalizations, HUS cases and deaths, age range of cases, and gender ratio of cases. If analytical epidemiology studies were performed, the type of study performed, number of controls (if applicable), and odds ratios (or relative risk or hazard ratio) for the identified leafy greens were also extracted. To determine the possible source of contamination, details were recorded on whether a traceback investigation was performed and the extent and results of food and environmental sampling in facilities associated with producing the food item linked to the outbreak. The full details extracted for each outbreak is available in the Supplemental Material.

Levels of evidence. The evidence for the food item associated with the outbreak and the source of the contamination of the food were determined separately. For identification of the food item causing the outbreak, the following criteria were used: suggestive evidence, descriptive results that implicated leafy greens; medium evidence, analytical epidemiological study with significant results that implicated leafy greens; strong evidence, microbiological evidence of STEC in the food item; and very strong evidence, analytical epidemiological evidence, in addition to microbiological evidence.

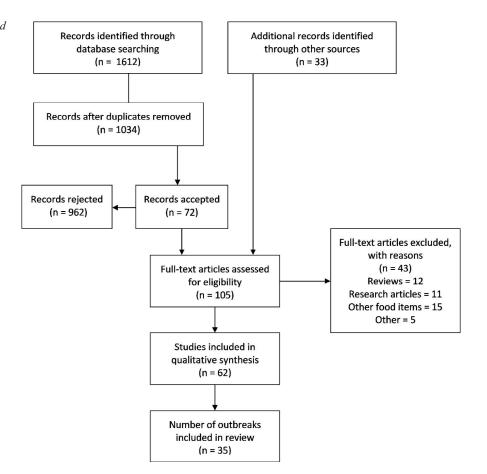
For the identification of where the contamination of the food with STEC may have occurred, the following levels of evidence were used: no evidence, no microbiological evidence or faults in equipment or practice were identified; suggestive evidence, faults in equipment or practice were identified during the investigation; and strong evidence, outbreak strain was identified in water or the environment near the production of leafy greens.

Data synthesis. Data extracted from the studies were collected in a Microsoft Excel spreadsheet. Excel was also used to calculate summary statistics and create graphs. A narrative synthesis approach was taken to summarize the results.

RESULTS

The searches of the databases returned 1,612 articles, a number reduced to 1,034 after deduplication (Fig. 1). The Google Scholar search only returned studies already found in the original search. Thirty-two references were identified by reviewing the bibliography of relevant literature or searching public health Web sites. One outbreak report meeting the inclusion criteria was provided directly by Public Health England. The full text of 105 articles was obtained and screened for eligibility; articles were excluded if they were laboratory-based research or review articles or if the outbreak was caused by a food item other than sprouts, salad, or leafy greens. Based on the full-text screening, 62 articles were selected for inclusion in the final review. In total, 35 outbreaks were described by the articles selected for inclusion from the literature search (Table 1).

Outbreaks attributed to STEC in leafy green products described in this review occurred between July 1995 and October 2018 (Fig. 2). All described outbreaks occurred in



Europe (12 outbreaks), North America (22 outbreaks), or Japan (1 outbreak). For the 33 outbreaks that reported onset dates of illness, the outbreak duration ranged from 4 to 97 days, with a median of 30 days. Seventeen of the outbreaks began from June to September; six outbreaks began during colder winter months (Fig. 3). Twenty-nine outbreaks were caused by STEC serogroup O157.

The size of the outbreaks ranged from 8 cases to more than 8,500 (Fig. 4). The highest number of HUS cases and deaths were recorded for the hybrid STEC enteroaggregative *E. coli* O104:H4 outbreak in Europe in 2011; this outbreak led to 854 cases of HUS and 54 deaths. Outside of this 2011 outbreak, hospitalizations ranged from 0 to 398

(up to 63.75% of overall cases), HUS cases ranged from 0 to 39 (up to 22.28% of cases), and deaths ranged from 0 to 5 (up to 2.22% of cases). The reported median age of cases within the outbreaks ranged from 16 to 65 years, with a mean of 31.6 years. The percentage of cases that were female ranged from 45 to 97\%, with an unweighted mean of 66.4%.

The levels of evidence for identifying the vehicle that caused the outbreak and the mechanism for contamination of product was determined for each outbreak (Table 1). Of the 35 outbreaks, only 4 had a strong or very strong level of evidence associated with determining the food source; 20 had medium levels of evidence, and 11 studies had only

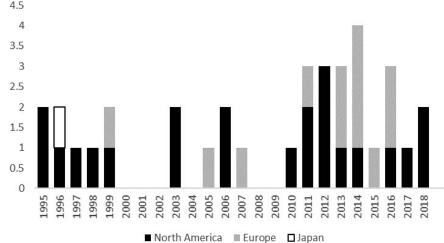


FIGURE 2. Number of STEC outbreaks 4 per year by location.

| | | | | | $SofE^{a}$ | | |
|----------|--------------------------------|------------------------------------|--------------|-----------|--------------------------|----------------------------|--------------------------------------|
| Year | Location | Food item | STEC | Cases | Food ^b | Contamination ^c | Reference(s) |
| 1995 US | SA | Lettuce | O157 | 40 | Medium | Suggestive | 1 |
| 1995 Ca | anada | Iceberg lettuce | O157 | 21 | Medium | Suggestive | 55 |
| 1996 US | SA | Mesclun lettuce | O157 | 61 | Medium | Suggestive | 36 |
| 1996 Jap | pan | Radish sprouts | O157 | 8,500 | Medium | No evidence | 39, 50 |
| 1997 US | SA | Alfalfa sprouts | O157 | 51 | Medium | No evidence | 6, 11 |
| 1998 US | SA | Sprouts | O157 | 8 | Medium | Suggestive | 52 |
| 1999 US | SA | Lettuce | O111:H8 | 55 | Medium | No evidence | 7 |
| 1999 Sw | veden | Lettuce | O157 | 37 | Suggestive | No evidence | 85 |
| 2003 US | SA | Alfalfa sprouts | O157 | 20 | Medium | Suggestive | 27 |
| 2003 US | SA | Bagged mixed salad | O157 | 57 | Medium | Strong | 79 |
| 2005 Sw | veden | Lettuce | O157 | 135 | Medium | Strong | 70, 71 |
| 2006 US | SA | Spinach | O157 | 225 | Very strong | Strong | 14, 15, 32, 34, 37, 54, 64, 86 |
| 2006 US | SA | Lettuce | O157 | 80 | Medium | No evidence | 13, 72 |
| | etherlands and Iceland | Lettuce | O157 | 50 | Medium | No evidence | 29, 30, 66 |
| 2010 US | SA | Romaine lettuce | O145 | 31 | Very strong | Suggestive | 4, 16, 78 |
| 2011 Ge | ermany | Sprouts | O104:H4 | 3,816 | Medium | No evidence | 3, 8, 26, 28, 31, 40, 62, 63, 81, 84 |
| 2011 US | SA | Romaine lettuce | O157 | 58 | Medium | No evidence | 69 |
| 2011 US | SA | Clover sprouts | O26 | 29 | Suggestive | No evidence | 17 |
| 2012 US | SA | Bagged salad | O157 | 16 | Medium | No evidence | 48 |
| 2012 US | SA | Bagged mixed salad | O157 | 33 | Strong | No evidence | 18 |
| 2012 Ca | anada | Shredded lettuce | O157 | 31 | Suggestive | No evidence | 77 |
| 2013 Sw | veden | Salad | O157 | 28 | Medium | No evidence | 25 |
| 2013 UK | K | Watercress | O157 | 22 | Medium | Strong | 38, 45 |
| 2013 US | SA | Salad | 0157 | 33 | Suggestive | No evidence | 19 |
| 2014 US | SA | Clover sprouts | O121 | 19 | Suggestive | Suggestive | 20 |
| 2014 UK | K | Rocket | 0157 | 10 | Suggestive | No evidence | C.J. and L.B., personal |
| | | | | | 22 | | communication |
| 2014 UK | K | Slaw | O157 | 20 | Suggestive | No evidence | 10 |
| 2014 UK | K | Bagged mixed salad | O157 | 102 | Medium | No evidence | 67 |
| 2015 UK | K | Bagged mixed salad | 0157 | 49 | Medium | Strong | 51 |
| 2016 US | | Alfalfa sprouts | O157 | 11 | Suggestive | No evidence | 21 |
| 2016 UK | | Bagged mixed salad | 0157 | 166 | Medium | No evidence | 33 |
| | nland | Rocket | ONT:H11 | 237 | Very strong | No evidence | 41 |
| | SA and Canada | Leafy greens | 0157 | 67 | Suggestive | No evidence | 22, 56 |
| | | | | | | | |
| | | | | | | | |
| | SA and Canada SA and Canada | Romaine lettuce Romaine lettuce | O157 O157 | 218 91 | Suggestive Suggestive | Strong Strong | 23, 57 24, 58 |

^{*a*} SofE, strength of evidence.

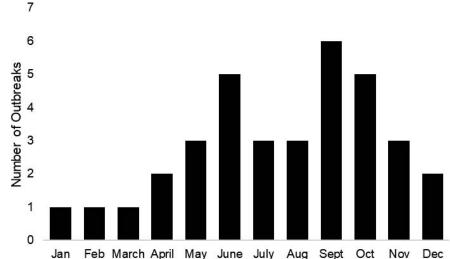
^b Suggestive, only descriptive evidence is available; medium, odds or risk ratio from epidemiological studies supports salad or leaves; strong, microbiological evidence from salad or leaves; very strong, analytical epidemiological evidence and microbiological evidence.

^c No evidence, no evidence of STEC bacteria or faults in growing and/or production were found; suggestive, faults in production that could have contributed to contamination were identified; strong, traceback identified the outbreak strain in animals near farms or within production facilities.

descriptive evidence. The 23 analytical epidemiological studies included a range of 16 to 521 participants (cases plus controls or total cohort). Odds or risk ratios ranged from 1.93 (confidence interval of 1.38 to 2.7) to 100 (confidence interval of 6.47 to undefined) for identifying salad, sprouts, or leafy greens as the source of the outbreak.

Six studies had strong evidence and eight studies suggestive evidence for how the STEC bacteria contaminated the product (Table 1). For the six outbreaks with strong evidence, four studies were able to identify the outbreak strain in irrigation water, providing evidence for the likely contamination route. In the other two studies, the outbreak strain was found in animal feces near the growing fields, alongside detection of the stx_2 gene in the irrigation water or use of untreated irrigation water. Detection of stx is an indicator of the presence of STEC even when there is not conclusive evidence it belonged to the outbreak strain. For the eight outbreaks with suggestive evidence, five studies recorded either floods on the growing fields or noted a failure to adhere to disinfection protocols. Most studies (22) did not identify a possible route of contamination; in 17 of these outbreaks, investigators did not find faults in either the growing fields or the processing facilities that might indicate where contamination had occurred.

In an effort to determine why so few outbreaks were able to identify the method of contamination, the investi-



gations performed for each outbreak were recorded (Table 2). Traceback investigations were initiated in 32 outbreaks. Twenty-five of the 35 outbreaks included sampling of the suspected food products. Only 17 outbreak investigations included food and environmental sampling, including water, at either the growing fields or production facility. Eight outbreak investigations included the sampling of animal feces near the growing fields, while five investigations collected stool samples from employees working at either production facilities or as kitchen staff.

DISCUSSION

This article describes 35 outbreaks caused by STEC contamination of sprouted or leafy green products. There was variation among the outbreaks in terms of duration and number of cases. The outbreak strain was detected within the salad product in only 4 outbreaks despite testing being carried out in 25 of the outbreaks reviewed. This may be because of the short shelf life of the product, intermittent contamination, or levels of contamination below the detectable limits of the test (38). However, for most outbreaks (23 of 35), investigators were able to perform analytical epidemiology studies that implicated leafy greens as the vehicle in the outbreak. This suggests that requiring

microbiological evidence for initiating recall of leafy greens identified as a likely vehicle by epidemiological studies could lead to an increase in the length of time of the outbreak and thus the number of people potentially falling ill. As for determining how the contamination of the product occurred, only 14 of the 35 outbreaks were able to identify possible routes or identify faults in the processing or handling of the produce that likely contributed to the contamination. In 11 of these 14 studies, water was somehow involved in the contamination process, whether it was contamination in the fields during growth or during washing and disinfection of the seeds or produce. In only two of the outbreaks was evidence of STEC found in both animals near the growing fields, serving as the source, and irrigation water, serving as the likely route of contamination. For most outbreaks (21 of 35), no production faults or source of the STEC contamination was identified, even though 32 studies initiated a traceback investigation. It is likely that contamination of fresh produce occurs following a sequence of both natural events, such as flooding, and potentially preventable events, such as lack of biosecurity on the farm and animal ingress, irrigation using pond or river water, and failures in the manufacturing process.

A review investigated the sources of sporadic STEC infections (42). Only 2 (8.3%) of the 24 studies that

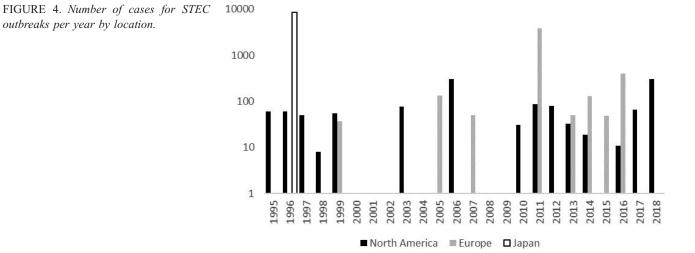


TABLE 2. Investigations performed to help identify sources of contamination in STEC outbreaks attributed to sprouts, salad, and leafy green products

| Investigation performed | No. of outbreaks performing |
|--|-----------------------------|
| Traceback through supply chain | 32 |
| Sampling of food products | 25 |
| Sampling of environment or water at either | |
| farm or production facility | 17 |
| Sampling of animal feces around farms | 8 |
| Stool samples from employees | 5 |

investigated produce identified it as a significant risk factor. In the United Kingdom, O'Brien et al. (53) identified watercress (odds ratio of 2.61 [1.24 to 5.47]) as a source of sporadic STEC infections; the only watercress-specific outbreak identified in this review also occurred in the United Kingdom more than 16 years after this case-control study of sporadic STEC infections was performed (38, 45). In Canada, Wang et al. (82) compared exposures for O157 versus non-O157 STEC infections and found that bagged greens were associated with sporadic non-O157 infections (P = 0.014). Only six outbreaks resulted from non-O157 STEC strains in this systematic review, but the results from Wang et al. suggest we may be missing smaller salad outbreaks because of non-O157 strains, largely because they are less likely to be screened for in samples from ill patients.

There are several limitations to the current systematic review. One is that the main source of outbreak information relied on published articles and reports that contained enough extractable data to be included. Several review articles and governmental reports provided summary statistics on other STEC salad outbreaks (43, 68, 83), but without full details on the investigation or the outbreak characteristics, these were not included. In addition, many reports obtained from public health Web sites on recent outbreaks specifically mention ongoing investigations into the source of contamination, but further information was never made publicly available. Therefore, our summaries on the types of investigations performed for each outbreak and their results may be incomplete compared with the information held by public health agencies.

Another limitation of this systematic review is that the identification of an outbreak relies on linking cases together; the wide distribution and low infectious dose associated with salad and leaf products as a source of STEC indicate that these infections previously may have been misidentified as sporadic infections (38). However, the advent of whole genome sequencing of STEC isolates means that these smaller, widespread outbreaks are less likely to be missed in countries where this technology is routinely implemented. The information provided from the more sensitive detection of outbreaks could help identify characteristics of STEC salad outbreaks that will better inform prevention measures.

Given the frequency and potential scale and severity of STEC outbreaks caused by leafy greens, reducing the risk of STEC infection via this particular pathway would assist in the overall goal of reducing the burden of STEC infection. Because salad products are not cooked by consumers or pasteurized before sale to eliminate pathogens, interventions to reduce contamination of salad products by STEC bacteria will need to focus on the farm or production facility or possible methods for decontamination (5, 61). As noted earlier, most studies were not able to identify how the contamination took place. Nearby contaminated farm animals and potentially contaminated water stood out as important sources where evidence was identified. If interventions are to be successful, more effort needs to be placed on identifying the source of the original contamination during the traceback investigations. This article recommends accepting epidemiological evidence to initiate traceback investigations when leafy green products are suspected as the source of an outbreak to increase the frequency with which contamination events are identified. As more outbreaks have their contamination events identified, the greater amount of data will hopefully reveal viable prevention strategies for reducing the number of leafy green outbreaks caused by STEC bacteria.

ACKNOWLEDGMENTS

The research was funded by the National Institute for Health Research Health Protection Research Unit (NIHR) in Gastrointestinal Infections at University of Liverpool in partnership with Public Health England and in collaboration with University of East Anglia, University of Oxford, and the Quadram Institute. Erica Kintz and Paul Hunter are based at the University of East Anglia; Noel McCarthy is based at the University of Oxford. The views expressed are those of the author(s) and not necessarily those of the National Health Service, the NIHR, the Department of Health, or Public Health England.

SUPPLEMENTAL MATERIAL

Supplemental material associated with this article can be found online at: https://doi.org/10.4315/0362-028X.JFP-19-014.s1

REFERENCES

- Ackers, M. L., B. E. Mahon, E. Leahy, B. Goode, T. Damrow, P. S. Hayes, W. F. Bibb, D. H. Rice, T. J. Barrett, L. Hutwagner, P. M. Griffin, and L. Slutsker. 1998. An outbreak of *Escherichia coli* 0157:H7 infections associated with leaf lettuce consumption. *J. Infect. Dis.* 177:1588–1593.
- Adams, N. L., L. Byrne, G. A. Smith, R. Elson, J. P. Harris, R. Salmon, R. Smith, S. J. O'Brien, G. K. Adak, and C. Jenkins. 2016. Shiga toxin–producing *Escherichia coli* O157, England and Wales, 1983–2012. *Emerg. Infect. Dis.* 22:590–597.
- Askar, M., M. S. Faber, C. Frank, H. Bernard, A. Gilsdorf, A. Fruth, R. Prager, M. Hohle, T. Suess, M. Wadl, G. Krause, K. Stark, and D. Werber. 2011. Update on the ongoing outbreak of haemolytic uraemic syndrome due to Shiga toxin–producing *Escherichia coli* (STEC) serotype O104, Germany, May 2011. *Euro Surveill*. 16:19883.
- Baloch, M. A. 2014. Leafy greens: the case study and real-life lessons from a Shiga-toxin–producing *Escherichia coli* (STEC) O145 outbreak in romaine lettuce, p. 340–355. *In J.* Hoorfar (ed.), Global safety of fresh produce. Woodhead Publishing, Sawston, UK.
- Boyacioglu, O., M. Sharma, A. Sulakvelidze, and I. Goktepe. 2013. Biocontrol of *Escherichia coli* O157:H7 on fresh-cut leafy greens. *Bacteriophage* 3:e24620.
- Breuer, T., D. H. Benkel, R. L. Shapiro, W. N. Hall, M. M. Winnett, M. J. Linn, J. Neimann, T. J. Barrett, S. Dietrich, F. P. Downes, D. M. Toney, J. L. Pearson, H. Rolka, L. Slutsker, P. M. Griffin, and Investigation Team. 2001. A multistate outbreak of *Escherichia coli* 0157:H7 infections linked to alfalfa sprouts grown from contaminated seeds. *Emerg. Infect. Dis.* 7:977–982.

- Brooks, J. T., D. Bergmire-Sweat, M. Kennedy, K. Hendricks, M. Garcia, L. Marengo, J. Wells, M. Ying, W. Bibb, P. M. Griffin, R. M. Hoekstra, and C. R. Friedman. 2004. Outbreak of Shiga toxin–producing *Escherichia coli* O111:H8 infections among attendees of a high school cheerleading camp. *Clin. Infect. Dis.* 38:190–198.
- Buchholz, U., H. Bernard, D. Werber, M. M. Bohmer, C. Remschmidt, H. Wilking, Y. Delere, M. an der Heiden, C. Adlhoch, J. Dreesman, J. Ehlers, S. Ethelberg, M. Faber, C. Frank, G. Fricke, M. Greiner, M. Hohle, S. Ivarsson, U. Jark, M. Kirchner, J. Koch, G. Krause, P. Luber, B. Rosner, K. Stark, and M. Kuhne. 2011. German outbreak of *Escherichia coli* O104:H4 associated with sprouts. *N. Engl. J. Med.* 365:1763–1770.
- Butcher, H., R. Elson, M. A. Chattaway, C. A. Featherstone, C. Willis, F. Jorgensen, T. J. Dallman, C. Jenkins, L. J. McLauchlin, C. R. Beck, and S. Harrison. 2016. Whole genome sequencing improved case ascertainment in an outbreak of Shiga toxin–producing *Escherichia coli* O157 associated with raw drinking milk. *Epidemiol. Infect.* 144:2812–2823.
- Byrne, L., N. Adams, K. Glen, T. J. Dallman, I. Kar-Purkayastha, G. Beasley, C. Willis, S. Padfield, G. Adak, and C. Jenkins. 2016. Epidemiological and microbiological investigation of an outbreak of severe disease from Shiga toxin–producing *Escherichia coli* O157 infection associated with consumption of a slaw garnish. *J. Food Prot.* 79:1161–1168.
- Caprioli, A., S. Morabito, H. Brugère, and E. Oswald. 2005. Enterohaemorrhagic *Escherichia coli*: emerging issues on virulence and modes of transmission. *Vet. Res.* 36:289–311.
- Centers for Disease Control and Prevention. 1997. Outbreaks of *Escherichia coli* O157:H7 infection associated with eating alfalfa sprouts—Michigan and Virginia, June–July 1997. *JAMA* 278:809– 810.
- Centers for Disease Control and Prevention. 2006. Multistate outbreak of *E. coli* O157 infections linked to Taco Bell, November–December 2006. Available at: https://www.cdc.gov/ ecoli/2006/taco-bell-12-2006.html.
- Centers for Disease Control and Prevention. 2006. Ongoing multistate outbreak of *Escherichia coli* serotype O157:H7 infections associated with consumption of fresh spinach—United States, September 2006. *Morb. Mortal. Wkly. Rep.* 55:1045–1046.
- Centers for Disease Control and Prevention. 2007. Investigation of an *Escherichia coli* O157:H7 outbreak associated with Dole prepackaged spinach. Available at: https://www.cdc.gov/nceh/ehs/docs/ investigation_of_an_e_coli_outbreak_associated_with_dole_prepackaged_spinach.pdf.
- Centers for Disease Control and Prevention. 2010. Multistate outbreak of human *E. coli* O145 infections linked to shredded romaine lettuce from a single processing facility (final update). Available at: https://www.cdc.gov/ecoli/2010/shredded-romaine-5-21-10.html.
- Centers for Disease Control and Prevention. 3 April 2012. Multistate outbreak of Shiga toxin–producing *Escherichia coli* O26 infections linked to raw clover sprouts at Jimmy John's restaurants (final update). Available at: https://www.cdc.gov/ecoli/2012/O26-02-12/ index.html.
- Centers for Disease Control and Prevention. 10 December 2012. Multistate outbreak of Shiga toxin-producing *Escherichia coli* O157:H7 infections linked to organic spinach and spring mix blend (final update). Available at: https://www.cdc.gov/ecoli/2012/ O157H7-11-12/index.html.
- Centers for Disease Control and Prevention. 11 December 2013. Multistate outbreak of Shiga toxin–producing *Escherichia coli* O157:H7 infections linked to ready-to-eat salads (final update). Available at: https://www.cdc.gov/ecoli/2013/O157H7-11-13/index. html.
- Centers for Disease Control and Prevention. 1 August 2014. Multistate outbreak of Shiga toxin–producing *Escherichia coli* 0121 infections linked to raw clover sprouts (final update). Available at: https://www.cdc.gov/ecoli/2014/O121-05-14/index.html.
- 21. Centers for Disease Control and Prevention. 25 March 2016. Multistate outbreak of Shiga toxin–producing *Escherichia coli*

O157 infections linked to alfalfa sprouts produced by Jack & The Green Sprouts (final update). Available at: https://www.cdc.gov/ecoli/2016/o157-02-16/index.html.

- Centers for Disease Control and Prevention. 25 January 2018. Multistate outbreak of Shiga toxin–producing *Escherichia coli* 0157:H7 infections linked to leafy greens (final update). Available at: https://www.cdc.gov/ecoli/2017/o157h7-12-17/index.html.
- Centers for Disease Control and Prevention. 28 June 2018. Multistate outbreak of *E. coli* O157:H7 infections linked to romaine lettuce (final update). Available at: https://www.cdc.gov/ecoli/2017/o157h7-12-17/index.html.
- 24. Centers for Disease Control and Prevention. 9 January 2019. Outbreak of *E. coli* infections linked to romaine lettuce. Available at: https://www.cdc.gov/ecoli/2018/o157h7-11-18/index.html.
- Edelstein, M., C. Sundborger, M. P. Hergens, S. Ivarsson, R. Dryselius, M. Insulander, C. Jernberg, Y. Hutin, and A. Wallensten. 2014. Barriers to trace-back in a salad-associated EHEC outbreak, Sweden, June 2013. *PLoS Curr.* 6:1–19.
- 26. European Food Safety Authority (EFSA). 2011. Tracing seeds, in particular fenugreek (*Trigonella foenum-graecum*) seeds, in relation to the Shiga toxin–producing *E. coli* (STEC) 0104:H4 2011 outbreaks in Germany and France. Technical report of EFSA. Available at: http://www.efsa.europa.eu/en/supporting/doc/176e.pdf.
- Ferguson, D. D., J. Scheftel, A. Cronquist, K. Smith, A. Woo-Ming, E. Anderson, J. Knutsen, A. K. De, and K. Gershman. 2005. Temporally distinct *Escherichia coli* 0157 outbreaks associated with alfalfa sprouts linked to a common seed source—Colorado and Minnesota, 2003. *Epidemiol. Infect.* 133:439–447.
- Frank, C., M. S. Faber, M. Askar, H. Bernard, A. Fruth, A. Gilsdorf, M. Hohle, H. Karch, G. Krause, R. Prager, A. Spode, K. Stark, D. Werber, and HUS Investigation Team. 2011. Large and ongoing outbreak of haemolytic uraemic syndrome, Germany, May 2011. *Euro Surveill*. 16:19878.
- Friesema, I., B. Schimmer, O. Stenvers, A. Heuvelink, E. de Boer, K. van der Zwaluw, C. de Jager, D. Notermans, I. van Ouwerkerk, R. de Jonge, and W. van Pelt. 2007. STEC O157 outbreak in the Netherlands, September–October 2007. *Euro Surveill*. 12:E071101.1.
- Friesema, I., G. Sigmundsdottir, K. van der Zwaluw, A. Heuvelink, B. Schimmer, C. de Jager, B. Rump, H. Briem, H. Hardardottir, A. Atladottir, E. Gudmundsdottir, and W. van Pelt. 2008. An international outbreak of Shiga toxin–producing *Escherichia coli* 0157 infection due to lettuce, September–October 2007. *Euro Surveill*. 13:19065.
- 31. Gault, G., F. X. Weill, P. Mariani-Kurkdjian, N. Jourdan-da Silva, L. King, B. Aldabe, M. Charron, N. Ong, C. Castor, M. Mace, E. Bingen, H. Noel, V. Vaillant, A. Bone, B. Vendrely, Y. Delmas, C. Combe, R. Bercion, E. d'Andigne, M. Desjardin, H. de Valk, and P. Rolland. 2011. Outbreak of haemolytic uraemic syndrome and bloody diarrhoea due to *Escherichia coli* O104:H4, south-west France, June 2011. *Euro Surveill*. 16:19905.
- Gelting, R. J., M. A. Baloch, M. A. Zarate-Bermudez, and C. Selman. 2011. Irrigation water issues potentially related to the 2006 multistate *E. coli* O157:H7 outbreak associated with spinach. *Agric. Water Manag.* 98:1395–1402.
- 33. Gobin, M., J. Hawker, P. Cleary, T. Inns, D. Gardiner, A. Mikhail, J. McCormick, R. Elson, D. Ready, T. Dallman, I. Roddick, I. Hall, C. Willis, P. Crook, G. Godbole, D. Tubin-Delic, and I. Oliver. 2018. National outbreak of Shiga toxin–producing *Escherichia coli* 0157:H7 linked to mixed salad leaves, United Kingdom, 2016. *Euro Surveill*. 23:17–00197.
- Grant, J., A. M. Wendelboe, A. Wendel, B. Jepson, P. Torres, C. Smelser, and R. T. Rolfs. 2008. Spinach-associated *Escherichia coli* 0157:H7 outbreak, Utah and New Mexico, 2006. *Emerg. Infect. Dis.* 14:1633–1636.
- Heiman, K. E., R. K. Mody, S. D. Johnson, P. M. Griffin, and L. H. Gould. 2015. *Escherichia coli* O157 outbreaks in the United States, 2003–2012. *Emerg. Infect. Dis.* 21:1293–1301.
- Hilborn, E. D., J. H. Mermin, P. A. Mshar, J. L. Hadler, A. Voetsch, C. Wojtkunski, M. Swartz, R. Mshar, M. A. Lambert-Fair, J. A. Farrar, M. K. Glynn, and L. Slutsker. 1999. A multistate outbreak of

Escherichia coli O157:H7 infections associated with consumption of mesclun lettuce. *Arch. Intern. Med.* 159:1758–1764.

- Jay, M. T., M. Cooley, D. Carychao, G. W. Wiscomb, R. A. Sweitzer, L. Crawford-Miksza, J. A. Farrar, D. K. Lau, J. O'Connell, A. Millington, R. V. Asmundson, E. R. Atwill, and R. E. Mandrell. 2007. *Escherichia coli* O157:H7 in feral swine near spinach fields and cattle, central California coast. *Emerg. Infect. Dis.* 13:1908– 1911.
- Jenkins, C., T. J. Dallman, N. Launders, C. Willis, L. Byrne, F. Jorgensen, M. Eppinger, G. K. Adak, H. Aird, N. Elviss, K. A. Grant, D. Morgan, and J. McLauchlin. 2015. Public health investigation of two outbreaks of Shiga toxin–producing *Escherichia coli* O157 associated with consumption of watercress. *Appl. Environ. Microbiol.* 81:3946–3952.
- Kamakura, M. 1998. An epidemiological consideration on the recent outbreak of enterohaemorrhagic *Escherichia coli* (EHEC) infection in Japan. *Int. Med. J.* 5:119–120.
- King, L. A., F. Nogareda, F. X. Weill, P. Mariani-Kurkdjian, E. Loukiadis, G. Gault, N. Jourdan-DaSilva, E. Bingen, M. Mace, D. Thevenot, N. Ong, C. Castor, H. Noel, D. Van Cauteren, M. Charron, V. Vaillant, B. Aldabe, V. Goulet, G. Delmas, E. Couturier, Y. Le Strat, C. Combe, Y. Delmas, F. Terrier, B. Vendrely, P. Rolland, and H. de Valk. 2012. Outbreak of Shiga toxin–producing *Escherichia coli* O104:H4 associated with organic fenugreek sprouts, France, June 2011. *Clin. Infect. Dis.* 54:1588–1594.
- Kinnula, S., K. Hemminki, H. Kotilainen, E. Ruotsalainen, E. Tarkka, S. Salmenlinna, S. Hallanvuo, E. Leinonen, O. Jukka, and R. Rimhanen-Finne. 2018. Outbreak of multiple strains of non-O157 Shiga toxin-producing and enteropathogenic *Escherichia coli* associated with rocket salad, Finland, autumn 2016. *Euro Surveill*. 23:1700666.
- Kintz, E., J. Brainard, L. Hooper, and P. Hunter. 2017. Transmission pathways for sporadic Shiga-toxin producing *E. coli* infections: a systematic review and meta-analysis. *Int. J. Hyg. Environ. Health* 220:57–67.
- Kozak, G. K., D. MacDonald, L. Landry, and J. M. Farber. 2013. Foodborne outbreaks in Canada linked to produce: 2001 through 2009. *J. Food Prot.* 76:173–183.
- Kumar, S. K. M. a. V. 2015. Fresh farm produce as a source of pathogens: a review. *Res. J. Environ. Toxicol.* 9:59–70.
- Launders, N., L. Byrne, N. Adams, K. Glen, C. Jenkins, D. Tubin-Delic, M. Locking, C. Williams, D. Morgan, on behalf of the Outbreak Control Team. 2013. Outbreak of Shiga toxin–producing *E. coli* 0157 associated with consumption of watercress, United Kingdom, August to September 2013. *Euro Surveill*. 18:20624.
- Launders, N., M. E. Locking, M. Hanson, G. Willshaw, A. Charlett, R. Salmon, J. Cowden, K. S. Harker, and G. K. Adak. 2016. A large Great Britain–wide outbreak of STEC 0157 phage type 8 linked to handling of raw leeks and potatoes. *Epidemiol. Infect.* 144:171–181.
- Lynn, R. M., S. J. O'Brien, C. M. Taylor, G. K. Adak, H. Chart, T. Cheasty, J. E. Coia, I. A. Gillespie, M. E. Locking, W. J. Reilly, H. R. Smith, A. Waters, and G. A. Willshaw. 2005. Childhood hemolytic uremic syndrome, United Kingdom and Ireland. *Emerg. Infect. Dis.* 11:590–596.
- Marder, E. P., K. N. Garman, L. A. Ingram, and J. R. Dunn. 2014. Multistate outbreak of *Escherichia coli* O157:H7 associated with bagged salad. *Foodborne Pathog. Dis.* 11:593–595.
- Mead, P. S., and P. M. Griffin. 1998. Escherichia coli O157:H7. Lancet 352:1207–1212.
- Michino, H., K. Araki, S. Minami, S. Takaya, N. Sakai, M. Miyazaki, A. Ono, and H. Yanagawa. 1999. Massive outbreak of *Escherichia coli* O157:H7 infection in schoolchildren in Sakai City, Japan, associated with consumption of white radish sprouts. *Am. J. Epidemiol.* 150:787–796.
- 51. Mikhail, A. F. W., C. Jenkins, T. J. Dallman, T. Inns, A. I. C. Martin, A. Fox, P. Cleary, R. Elson, and J. Hawker. 2018. An outbreak of Shiga toxin–producing *Escherichia coli* O157:H7 associated with contaminated salad leaves: epidemiological, genomic and food trace back investigations. *Epidemiol. Infect.* 146:187–196.

- Mohle-Boetani, J. C., J. A. Farrar, S. B. Werner, D. Minassian, R. Bryant, S. Abbott, L. Slutsker, D. J. Vugia, for the Investigation Team. 2001. *Escherichia coli* O157 and *Salmonella* infections associated with sprouts in California, 1996–1998. *Ann. Intern. Med.* 135:239–247.
- O'Brien, S. J., G. K. Adak, and C. Gilham. 2001. Contact with farming environment as a major risk factor for Shiga toxin (Vero cytotoxin)-producing *Escherichia coli* O157 infection in humans. *Emerg. Infect. Dis.* 7:1049–1051.
- Porter, D. V., and S. A. Lister. 2006. CRS report for Congress: food safety: federal and state response to the spinach *E. coli* outbreak. Available at: https://nationalaglawcenter.org/wp-content/uploads/ assets/crs/RL33722.pdf.
- Preston, M., A. Borczyk, and R. Davidson. 1997. Hospital outbreak of *Escherichia coli* O157:H7 associated with a rare phage type— Ontario. *Can. Commun. Dis. Rep.* 23:33–36; discussion 36–37.
- Public Health Agency of Canada (PHAC). 9 February 2018. Public health notice—outbreak of *E. coli* infections linked to romaine lettuce. PHAC, Ottawa, Ontario.
- 57. Public Health Agency of Canada (PHAC). 22 June 2018. Public health notice—outbreak of *E. coli* infections linked to romaine lettuce. PHAC, Ottawa, Ontario.
- Public Health Agency of Canada (PHAC). 11 January 2019. Public health notice—outbreak of *E. coli* infections linked to romaine lettuce. PHAC, Ottawa, Ontario.
- Rangel, J. M., P. H. Sparling, C. Crowe, P. M. Griffin, and D. L. Swerdlow. 2005. Epidemiology of *Escherichia coli* O157:H7 outbreaks, United States, 1982–2002. *Emerg. Infect. Dis.* 11:603– 609.
- Reilly, A. 1998. Prevention and control of enterohaemorrhagic *Escherichia coli* (EHEC) infections: memorandum from a WHO meeting. WHO consultation on prevention and control of enter- ohaemorrhagic *Escherichia coli* (EHEC) infections. *Bull. W.H.O.* 76:245–255.
- Rezende, A. C., M. C. Igarashi, M. T. Destro, B. D. Franco, and M. Landgraf. 2014. Effect of gamma radiation on the reduction of *Salmonella* strains, *Listeria monocytogenes*, and Shiga toxin-producing *Escherichia coli* and sensory evaluation of minimally processed spinach (*Tetragonia expansa*). J. Food Prot. 77:1768–1772.
- Robert Koch Institute. 2011. Final presentation and evaluation of epidemiological findings in the EHEC O104:H4 outbreak Germany 2011. Available at: http://www.rki.de/EN/Content/infections/ epidemiology/outbreaks/EHEC_O104/EHEC_final_report.pdf? __blob=publicationFile.
- Rosner, B., H. Bernard, D. Werber, M. Faber, K. Stark, and G. Krause. 2011. Epidemiologie des EHEC O104:H4/HUS-Ausbruchs in Deutschland, Mai bis Juli 2011. J. Verbrauch. Lebensm. 6:473–481.
- Sharapov, U. M., A. M. Wendel, J. P. Davis, W. E. Keene, J. Farrar, S. Sodha, E. Hyytia-Trees, M. Leeper, P. Gerner-Smidt, P. M. Griffin, C. Braden, and the Outbreak Investigation Team. 2016. Multistate outbreak of *Escherichia coli* O157:H7 infections associated with consumption of fresh spinach: United States, 2006. *J. Food Prot.* 79:2024–2030.
- Shaw, R. K., C. N. Berger, B. Feys, S. Knutton, M. J. Pallen, and G. Frankel. 2008. Enterohemorrhagic *Escherichia coli* exploits EspA filaments for attachment to salad leaves. *Appl. Environ. Microbiol.* 74:2908–2914.
- Sigmundsdottir, G., A. Atladottir, H. Hardardottir, E. Gudmundsdottir, M. Geirsdottir, and H. Briem. 2007. STEC 0157 outbreak in Iceland, September–October 2007. *Euro Surveill*. 12:E071101.2.
- Sinclair, C., C. Jenkins, F. Warburton, G. K. Adak, and J. P. Harris. 2017. Investigation of a national outbreak of STEC *Escherichia coli* 0157 using online consumer panel control methods: Great Britain, October 2014. *Epidemiol. Infect.* 145:864–871.
- Sivapalasingam, S., C. R. Friedman, L. Cohen, and R. V. Tauxe. 2004. Fresh produce: a growing cause of outbreaks of foodborne illness in the United States, 1973 through 1997. *J. Food Prot.* 67:2342–2353.

- Slayton, R. B., G. Turabelidze, S. D. Bennett, C. A. Schwensohn, A. Q. Yaffee, F. Khan, C. Butler, E. Trees, T. L. Ayers, M. L. Davis, A. S. Laufer, S. Gladbach, I. Williams, and L. B. Gieraltowski. 2013. Outbreak of Shiga toxin–producing *Escherichia coli* (STEC) O157:H7 associated with romaine lettuce consumption, 2011. *PLoS One* 8:e55300.
- Soderstrom, A., A. Lindberg, and Y. Andersson. 2005. EHEC O157 outbreak in Swawden from locally produced lettuce, August– September 2005. *Euro Surveill*. 10:E050922.1.
- Soderstrom, A., P. Osterberg, A. Lindqvist, B. Jonsson, A. Lindberg, S. Blide Ulander, C. Welinder-Olsson, S. Lofdahl, B. Kaijser, B. De Jong, S. Kuhlmann-Berenzon, S. Boqvist, E. Eriksson, E. Szanto, S. Andersson, G. Allestam, I. Hedenstrom, L. Ledet Muller, and Y. Andersson. 2008. A large *Escherichia coli* O157 outbreak in Sweden associated with locally produced lettuce. *Foodborne Pathog. Dis.* 5:339–349.
- Sodha, S. V., M. Lynch, K. Wannemuehler, M. Leeper, M. Malavet, J. Schaffzin, T. Chen, A. Langer, M. Glenshaw, D. Hoefer, N. Dumas, L. Lind, M. Iwamoto, T. Ayers, T. Nguyen, M. Biggerstaff, C. Olson, A. Sheth, and C. Braden. 2011. Multistate outbreak of *Escherichia coli* 0157:H7 infections associated with a national fastfood chain, 2006: a study incorporating epidemiological and food source traceback results. *Epidemiol. Infect.* 139:309–316.
- Sommers, C., K. T. Rajkowski, O. J. Scullen, J. Cassidy, P. Fratamico, and S. Sheen. 2015. Inactivation of Shiga toxin– producing *Escherichia coli* in lean ground beef by gamma irradiation. *Food Microbiol.* 49:231–234.
- Soon, J. M., S. A. Chadd, and R. N. Baines. 2011. *Escherichia coli* O157:H7 in beef cattle: on farm contamination and pre-slaughter control methods. *Anim. Health Res. Rev.* 12:197–211.
- Strachan, N. J. C., G. M. Dunn, M. E. Locking, T. M. S. Reid, and I. D. Ogden. 2006. *Escherichia coli* O157: burger bug or environmental pathogen? *Int. J. Food Microbiol*. 112:129–137.
- Strachan, N. J., G. M. Dunn, and I. D. Ogden. 2002. Quantitative risk assessment of human infection from *Escherichia coli* O157 associated with recreational use of animal pasture. *Int. J. Food Microbiol.* 75:39–51.
- Tataryn, J., V. Morton, J. Cutler, L. McDonald, Y. Whitfield, B. Billard, R. R. Gad, and A. Hexemer. 2014. Outbreak of *E. coli* 0157:H7 associated with lettuce served at fast food chains in the Maritimes and Ontario, Canada, Dec 2012. *Can. Commun. Dis. Rep.* 40:2–9.
- Taylor, E. V., T. A. Nguyen, K. D. Machesky, E. Koch, M. J. Sotir, S. R. Bohm, J. P. Folster, R. Bokanyi, A. Kupper, S. A. Bidol, A.

Emanuel, K. D. Arends, S. A. Johnson, J. Dunn, S. Stroika, M. K. Patel, and I. Williams. 2013. Multistate outbreak of *Escherichia coli* O145 infections associated with romaine lettuce consumption, 2010. *J. Food Prot.* 76:939–944.

- Thomas, J. M., and C. Myers. 2004. Investigation of pre-washed mixed bagged salad following an outbreak of *Escherichia coli* O157:H7 in San Diego and Orange County. Available at: https://gaps. cornell.edu/sites/gaps.cornell.edu/files/shared/documents/fsi/lessons/ 6-Module2/Lesson2-2/EcoliSanDiegoandOrangeCounty.pdf.
- Tuttle, J., T. Gomez, M. P. Doyle, J. G. Wells, T. Zhao, R. V. Tauxe, and P. M. Griffin. 1999. Lessons from a large outbreak of *Escherichia coli* O157:H7 infections: insights into the infectious dose and method of widespread contamination of hamburger patties. *Epidemiol. Infect.* 122:185–192.
- Uphoff, H., B. Hedrich, I. Strotmann, M. Arvand, G. Bettge-Weller, and A. M. Hauri. 2014. A prolonged investigation of an STEC-O104 cluster in Hesse, Germany, 2011 and implications for outbreak management. J. Public Health 22:41–48.
- Wang, X., M. Taylor, L. Hoang, J. Ekkert, C. Nowakowski, J. Stone, G. Tone, S. Trerise, A. Paccagnella, T. Wong, and E. Galanis. 2013. Comparison of clinical and epidemiological features of Shiga toxin– producing *Escherichia coli* O157 and non-O157 infections in British Columbia, 2009 to 2011. *Can. J. Infect. Dis. Med. Microbiol.* 24:e102–e106.
- Warriner, K., and A. Namvar. 2010. The tricks learnt by human enteric pathogens from phytopathogens to persist within the plant environment. *Curr. Opin. Biotechnol.* 21:131–136.
- Weiser, A. A., S. Gross, A. Schielke, J. F. Wigger, A. Ernert, J. Adolphs, A. Fetsch, C. Muller-Graf, A. Kasbohrer, O. Mosbach-Schulz, B. Appel, and M. Greiner. 2013. Trace-back and traceforward tools developed ad hoc and used during the STEC O104:H4 outbreak 2011 in Germany and generic concepts for future outbreak situations. *Foodborne Pathog. Dis.* 10:263–269.
- Welinder-Olsson, C., K. Stenqvist, M. Badenfors, A. Brandberg, K. Floren, M. Holm, L. Holmberg, E. Kjellin, S. Marild, A. Studahl, and B. Kaijser. 2004. EHEC outbreak among staff at a children's hospital—use of PCR for verocytotxin detection and PFGE for epidemiological investigation. *Epidemiol. Infect.* 132:43–49.
- Wendel, A. M., D. H. Johnson, U. Sharapov, J. Grant, J. R. Archer, T. Monson, C. Koschmann, and J. P. Davis. 2009. Multistate outbreak of *Escherichia coli* O157:H7 infection associated with consumption of packaged spinach, August–September 2006: the Wisconsin investigation. *Clin. Infect. Dis.* 48:1079–1086.