The stability of capillary waves on fluid sheets

M. G. BLYTH AND E. I. PĂRĂU

School of Mathematics, University of East Anglia, Norwich, NR4 7TJ, England, UK

(Received 12 August 2016)

The linear stability of finite amplitude capillary waves on inviscid sheets of fluid is investigated. A method similar to that recently used by Tiron & Choi (2012) to determine the stability of Crapper waves on fluid of infinite depth is developed by extending the conformal mapping technique of Dyachenko *et al.* (1996*a*) to a form capable of capturing general periodic waves on both the upper and the lower surface of the sheet, including the symmetric and antisymmetric waves studied by Kinnersley (1976). The primary, surprising result is that both symmetric and antisymmetric Kinnersley waves are unstable to small superharmonic disturbances. The waves are also unstable to subharmonic perturbations. Growth rates are computed for a range of steady waves in the Kinnersley family, and also waves found along the bifurcation branches identified by Blyth & Vanden-Broeck (2004). The instability results are corroborated by time integration of the fully nonlinear waves via a collision of eigenvalues on the imaginary axis which appear to have the same Krein signature.

1. Introduction

In this paper we demonstrate that capillary waves on fluid sheets are linearly unstable to both superharmonic and subharmonic disturbances. Superharmonic perturbations have the same (or smaller wavelength) as the base wave, and subharmonic perturbations have a longer wavelength than the base wave. The study of capillary waves on liquid sheets began with the theoretical and experimental work of Squire (1953) and Taylor (1959) (see also the work of Rayleigh 1896). The small amplitude states are classified as either symmetric or antisymmetric. Symmetric waves have a crest on one surface above a trough on the other surface; alternatively such waves may be interpreted as occurring on a fluid of finite depth over a flat bottom. Antisymmetric waves have a crest on one surface above a crest on the other surface. In the case of fluid of infinite depth, a remarkable exact solution was given by Crapper (1957). Twenty years later Kinnersley (1976) supplied exact solutions using elliptic functions for both symmetric and antisymmetric waves on fluid sheets of finite thickness. Kinnersley's symmetric wave solution was later given in a simplified form by Crowdy (1999). Kinnersley waves have been shown to be relevant in other problems, for example in flow driven by surface tension in a slender wedge (Billingham 2006). Waves on a liquid thread recoiling after pinch-off are found, for example, in water from a dripping tap (Peregrine *et al.* 1990) and may be viewed as the axisymmetric analogue of Kinnersley waves.

Our finding that Kinnersely waves are unstable to superharmonic disturbances is somewhat surprising. Tiron & Choi (2012) showed that capillary waves on fluid of infinite depth are stable to superharmonic disturbances. This work followed an earlier contention

M. G. Blyth and E. I. Părău

by Hogan (1988) that superharmonic instability in infinite depth may occur via the collision of linear modes of opposite Krein signature for sufficiently steep (i.e. nonlinear) waves. The concept of Krein signature was formulated by Williamson (1936) and Krein (1950). According to the theory of MacKay & Saffman (1986), in a Hamiltonian system instability can only occur through the collision of eigenvalues (of the linearised system) of opposite Krein signature, or else through a collision of eigenvalues at zero. Tiron & Choi (2012) also demonstrated that Crapper waves are unstable to subharmonic disturbances and found agreement with the weakly-nonlinear theory of Chen & Saffman (1980).

The fact that capillary waves on fluid of finite depth turn out to be superharmonically unstable even for relatively small amplitude waves is interesting as it contrasts with the stability characteristics of classical gravity waves. It is well-known that gravity waves in infinite depth are long-wave unstable and suffer a side-band instability first identified both theoretically and experimentally by Benjamin & Feir (1967); the extension to finite depth fluid was provided by Benney & Roskes (1969). Superharmonic perturbations were investigated by Longuet-Higgins (1978), who found that the waves are stable if their amplitude does not exceed a critical value. Later work by Saffman (1985) found that superharmonic perturbations become unstable for larger amplitude waves. Reviews of the stability properties of periodic water waves can be found in Hammack & Henderson (1993) and Dias & Kharif (1999). More recent results on the stability of gravity waves have been obtained by Deconinck & Oliveras (2011) and Akers & Nicholls (2014) for finite depth and Akers & Nicholls (2012) for infinite depth. The stability of gravitycapillary waves in infinite and finite depth was investigated by Djordjevic & Redekopp (1977) and Hogan (1985). More recent results have been presented by Akers & Nicholls (2013) and Deconinck & Trichtchenko (2014).

In all of the studies discussed above the flow is inviscid and irrotational and, as such, is determined as a solution to the Laplace equation. To study the stability of the steady waves on fluid sheets in the presence of surface tension but with no gravity (i.e. Kinnersley waves), it is convenient to first reformulate the problem in terms of only the surface variables, namely the elevation on each surface and the velocity potential evaluated on each surface. This can be done by introducing a Dirichlet-to-Neumann operator (see for example Wilkening & Vasan (2015) for the particular case of the classical water wave problem) and then calculating the operator using a conformal mapping technique. This procedure yields a set of non-local partial differential equations describing the location of the two upper and lower surfaces of the sheet, and the velocity potential on each. Following the earlier work of Dyachenko et al. (1996a) and Dyachenko et al. (1996b) for infinite depth, this derivation has been carried out by Choi & Camassa (1999) for finite depth fluid for the particular case of waves over a flat bottom - such a formulation is capable of capturing the symmetric but not the antisymmetric Kinnersley case. (We note that Viotti et al. (2014) have recently extended the formulation to the case of a prescribed bottom topography.) In the present work, we further generalise the formulation to allow for two a priori unknown capillary surfaces which is then suitable for studying both symmetric and antisymmetric Kinnersley waves, and also the bifurcated wave branches identified by Blyth & Vanden-Broeck (2004) Since the new formulation requires only fairly straightforward modifications of the Choi & Camassa (1999) work, we give only brief details (these are supplied in Appendix A).

Finally we note that our focus is on the temporal stability of spatially periodic nonlinear waves. We note that the stability of small amplitude symmetric and antisymmetric waves to a localised disturbance has been investigated by Barlow *et al.* (2011) and others (see references therein).

The layout of the paper is as follows. In section 2 we present the formulation of the

general problem in terms of surface variables. In section 3 we discuss the steady travelling waves whose stability we wish to study. In section 4 we present the calculation method for determining linear stability by solving an eigenvalue problem and in section 5 we present our results. Finally in section 6 we summarise and discuss our findings.

2. Problem formulation

We examine the stability of spatially-periodic travelling waves of period λ propagating on a fluid sheet of density ρ and surface tension γ on the upper and on the lower surfaces of the sheet. We write the governing equations in a frame of reference moving with the unperturbed wave. We describe the upper surface using the parametrisation (x, y), where $x = x(\xi, t)$ and $y = y(\xi, t)$ are periodic functions of a real parameter ξ and t is time. We write $\phi(\xi, t)$ and $\psi(\xi, t)$ for the upper surface velocity potential and streamfunction respectively. A derivation of the governing equations is given in Appendix A. On the upper surface we have

$$y_t = y_{\xi} \left[T(\psi_{\xi}/J) - S(\hat{\psi}_{\xi}/\hat{J}) \right] - x_{\xi} \psi_{\xi}/J, \qquad (2.1)$$

$$\phi_t + \left[S(\hat{\psi}_{\xi}/\hat{J}) - T(\psi_{\xi}/J) \right] \phi_{\xi} + \frac{1}{2J} \left(\phi_{\xi}^2 - \psi_{\xi}^2 \right) + (\gamma/\rho)\kappa = \mathcal{B}(t),$$
(2.2)

where $\mathcal{B}(t)$ is the Bernoulli constant. On the lower surface (\hat{x}, \hat{y}) , where $\hat{x} = \hat{x}(\xi, t)$ and $\hat{y} = \hat{y}(\xi, t)$, the governing equations are,

$$\hat{y}_t = \hat{y}_{\xi} \left[S(\psi_{\xi}/J) - T(\hat{\psi}_{\xi}/\hat{J}) \right] - \hat{x}_{\xi} \hat{\psi}_{\xi}/\hat{J},$$
(2.3)

$$\hat{\phi}_t + \left[T(\hat{\psi}_{\xi}/\hat{J}) - S(\psi_{\xi}/J)\right]\hat{\phi}_{\xi} + \frac{1}{2\hat{J}}\left(\hat{\phi}_{\xi}^2 - \hat{\psi}_{\xi}^2\right) - (\gamma/\rho)\hat{\kappa} = \mathcal{B}(t),$$
(2.4)

where $\hat{\phi}(\xi, t)$ and $\hat{\psi}(\xi, t)$ are the lower surface velocity potential and streamfunction respectively. Generally, a caret indicates a quantity on the lower surface. The Jacobians are defined to be

$$J = x_{\xi}^2 + y_{\xi}^2, \qquad \hat{J} = \hat{x}_{\xi}^2 + \hat{y}_{\xi}^2, \tag{2.5}$$

and the surface curvatures are

$$\kappa = \frac{y_{\xi} x_{\xi\xi} - x_{\xi} y_{\xi\xi}}{J^{3/2}}, \qquad \hat{\kappa} = \frac{\hat{y}_{\xi} \hat{x}_{\xi\xi} - \hat{x}_{\xi} \hat{y}_{\xi\xi}}{\hat{J}^{3/2}}.$$
 (2.6)

The non-local operators T and S are defined so that

$$T(f(\xi)) = \frac{1}{2H} \oint_{-\infty}^{\infty} f(\xi') \coth\left[\frac{\pi}{2H}(\xi'-\xi)\right] d\xi', \qquad (2.7)$$

and

$$S(f(\xi)) = \frac{1}{2H} \oint_{-\infty}^{\infty} f(\xi') \tanh\left[\frac{\pi}{2H}(\xi'-\xi)\right] d\xi', \qquad (2.8)$$

where

$$H = m(y) - m(\hat{y}), \qquad m(f) \equiv \frac{1}{\lambda} \int_0^\lambda f(\xi) \,\mathrm{d}\xi, \tag{2.9}$$

that is the difference in the mean value on the upper surface to the lower surface in the transformed plane. Furthermore, we note that

$$x_{\xi} = 1 - T(y_{\xi}) + S(\hat{y}_{\xi}), \qquad \hat{x}_{\xi} = 1 - S(y_{\xi}) + T(\hat{y}_{\xi}), \qquad (2.10)$$

and

$$\phi_{\xi} = \frac{\psi_0 - \hat{\psi}_0}{H} - T(\psi_{\xi}) + S(\hat{\psi}_{\xi}), \qquad \hat{\phi}_{\xi} = \frac{\psi_0 - \hat{\psi}_0}{H} - S(\psi_{\xi}) + T(\hat{\psi}_{\xi}), \qquad (2.11)$$

where $\psi_0 = m(\psi)$ and $\hat{\psi}_0 = m(\hat{\psi})$.

In the limit $H \to \infty$, the S operator vanishes, and the T operator becomes the Hilbert transform, given by formula (2.3) of Tiron & Choi (2012). Simultaneously (2.1) and (2.2) reduce to (2.1) and (2.2) of Tiron & Choi (2012) describing waves on fluid of infinite depth. We note that the physical thickness of the deformed sheet is given by

$$\bar{H} = \frac{1}{\lambda} \int_0^\lambda (yx_\xi - \hat{y}\hat{x}_\xi) \,\mathrm{d}\xi.$$
(2.12)

Here \overline{H} is defined as the thickness of the equivalent flat sheet with the same fluid volume in one period. In the case of a flat sheet, $\overline{H} = H$. Consequently the limit $H \to \infty$ corresponds to considering waves on fluid of infinite depth.

3. Travelling-wave solutions

In this section we discuss the computation of steadily propagating waves using the formulation presented above. The stability of these waves, which is the main focus of the paper, will be discussed in the next section. We begin by stating the problem within the framework of section 2, and by describing our computational method. We then discuss Kinnersley (1976)'s exact solutions, and how these may be recovered by the present method.

3.1. Computational method

Henceforth, and following the conventions of Chen & Saffman (1985) and Tiron & Choi (2012), we take $\gamma = \rho = 1$ and we set the period of the waves to be $\lambda = 2\pi$. This corresponds to non-dimensionalising using the unit length and time scales

$$\frac{\lambda}{2\pi}, \qquad \sqrt{\frac{\rho}{\gamma} \left(\frac{\lambda}{2\pi}\right)^3}$$
 (3.1)

respectively. We introduce the measure of the wave speed c,

$$c = \frac{1}{\lambda} \int_{F} \boldsymbol{u} \cdot \mathrm{d}\boldsymbol{x}, \qquad (3.2)$$

where \boldsymbol{u} is the fluid velocity, and F denotes one period of the upper surface (in fact, since the flow is irrotational, c takes the same value on any streamline). This implies that the velocity potential ϕ varies by an amount $c\lambda$ over one wavelength. It is important to emphasise that in finite depth c is not the same as the crest speed of the waves (note that (3.2) makes no allusion to a second frame of reference), and indeed it will become clear below that in general they take different values. However, in the special case of fluid of infinite depth considered by Crapper (1957), the crest speed c_k and the wave speed c defined through (3.2) are coincident (see Tiron & Choi 2012).

We have a two parameter family of steady travelling wave solutions parametrised by H and c. To compute the waves we first write $x = X(\xi)$, $y = Y(\xi)$, $\hat{x} = \hat{X}(\xi)$, $\hat{y} = \hat{Y}(\xi)$, where $X(\xi + 2\pi) = X(\xi)$, and so on. In the frame travelling with the wave, the velocity potential and streamfunctions on the upper and lower surfaces are given by

$$\phi = \phi = c\xi, \qquad \psi_{\xi} = \psi_{\xi} = 0.$$
 (3.3)

We note that the former adheres to the stipulation above that the velocity potential varies by an amount $c\lambda = 2\pi c$ over one wavelength. Using (3.3), equations (2.1) and (2.3) simply state that $y_t = 0$ and $\hat{y}_t = 0$, and it follows from (2.2) and (2.4) that

$$\frac{c^2}{2J_0} + \kappa_0 = \mathcal{B}, \qquad \frac{c^2}{2\hat{J}_0} - \hat{\kappa}_0 = \mathcal{B}, \qquad (3.4)$$

where \mathcal{B} is now independent of time, $J_0 = X'^2 + Y'^2$ and $\hat{J}_0 = \hat{X}'^2 + \hat{Y}'^2$, and the base-wave curvatures are given by

$$\kappa_0 = \frac{Y'X'' - X'Y''}{J_0^{3/2}}, \qquad \hat{\kappa}_0 = \frac{\hat{Y}'\hat{X}'' - \hat{X}'\hat{Y}''}{\hat{J}_0^{3/2}}.$$
(3.5)

We note in passing that we have an unknown Bernoulli constant, \mathcal{B} , on the right hand sides of (3.4) and (3.5). This is slightly different to the formulation laid out by Kinnersley Kinnersley (1976). The difference is discussed and explained in detail in Appendix B.

We express the flow variables as Fourier expansions, writing

$$Y(\xi) = \sum_{n=-\infty}^{\infty} \alpha_n e^{in\xi}, \qquad \hat{Y}(\xi) = \sum_{n=-\infty}^{\infty} \beta_n e^{in\xi}.$$
(3.6)

The functions $X(\xi)$ and $\hat{X}(\xi)$ follow from (2.10) to within an arbitrary constant corresponding to the choice of origin. To calculate the non-local operator terms we make use of the identities valid for $n \neq 0$,

$$T(e^{in\xi}) = i \operatorname{coth}(nH) e^{in\xi}, \qquad S(e^{in\xi}) = i \operatorname{cosech}(nH) e^{in\xi}.$$
 (3.7)

Next we introduce 2N + 1 equally-spaced collocation points in ξ with

$$\xi_j = \frac{2\pi(j-1)}{2N+1}, \qquad j = 1, \dots, 2N+1.$$
 (3.8)

We truncate the Fourier series at |n| = N and substitute into (3.4). These equations are evaluated at 2N + 1 of the collocation points on the upper wave and 2N of the collocation points on the lower wave. This produces a set of 4N + 1 nonlinear algebraic equations. Two further equations follow to satisfy the relation (2.9): we fix $\beta_0 = 0$ and $\alpha_0 = H$. This yields a total of 4N + 3 nonlinear equations for the 4N + 3 unknowns comprising 4N + 2Fourier coefficients in (3.6) and the Bernoulli constant \mathcal{B} . The numerical calculations are carried out in MATLAB where the spatial derivatives are computed spectrally using the fast Fourier transform. The nonlinear system is solved by Newton iterations using finite differences to compute the derivatives in the Jacobian. The iterations are deemed to have converged when $\mathcal{L}_N < \delta$, with

$$\mathcal{L}_{\mathcal{N}} = \left\{ \sum_{i=1}^{4N+4} |F_i|^2 \right\}^{1/2},$$
(3.9)

where F_i , i = 1, 4N + 3 is the *i*th equation in the nonlinear system, and F_{4N+4} is the equation corresponding to (3.4) evaluated at the (2N + 1)th collocation point on the lower wave. Typically we took δ in the range 10^{-9} to 10^{-12} .

In the case of symmetric and antisymmetric waves, exact solutions were derived by Kinnersley (1976) in terms of elliptic functions using a different formulation of the problem. The transformation between the present formulation and that used by Kinnersley (1976) is non-trivial and for this reason in the interest of simplicity we use the numerical method described above to compute the base waves for the stability calculations in the following sections. In Appendix C we discuss the transformation between the current formulation and that used by Kinnersley. There are no known exact solutions for the bifurcation branches discovered by Blyth & Vanden-Broeck (2004), and they must be computed numerically.

Since exact solutions are available for symmetric and antisymmetric waves, they can be used to check the accuracy of the numerical method. We have calculated the L_2 norm of the difference in the Fourier coefficients,

$$\mathcal{L} = \left(\sum_{n=1}^{M} |a_n^{(e)} - a_n^{(c)}|^2\right)^{1/2}, \qquad (3.10)$$

where $a_n^{(e)}$, $a_n^{(c)}$ are the coefficients for the exact and numerically computed waves respectively, and M < N is a chosen level of truncation (we note that in typical calculations, the level of machine precision is reached when $N \approx 40$ at which point the Fourier coefficients are typically of size 10^{-16}). By way of example, for a symmetric Kinnersley wave with H = 3.0 and c = 0.751 we obtain $\mathcal{L} = 6.7 \times 10^{-13}$ with M = N = 32, and $\mathcal{L} = 1.14 \times 10^{-14}$ with M = 40, N = 128.

In the results to be presented below, we fix H and vary c from its value for a small amplitude wave. In doing this, we trace a branch of travelling wave solutions, eventually arriving at a limiting profile with a trapped bubble as c approaches a critical value. That this must happen is demonstrated in Appendix C.

4. Linear stability

To study the linear stability of the travelling wave solutions discussed in section 3, we introduce perturbations, writing

$$x = X(\xi) + \tilde{x}(\xi, t), \quad y = Y(\xi) + \tilde{y}(\xi, t), \quad \phi = c\xi + \tilde{\phi}(\xi, t), \quad \psi = \tilde{\psi}(\xi, t), \quad (4.1)$$

and

$$\hat{x} = \hat{X}(\xi) + \tilde{\chi}(\xi, t), \quad \hat{y} = \hat{Y}(\xi) + \tilde{b}(\xi, t), \quad \hat{\phi} = c\xi + \tilde{\Phi}(\xi, t) \quad \hat{\psi} = \tilde{\Psi}(\xi, t), \quad (4.2)$$

where variables with a tilde are small. Note that it is not necessary to perturb the Bernoulli constant since any such perturbation can be absorbed into the perturbation for the velocity potential. We emphasise that the base waves are periodic with period 2π . Substituting (4.1) and (4.2) into the governing system (2.1)-(2.11) and linearising by neglecting products of the small perturbations, we obtain on the upper surface,

$$\tilde{y}_t = Y_{\xi} \left[T(\tilde{\psi}_{\xi}/J_0) - S(\tilde{\Psi}_{\xi}/\hat{J}_0) \right] - X_{\xi} \tilde{\psi}_{\xi}/J_0, \tag{4.3}$$

$$\tilde{\phi}_t + c \Big[S(\tilde{\Psi}_{\xi}/\hat{J}_0) - T(\tilde{\psi}_{\xi}/J_0) \Big] + c \tilde{\phi}_{\xi}/J_0 + F \tilde{x}_{\xi} + G \tilde{y}_{\xi} + Q Y_{\xi} \tilde{x}_{\xi\xi} - Q X_{\xi} \tilde{y}_{\xi\xi} = 0, \quad (4.4)$$

$$\tilde{x}_{\xi} = S(\tilde{b}_{\xi}) - T(\tilde{y}_{\xi}), \qquad \tilde{\phi}_{\xi} = S(\tilde{\Psi}_{\xi}) - T(\tilde{\psi}_{\xi}).$$

$$(4.5)$$

where $F = -PX_{\xi} - QY_{\xi\xi}, G = -PY_{\xi} + QX_{\xi\xi}$ and

$$P = (6\mathcal{B}J_0 - c^2)/(2J_0^2), \qquad Q = 1/J_0^{3/2}.$$
(4.6)

On the lower surface we find

....

$$\tilde{b}_t = \hat{Y}_{\xi} \left[S(\tilde{\psi}_{\xi}/J_0) - T(\tilde{\Psi}_{\xi}/\hat{J}_0) \right] - \hat{X}_{\xi} \tilde{\Psi}_{\xi}/\hat{J}_0, \qquad (4.7)$$

$$\tilde{\Phi}_{t} + c \Big[T(\tilde{\Psi}_{\xi}/\hat{J}_{0}) - S(\tilde{\psi}_{\xi}/J_{0}) \Big] + c \tilde{\Phi}_{\xi}/\hat{J}_{0} + \hat{F}\tilde{\chi}_{\xi} + \hat{G}\tilde{b}_{\xi} + \hat{Q}\hat{Y}_{\xi}\tilde{\chi}_{\xi\xi} - \hat{Q}\hat{X}_{\xi}\tilde{b}_{\xi\xi} = 0, \quad (4.8)$$

$$\tilde{\chi}_{\xi} = T(\tilde{b}_{\xi}) - S(\tilde{y}_{\xi}), \qquad \tilde{\Phi}_{\xi} = T(\tilde{\Psi}_{\xi}) - S(\tilde{\psi}_{\xi}), \tag{4.9}$$

where $\hat{F} = -\hat{P}\hat{X}_{\xi} - \hat{Q}\hat{Y}_{\xi\xi}, \, \hat{G} = -\hat{P}\hat{Y}_{\xi} + \hat{Q}\hat{X}_{\xi\xi}, \, \text{and}$

$$\hat{P} = (6\mathcal{B}\hat{J}_0 - c^2)/(2\hat{J}_0^2), \qquad \hat{Q} = -1/\hat{J}_0^{3/2}.$$
 (4.10)

Invoking Floquet theory (see, for example, Sandstede 2002), we express the perturbations in the form

$$\begin{pmatrix} \tilde{x} \\ \tilde{y} \\ \tilde{\phi} \\ \tilde{\psi} \end{pmatrix} = e^{\sigma t} e^{ip\xi} \sum_{n=-\infty}^{\infty} \mathbf{a}_n e^{in\xi}, \qquad \begin{pmatrix} \tilde{\chi} \\ \tilde{b} \\ \tilde{\Phi} \\ \tilde{\Psi} \end{pmatrix} = e^{\sigma t} e^{ip\xi} \sum_{n=-\infty}^{\infty} \hat{\mathbf{a}}_n e^{in\xi}, \qquad (4.11)$$

where the constant Fourier coefficients $\mathbf{a}_n = (a_n, b_n, c_n, d_n)^T$ and $\hat{\mathbf{a}}_n = (\hat{a}_n, \hat{b}_n, \hat{c}_n, \hat{d}_n)^T$ and the generally complex growth rate $\sigma = \sigma_R + i\sigma_I$ are to be found. If $\sigma_R > 0$ the flow is spectrally unstable and hence linearly unstable. The real parameter p is prescribed. When p = 0, or any integer, the perturbation has the same wavelength as the steady base wave and the mode is termed superharmonic. For p not an integer, the perturbation is termed subharmonic and contains modes of wavelength longer than the steady wave. If p is irrational the perturbation is subharmonic but quasiperiodic and as such cannot be captured by the present formulation which assumes periodicity. Following Chen & Saffman (1985), we may restrict p to the range [0, 1) without loss of generality.

We substitute (4.11) into (4.5) and (4.9) and derive the following relations valid when $n + p \neq 0$,

$$a_n = i\hat{b}_n \operatorname{cosech}([n+p]H) - ib_n \operatorname{coth}([n+p]H), \qquad (4.12)$$

$$d_n = ic_n \operatorname{coth}([n+p]H) - i\hat{c}_n \operatorname{cosech}([n+p]H), \qquad (4.13)$$

$$d_n = ic_n \coth([n+p]H) - i\hat{c}_n \operatorname{cosech}([n+p]H), \qquad (4.13)$$

$$\hat{a}_n = i\hat{b}_n \coth([n+p]H) - i\hat{b}_n \operatorname{cosech}([n+p]H) \qquad (4.14)$$

$$a_n = 1o_n \operatorname{cotn}([n+p]H) - 1o_n \operatorname{cosecn}([n+p]H),$$
 (4.14)

$$d_n = \mathrm{i}c_n \mathrm{cosech}([n+p]H) - \mathrm{i}\hat{c}_n \operatorname{coth}([n+p]H), \qquad (4.15)$$

which we may use to eliminate a_j , d_j , \hat{a}_j , \hat{d}_j . To prepare the system for numerical computation, we truncate the infinite series in (4.11) at the Nth harmonic by setting $\mathbf{a}_n = \mathbf{\hat{a}}_n = \mathbf{0}$ for |n| > N. Substituting the truncated forms of (4.11) into the remaining equations in (4.3)-(4.10) evaluated at the collocation points (3.8), we compile the matrix system

$$\sigma \mathbf{L} \mathbf{x} = \mathbf{R} \mathbf{x},\tag{4.16}$$

where $\mathbf{x} = (b_{-N}, \ldots, b_N, c_{-N}, \ldots, c_N, \hat{b}_{-N}, \ldots, \hat{b}_N, \hat{c}_{-N}, \ldots, \hat{c}_N)^T$, and \mathbf{L} and \mathbf{R} are $(8N+4) \times (8N+4)$ matrices given by

$$\mathbf{L} = \begin{pmatrix} \mathbf{E} & \mathbf{0} & \mathbf{0} & \mathbf{0} \\ \mathbf{0} & \mathbf{E} & \mathbf{0} & \mathbf{0} \\ \mathbf{0} & \mathbf{0} & \mathbf{E} & \mathbf{0} \\ \mathbf{0} & \mathbf{0} & \mathbf{0} & \mathbf{E} \end{pmatrix}, \qquad \mathbf{R} = \begin{pmatrix} \mathbf{0} & \mathbf{A} & \mathbf{0} & \mathbf{A} \\ \mathbf{B} & c\mathbf{G} & \hat{\mathbf{B}} & c\hat{\mathbf{G}} \\ \mathbf{0} & \boldsymbol{\Omega} & \mathbf{0} & \hat{\boldsymbol{\Omega}} \\ \mathbf{\Delta} & c\mathbf{M} & \hat{\boldsymbol{\Delta}} & c\hat{\mathbf{M}} \end{pmatrix},$$
(4.17)

and where all of the submatrices are of size $(2N+1) \times (2N+1)$. Here $\mathbf{E}_{k,l} = \exp\{i(l'+1)\}$

p) ξ_k }, and

$$\begin{aligned} \mathbf{A}_{k,l} &= (l'+p) \Big[\frac{X_{\xi}}{J_0} q_1 \mathbf{E}_{k,l} + Y_{\xi} (q_2 \hat{\mu}_{k,l} - q_1 \nu_{k,l}) \Big], \\ \mathbf{B}_{k,l} &= -(l'+p) \Big[q_1 \Big(F + i(l'+p) Q Y_{\xi} \Big) + Gi + Q X_{\xi} (l'+p) \Big] \mathbf{E}_{k,l}, \\ \mathbf{G}_{k,l} &= -(l'+p) \Big[\frac{i}{J_0} \mathbf{E}_{k,l} + (q_1 \nu_{k,l} - q_2 \hat{\mu}_{k,l}) \Big], \\ \mathbf{\Omega}_{k,l} &= (l'+p) \Big[\frac{\hat{X}_{\xi}}{\hat{J}_0} q_2 \mathbf{E}_{k,l} + \hat{Y}_{\xi} (q_2 \hat{\nu}_{k,l} - q_1 \mu_{k,l}) \Big], \end{aligned}$$
(4.18)
$$\mathbf{\Delta}_{k,l} &= -(l'+p) q_2 \Big[\hat{F} + i(l'+p) \hat{Q} \hat{Y}_{\xi} \Big] \mathbf{E}_{k,l}, \\ \mathbf{M}_{k,l} &= (l'+p) (q_2 \hat{\nu}_{k,l} - q_1 \mu_{k,l}) \end{aligned}$$

and

$$\begin{aligned} \hat{\mathbf{A}}_{k,l} &= (l'+p) \Big[-\frac{X_{\xi}}{J_0} q_2 \mathbf{E}_{k,l} + Y_{\xi} (q_2 \nu_{k,l} - q_1 \hat{\mu}_{k,l}) \Big], \\ \hat{\mathbf{B}}_{k,l} &= (l'+p) q_2 \Big[F + \mathbf{i}(l'+p) Q Y_{\xi} \Big] \mathbf{E}_{k,l}, \\ \hat{\mathbf{G}}_{k,l} &= (l'+p) (q_2 \nu_{k,l} - q_1 \hat{\mu}_{k,l}), \\ \hat{\mathbf{\Omega}}_{k,l} &= (l'+p) \Big[-\frac{\hat{X}_{\xi}}{\hat{J}_0} q_1 \mathbf{E}_{k,l} + \hat{Y}_{\xi} (q_2 \mu_{k,l} - q_1 \hat{\nu}_{k,l}) \Big], \\ \hat{\mathbf{\Delta}}_{k,l} &= (l'+p) \Big[q_1 \Big(\hat{F} + \mathbf{i}(l'+p) \hat{Q} \hat{Y}_{\xi} \Big) - \hat{G}\mathbf{i} - \hat{Q} \hat{X}_{\xi} (l'+p) \Big] \mathbf{E}_{k,l}, \\ \hat{\mathbf{M}}_{k,l} &= -(l'+p) \Big[\frac{\mathbf{i}}{\hat{J}_0} \mathbf{E}_{k,l} + (q_1 \hat{\nu}_{k,l} - q_2 \mu_{k,l}) \Big], \end{aligned}$$
(4.19)

where l' = l - (N + 1), and $q_1 = \operatorname{coth}([l' + p]H)$ and $q_2 = \operatorname{cosech}([l' + p]H)$. All of the terms in the matrix elements are evaluated at the collocation points $\xi = \xi_k$. Also,

$$\mu_{k,l} = i \sum_{j=-N}^{N} u_j \operatorname{cosech}([j+l'+p]H) e^{i(j+l'+p)\xi_k}, \qquad (4.20)$$

$$\nu_{k,l} = i \sum_{j=-N}^{N} u_j \coth([j+l'+p]H) e^{i(j+l'+p)\xi_k}, \qquad (4.21)$$

$$\hat{\mu}_{k,l} = i \sum_{j=-N}^{N} \hat{u}_j \operatorname{cosech}([j+l'+p]H) e^{i(j+l'+p)\xi_k}, \qquad (4.22)$$

$$\hat{\nu}_{k,l} = i \sum_{j=-N}^{N} \hat{u}_j \operatorname{cosech}([j+l'+p]H) e^{i(j+l'+p)\xi_k}, \qquad (4.23)$$

where u_j and \hat{u}_j are the coefficients in the Fourier expansion of $1/J_0$ and $1/\hat{J}_0$ respectively. The expressions (4.20)-(4.23) originate in the non-local terms in (4.3), (4.4), (4.7) and (4.8). To obtain these we have used the facts that for $n \neq 0$

$$T(e^{in\xi}) = i \coth(nH) e^{in\xi}, \qquad S(e^{in\xi}) = i \operatorname{cosech}(nH) e^{in\xi}.$$
 (4.24)

We note that when (l' + p) = 0 in (4.18)-(4.19), we set $(l' + p) \coth([l' + p]H) = 0$ and $(l' + p) \operatorname{cosech}([l' + p]H) = 0$. For the sums in (4.20)-(4.23), when j + l' + p = 0 we set the

corresponding term in each sum to zero in accordance with the principal value definition of the operators (2.7) and (2.8).

The eigenspectrum has the property that if (i) $\{\sigma, p, b_j, c_j, \hat{b}_j, \hat{c}_j\}$ is an eigenset then so are

$$\begin{array}{ll} (ii) \quad \{\sigma^*, -p, b^*_{-j}, c^*_{-j}, \hat{b}^*_{-j}, \hat{c}^*_{-j}\}, & (iii) \quad \{-\sigma, -p, b_{-j}, -c_{-j}, \hat{b}_{-j}, -\hat{c}_{-j}\}, \\ (iv) \quad \{-\sigma^*, p, b^*_j, -c^*_j, \hat{b}^*_j, -\hat{c}^*_j\}. \end{array}$$

These can be shown using arguments similar to those presented by Tiron & Choi (2012) for the case of infinite depth. Given the aforementioned symmetry properties, we may further restrict the range of p for the stability problem to $p \in [0, 1/2]$ (see also Tiron & Choi 2012).

When both the upper and the lower surface is flat, Taylor (1959) showed that two types of small amplitude perturbation are possible: symmetric waves with troughs on the upper wave facing crests on the lower wave, and antisymmetric waves with troughs on the upper wave opposing troughs on the lower waves (see also Squire 1953). Taylor showed that the symmetric waves of period 2π travel at speed $c_s = \sqrt{\tanh(H/2)}$ and the antisymmetric waves travel at speed $c_a = \sqrt{\coth(H/2)}$. As noted above, we are presently working in a frame of reference travelling with the speed of the basic periodic wave whose stability we wish to study. We find that for perturbations about the flat state, $\sigma = \sigma_{s,m}^{\nu}$ or $\sigma_{a,m}^{\nu}$, where

$$\sigma_{s,m}^{\nu} = i\nu \left[p'^3 \tanh(p'H/2) \right]^{1/2} - ip'c_f, \qquad (4.26)$$

$$\sigma_{a,m}^{\nu} = i\nu \left[p'^{3} \coth(p'H/2) \right]^{1/2} - ip'c_{f}, \qquad (4.27)$$

where $\nu = \pm 1$, and p' = p + m for any integer m, and $c_f = c_s$ or c_a . Since $p \in [0, 1/2]$ and we have the symmetries in (4.25), it follows that p' covers the whole real line. Hence formulae (4.26), (4.27) cover all possible symmetric and antisymmetric waves with wavenumber p' written relative to the speed of a symmetric or antisymmetric wave of unit wavenumber. It should be noted that both of the growth rates in (4.26), (4.27) are purely imaginary, corresponding to neutral travelling waves.

The generalised eigenvalue problem (4.16) was solved numerically using the inbuilt MATLAB function **eig**. The level of truncation N was varied according to the base wave under scrutiny to ensure accuracy of the computation. An accuracy check is carried out in section 5. We note that we have verified our numerical results by successfully comparing against independent calculations performed by Dr Z. Wang (2015).

4.1. Time-dependent numerical method

In addition to solving the eigenvalue problem for the growth rates discussed in section 4, we have also solved the unsteady equations (2.1)-(2.4) numerically using a pseudospectral scheme. The unknown variables are represented as Fourier expansions and the spatial derivatives are computed spectrally in Fourier space. The nonlinear terms are computed in real space and the solution is marched forward in time using the fourth order Runge-Kutta method. To handle the nonlocal operators, we use the fact that if

$$\hat{f}(k) = \mathcal{F}[f(\xi)] = \int_{-\infty}^{\infty} f(\xi) \mathrm{e}^{-\mathrm{i}k\xi} \,\mathrm{d}\xi \tag{4.28}$$

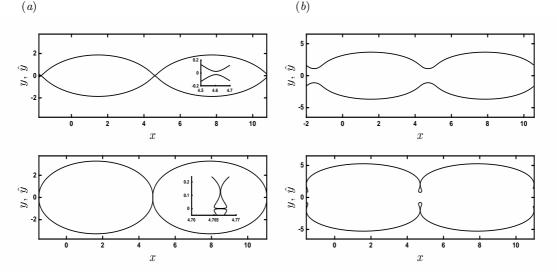


FIGURE 1. Steady symmetric waves (two periods are shown): (a) H = 1 and $c-c_s = -0.35$ [upper panel] and $c-c_s = -0.5785$ [lower panel]. The insets show close-ups near to the high curvature regions. Note that in the lower panel inset the upper/lower waves are very close together but are not actually in contact; (b) H = 4 and $c-c_s = -0.1$ [upper panel] and $c-c_s = -0.22$ [lower panel]. The waves have been translated upwards for display purposes.

then

$$T(f_{\xi}(\xi)) = -\mathcal{F}^{-1}\Big(k \coth(kH)\hat{f}\Big), \qquad S(f_{\xi}(\xi)) = -\mathcal{F}^{-1}\Big(k \operatorname{cosech}(kH)\hat{f}\Big) \quad (k \neq 0),$$

$$T(f_{\xi}(\xi)) = S(f_{\xi}(\xi)) = -(1/H)f \qquad (k = 0).$$
(4.29)

5. Results

The solution space for steady waves is parametrised by H and c. In what follows, we always fix H and vary c to delineate the branch of steady wave profiles and determine their stability. We have checked that for a large value of H we recover the results of the stability calculations of Tiron & Choi (2012) for the infinite depth case. For a fixed finite value of H, symmetric waves bifurcate from $c = c_s$ and antisymmetric waves bifurcate from $c = c_a$. In each case, there is a finite range of c values over which physically meaningful, that is not self-intersecting, steady wave profiles are possible (see Appendix C). At the limit of this range the nonlinear wave profiles always exhibit a trapped air bubble.

5.1. Superharmonic perturbations, p = 0

We begin with a discussion of superharmonic perturbations to symmetric waves. Some steady wave profiles are shown in figure 1 for H = 1 and H = 4 for sample values of the wave speed $c - c_s$. These waves were computed numerically using the method described in section 3. In both cases the limiting profiles, obtained as the deviation from the linear wave speed $|c - c_s|$ increases, have trapped bubbles. The results of the stability calculations for the case H = 1 are shown in figure 2. At $c \approx c_s$ the amplitude of the waves is small and the eigenvalues are all purely imaginary, so that the real part of the growth rate σ_R is zero for the whole spectrum. The imaginary part of the eigenvalue spectrum, σ_I , is plotted against $c - c_s$ in figure 2(a) up to $c - c_s = -0.55$. As $c - c_s \to 0$, the

eigenvalues connect to the theoretical predictions of linear theory (4.26) and (4.27). The real part of the spectrum is shown in figure 2(b). Bubbles of instability appear following the coalescence of pairs of imaginary eigenvalues. Specifically each bubble emerges as two pairs of imaginary eigenvalues collide (in the upper half plane and their reflection in the lower half plane) and move out into the complex plane to form a quartet of complex eigenvalues containing two conjugate pairs fulfilling the symmetries (4.25), two eigenvalues of which are unstable. Two instability bubbles are found over the range shown and these are labelled A and B in the figures. In both panels (a) and (b), we have restricted the range of the imaginary part to $0 < \sigma_I < 15$, but further computations reveal that more collisions occur beyond this range. The eigenspectrum at $c - c_s = -0.35$ is shown in figure 3. We note that a large number of Fourier modes are required to accurately capture the spectrum over the range shown. The figure indicates that for this value of $c - c_s$, the most unstable mode has growth rate $\sigma = 0.357 + 26.9i$. Of course it may be the case that an eigenvalue with imaginary part off the scale shown in the figure has a larger real part than this value. We note that the cluster of 16 eigenvalues toward the bottom of the figure lie on an ellipse (a best-fit ellipse is superimposed in the figure).

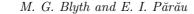
The calculations presented in figure 2 were carried out with N = 128. In table 2 we demonstrate the numerical convergence of the eigenvalue on bubble A in figure 2 at $c - c_s = -0.35$ as N is increased. Evidently the unstable eigenvalue is computed to a high degree of accuracy. To further validate the result, we compare the growth rate of a sample eigenmode from the spectrum found at $c - c_s = -0.35$ with the results of a time-dependent simulation. We select the mode with complex growth rate $\sigma = 0.1758 + 13.45i$ and solve the unsteady equations (2.1)-(2.4) as described in section 4.1. We track the time-evolution of a small perturbation from the base wave with the initial condition

$$y(\xi,0) = Y(\xi) + \tilde{y}(\xi,0), \quad \tilde{y}(\xi,0) = \epsilon \left[\sum_{n=-N}^{N} \tilde{y}_{1n} e^{in\xi} + \sum_{n=-N}^{N} \tilde{y}_{2n} e^{in\xi}\right]$$
(5.1)

where the coefficients \tilde{y}_{1n} and \tilde{y}_{2n} correspond to the eigenfunctions associated with σ and σ^* respectively, and we choose $\epsilon = 10^{-4}$ to facilitate comparison with linear theory. The symmetry properties of the eigensets (4.25) for p = 0 guarantee that $y(\xi, 0)$ in (5.1) is real. Analogous initial conditions are imposed for b, ϕ and $\hat{\phi}$. Consistent with the eigenvalue calculation, we fix the Bernoulli constant $\mathcal{B}(t)$ during the time-integration at the value corresponding to the steady wave solution. The perturbation \tilde{y} is shown in figure 4(a) at time t = 2.0 (note that in this case $\tilde{b} = -\tilde{y}$) and is seen to closely resemble the prediction of linear theory. Figure 4(b) shows the time evolution of the logarithm of the perturbation wave height, $L = \log(\max(\tilde{y}) - \min(\tilde{y}))$. This oscillates while growing at an exponential rate which convincingly matches the prediction of linear theory (shown with a broken line in the figure).

As H is increased, the bubbles of instability with complex eigenvalues identified in figure 2 shift to larger values of $|c-c_s|$ and eventually beyond the point where the steady profiles self-intersect and become non-physical. Stability graphs for H = 4 are presented in figure 5. Recall that at $c = c_s$ the spectrum is purely imaginary. At $c - c_s \approx -0.02$ the imaginary eigenvalue which is smallest in modulus collides with its conjugate counterpart at zero and forms a pair of real eigenvalues of opposite sign producing instability. Again we confirm the instability by performing a time-dependent simulation. We select the mode with $\sigma = 0.06083$ at $c - c_s = -0.1$ and apply the initial condition

$$y(\xi,0) = Y(\xi) + \tilde{y}(\xi,0), \quad \tilde{y}(\xi,0) = \epsilon \left[e^{i\xi} \sum_{n=-N}^{N} \tilde{y}_{1n} e^{in\xi} + e^{-i\xi} \sum_{n=-N}^{N} \tilde{y}_{2n} e^{in\xi} \right],$$
(5.2)



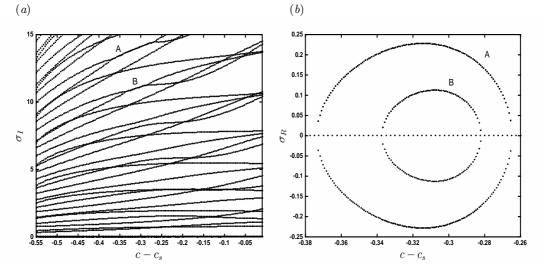


FIGURE 2. Eigenvalues for symmetric waves with H = 1: (a) Imaginary part, σ_I and (b) real part σ_R versus relative wave speed $c - c_s$ for superharmonic disturbances, p = 0. Bubbles of instability are labelled A and B.

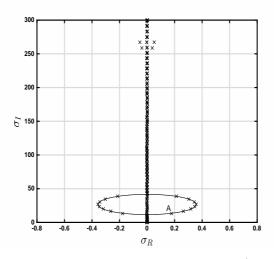


FIGURE 3. The eigenvalue spectrum for superharmonic disturbances (p = 0) for symmetric waves with H = 1 at $c - c_s = -0.35$. The solid lines are best-fit ellipses. The spectrum was computed using N = 512. The label A indicates the eigenvalue laying on loop A in figure 2. Eigenvalues in the lower half are the reflection of those in the upper half plane.

where the coefficients \tilde{y}_{1n} correspond to the eigenmode for σ when p = 1 and \tilde{y}_{2n} to the eigenmode for σ when p = -1. As before we set $\epsilon = 10^{-4}$ to capture the linear regime. The results are shown in figure 6(a) and confirm excellent agreement between the linear theory and the unsteady calculation.

As H is increased further, the point of collision at which the real mode emerges in figure 5(b) moves to the right toward $c - c_s = 0$. At the same time the size of σ_R at a fixed $c - c_s$ decreases in magnitude. This is clear from the plot in figure 6(b) which illustrates the decay of the real eigenvalue with increasing H at a rate proportional to $\exp(-H/2)$.

N	$\sigma^{(A)}$
32	0.1715586 + 13.4004857i
64	0.1757873 + 13.4481326i
128	0.1757873 + 13.4481326i
256	0.1757873 + 13.4481326i

TABLE 1. Accuracy check for the unstable eigenvalue on loop A, here labelled $\sigma^{(A)}$, at $c - c_s = -0.35$ in figure 2. The tolerance for the Newton iterations for the base wave calculation (see section 3) is $\delta = 10^{-11}$.

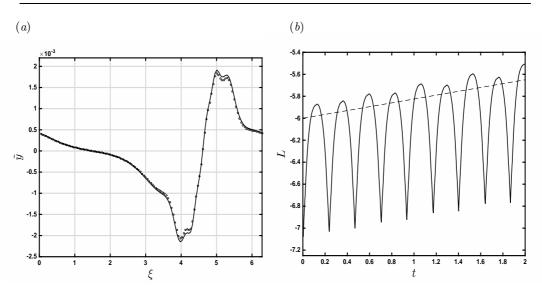


FIGURE 4. Symmetric case for H = 1, $c - c_s = -0.35$. Time evolution of a superharmonic normal mode with $\sigma = 0.1758+13.45$, shown with a solid line, using initial condition (5.1) with $\epsilon = 10^{-4}$. Panel (a) shows the perturbation \tilde{y} (note that $\tilde{b} = -\tilde{y}$) at t = 2 compared with the eigenfunctions from the linear theory of section 4, shown with circles. Panel (b) shows $L = \log(\max(\tilde{y}) - \min(\tilde{y}))$ versus time. The broken line with slope 0.1758 is shown for comparative purposes.

We now turn to superharmonic perturbations for antisymmetric waves. Sample wave profiles at H = 1 are shown in figure 7. For this value of H, physically meaningful wave profiles exist over the range $0 \le c - c_a \le 0.73$. The limiting profiles have trapped bubbles, as shown in figure 7(b). Over this range, we identify two bubbles of instability provoked by the collision of purely imaginary eigenvalues. The bubbles of instability are shown in the upper and lower panels of figure 8(b) and the collisions are shown in 8(a). As for the symmetric case we provide corroborating evidence for the instability by performing a time-dependent simulation using the eigenfunction associated with the most unstable mode as initial condition via (5.1). We select the value $c - c_a = 0.27$ for which the most unstable mode has eigenvalue $\sigma = 0.00765 + 0.99486$. The result of the simulation is shown in figure 9(a). As can be seen from the upper panel, at t = 20 the numerical solution coincides with the linear eigenfunction, shown with circles. The lower panel

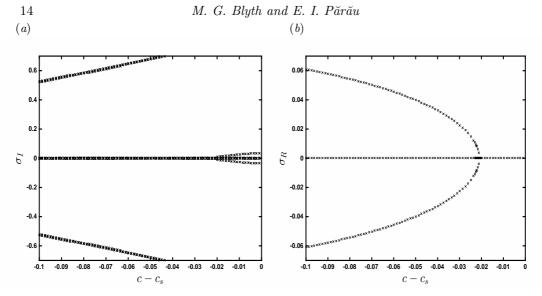


FIGURE 5. Eigenvalues for symmetric waves with H = 4: (a) Imaginary part, σ_I and (b) real part, σ_R , versus relative wave speed $c - c_s$ for superharmonic disturbances, p = 0.

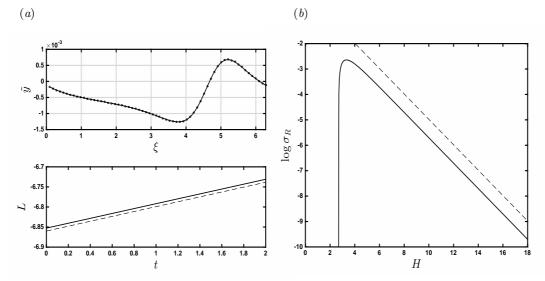


FIGURE 6. (a) Symmetric case for H = 4, $c - c_s = -0.1$. Time evolution of a superharmonic normal mode with $\sigma = 0.06083$ using initial condition (5.1) with $\epsilon = 0.0001$. The upper panel shows the perturbation \tilde{y} (note that $\tilde{b} = \tilde{y}$) at t = 2 compared with the eigenfunctions from the linear theory of section 4, shown with circles. The lower panel shows $L = \log(\max(\tilde{y}) - \min(\tilde{y}))$ versus time. The broken line with slope 0.06083 is shown for comparative purposes. (b) Variation of $\log \sigma_R$, where σ_R is the positive real eigenvalue, with H for the fixed value $c - c_s = -0.1$. The broken line has slope -1/2 and is included for illustration.

shows that the amplitude of the perturbation wave is growing at a rate in line with prediction of the linear theory, indicated by the broken line.

In general for the antisymmetric case non-intersecting steady waves exist for $c \ge c_a$ when H is smaller than about 2.29, and for $c \le c_a$ when H is larger than about 2.34. In a small window between these two extremes we find that non-intersecting steady waves are present for both $c < c_a$ and $c > c_a$. Figure 9(b) shows an example inside this window at

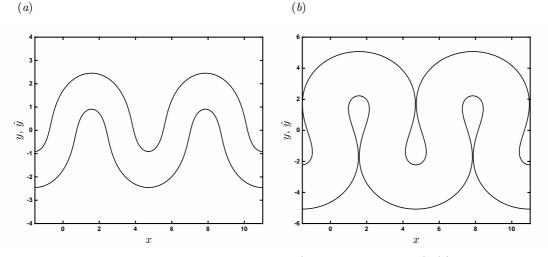


FIGURE 7. Steady antisymmetric waves at H = 1 (two periods are shown): (a) $c - c_a = 0.26$ and (b) $c - c_a = 0.73$. The waves have been translated upwards for display purposes.

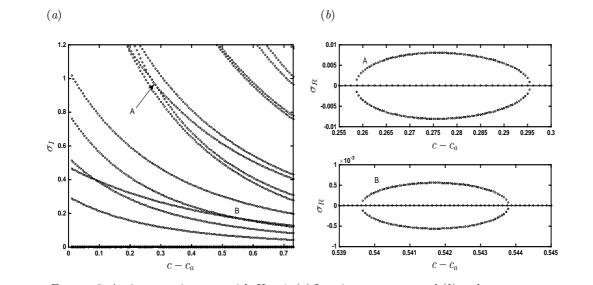


FIGURE 8. Antisymmetric waves with H = 1: (a) Imaginary part, σ_I and (b) real part σ_R versus relative wave speed $c - c_a$ for superharmonic disturbances, p = 0. Bubbles of instability are marked 'A' and 'B'.

H = 2.3215. Note that this branch was computed numerically using the present method; we have confirmed that it coincides with that obtained using Kinnersley's exact formulae given in Appendix D. The diamond in the figure indicates the presence of a small bubble of instability.

5.2. Subharmonic perturbations, $p \neq 0$

Stability results for subharmonic perturbations with p = 1/3 on the main symmetric branch for the case H = 1.885 are shown in figure 10. At $c - c_s = 0$ the eigenvalues are all purely imaginary and are given by (4.26) and (4.27). Two purely imaginary eigenvalues coalesce at $c - c_s \approx -0.03$, and another pair at $c - c_s \approx -0.05$ to create pairs of complex

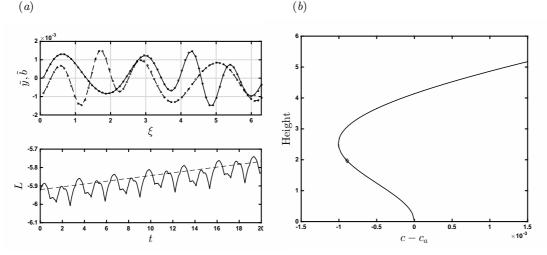


FIGURE 9. (a) Time evolution of a superharmonic normal mode for H = 1 with $\sigma = 0.06083$ using initial condition (5.1) with $\epsilon = 0.0001$. The upper panel shows the perturbation \tilde{y} (solid line) and \tilde{b} (broken line) at t = 20 compared with the eigenfunctions from the linear theory of section 4, shown with circles. The lower panel shows $L = \log(\max(\tilde{y}) - \min(\tilde{y}))$ versus time. The broken line with slope 0.00765 is shown for comparative purposes. (b) Antisymmetric wave branch for H = 2.3215 showing wave height $\max(Y) - \min(\hat{Y})$ versus $c - c_a$. The diamond marks a small region of instability.

eigenvalues. Two more such eigenvalue collisions occur in the figure at $c - c_s \approx -0.29$ and $c - c_s \approx -0.31$.

Figure 11 shows the eigenvalue spectrum for the antisymmetric branch when H = 2.0 for subharmonic perturbations with p = 1/3. At $c - c_a = 0$ the eigenvalues are all purely imaginary. Two of these collide at $c - c_a \approx 0.01$ to form a complex pair with non-zero real part, corresponding to instability. Two more purely imaginary eigenvalues coalesce at $c - c_a \approx 0.03$ to form a complex pair which splits into two purely imaginary values again at $c - c_a \approx 0.043$. One of these merges with another purely imaginary eigenvalue at $c - c_a \approx 0.044$ to form a further complex pair. The eigenvalue spectrum for this case at $c - c_a \approx 0.044$ to form a further complex pair. The eigenvalue spectrum for this case at $c - c_a \approx 0.044$ is shown in figure 12. The structure of the spectrum is notable as it features a figure-of-eight type shape together with a pair of elliptical bubbles (a close-up of the latter in the upper half plane is shown in figure 12b). The cruciform structure of the spectrum around the origin is a result of the quadrifold symmetry of the problem (see 4.25). Similar features have been reported by Deconinck & Oliveras (2011) in their work on gravity waves on water of finite depth.

The domains of subharmonic instability are shown in figure 13 for symmetric and antisymmetric waves when H = 2. In both cases for each $p \neq 0$ there is a critical value of the wave speed c which separates the stable and unstable regions. When c is close to the long wave limit the curves dividing the regions of stability and instability are very well approximated by quadratic curves, with some exceptions (see figure 13(b) inset).

5.3. Bifurcated base wave

Blyth & Vanden-Broeck (2004) found new solutions for capillary waves on a fluid sheet by identifying bifurcations from the symmetric solution branch. They found that there are up to three such bifurcations, depending on the flux through the sheet. They also reported that there are no bifurcations from the antisymmetric branch. According to Choi & Camassa (1999), the flux Q^* in the sheet is related to the conformal modulus H

(b)

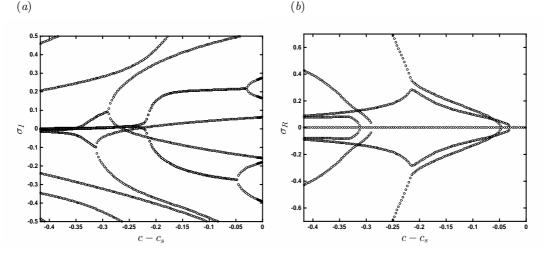


FIGURE 10. Subharmonic perturbations, p = 1/3, for the main symmetric solution branch with H = 1.885. (a) Imaginary part σ_I and (b) real part σ_R . The branch terminates at $c - c_s = -0.417$ where the profiles exhibit trapped bubbles.

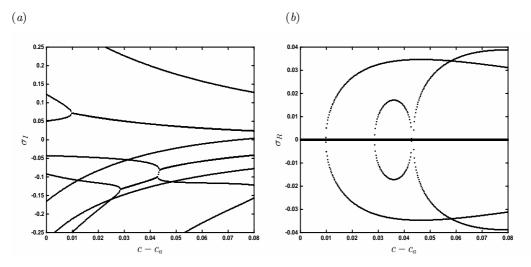


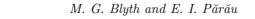
FIGURE 11. Subharmonic perturbations, p = 1/3, for the antisymmetric solution branch with H = 2. (a) Imaginary part σ_I and (b) real part σ_R . The branch terminates at $c - c_a = 0.08$ where the profiles feature trapped bubbles.

by $Q^* = cH$. It will also be helpful to relate this to the nondimensional flux parameter utilised by Blyth & Vanden-Broeck (2004), namely $Q = Q^*/(c\lambda)$. In fact we have the relation

$$H = \lambda Q = 2\pi Q, \tag{5.3}$$

where we recall that we have set the period of the waves to be $\lambda = 2\pi$. Assuming that Q is such that there are three bifurcation branches, we label these branches 1, 2 and 3 to follow the convention of Blyth & Vanden-Broeck (2004).

To detect the bifurcation to branches 1 and 2, Blyth & Vanden-Broeck (2004) found that it is necessary to include three wave profiles in the computational domain on the main branch. To obtain this branch, we therefore work on a computational domain of



18

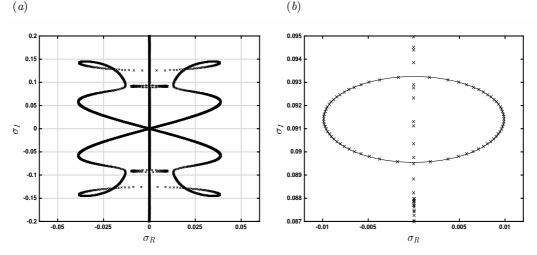


FIGURE 12. (a) Eigenvalue spectrum for $p \in (0, 1)$ for the antisymmetric solution branch with H = 2 at $c - c_a = 0.04$. (b) Close up of part of (a). In (b) a best-fit ellipse is superimposed. Note that the eigenvalues are dense around the curves shown in (a) and (b) but only a finite number of eigenvalues are represented.

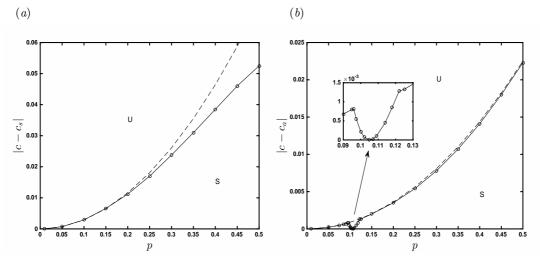


FIGURE 13. Phase diagrams showing regions of subharmonically stability (S) and instability (U) for (a) symmetric waves and (b) antisymmetric waves, both for H = 2.0. The broken lines are fitted quadratic curves. In (b) is shown a blow-up of the irregular behaviour around p = 0.1.

size 6π which includes three fundamental waves of period 2π . This permits us to move from the main symmetric branch onto either branch 1 or branch 2. Moving along either branch 1 or branch 2 from the bifurcation point, the wave profiles immediately deform such that they have period 6π . Typical profiles along branches 1 and 2 can be seen in figures 5 and 6 of Blyth & Vanden-Broeck (2004), which are reported for Q = 0.1. It is important to note that because the base wavelength jumps by a factor of three as we move from the main solution branch to branch 1 or 2, the value of Q also changes by a factor of 3.

The bifurcation to branch 3 coincides with the collision of a pair of imaginary eigenvalues at the origin of the complex σ plane to form a pair of real eigenvalues of the same

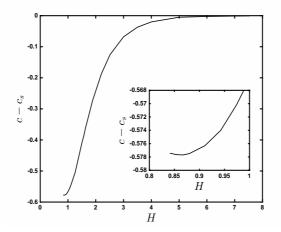


FIGURE 14. The locus of the bifurcation to branch 3 as H varies. The inset shows a close-up near the minimum.

magnitude and opposite sign. In figure 14(a) we plot the locus of the bifurcation point, computed as the point at which the real eigenvalue pair emerges, traced out as H varies. As H increases the bifurcation point gets closer and closer to the zero amplitude (flat free surface) steady solution. As H decreases, the bifurcation to branch 3 occurs further and further along the main branch, corresponding to increasingly steep, nonlinear waves. However, the bifurcation always occurs before the steepest wave with a trapped bubble is reached. The curve in figure 14 reaches a minimum and then begins to turn upwards. This is seen more clearly in the inset, which shows a magnified portion of the curve around the turning point. Significant numerical problems are faced when trying to trace the curve to smaller H than shown.

We now focus on the case H = 1.885 (Q = 0.3). In the upper panel of figure 15(a) we show the eigenvalue spectrum on the main symmetric branch of solutions at two values of $c - c_s$ beyond the bifurcation point. Therefore the collision of the imaginary pair at the origin of the complex σ plane has already occurred, and a \pm real pair of eigenvalues is visible in the spectrum for each $c - c_s$. The collision occurs at $c - c_s = -0.274$ marking the bifurcation to branch 3. On this bifurcation branch the wave profiles have the same wavelength as those on the main branch, namely $\lambda = 2\pi$. We note that the most unstable mode is either given by a complex eigenvalue (as for $c - c_s = -0.276$ - see the circular symbols) or by the purely real eigenvalues (as for $c - c_s = -0.417$ - see the cross symbols). The lower panel of figure 15(a) shows the locus of the real eigenvalues after the collision as $c - c_s$ varies. In figure 15(b) we show instability bubbles on the bifurcation branch 3. This branch terminates at $c - c_s = -0.294$ where the waves enclose trapped bubbles (for sample profiles see Blyth & Vanden-Broeck (2004)). Only eigenvalues with $|\sigma_I| < 550$ are plotted. Accurate computation of eigenvalues with larger imaginary part (in modulus) requires a prohibitively large value of N. While much of the branch is evidently unstable, we observe several windows of stability (assuming that there are no unstable eigenvalues in these windows with imaginary part larger than 550).

Figure 16(a) shows the eigenvalues σ for superhamonic perturbations, p = 0, computed along branch 1 with Q = 0.1. We emphasise the point made above that as we move off the main branch where Q = 0.3 onto the bifurcation branch, the value of Q changes

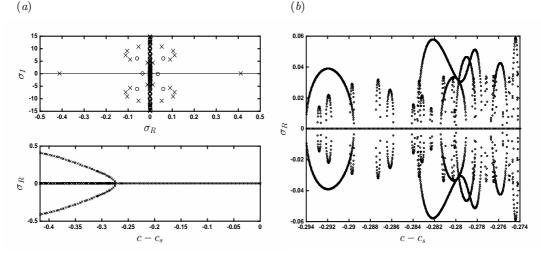


FIGURE 15. Superharmonic perturbations, p = 0, for H = 1.885 (Q = 0.3). (a) Upper panel: Eigenspectrum at $c - c_s = -0.276$ (o) and $c - c_s = -0.417$ (x). Lower panel: σ_R for the unstable eigenvalues which emerge from a collision at the origin in complex σ plane and then move out along the real axis as $c - c_s$ decreases. The collision occurs at $c - c_s = -0.274$. (b) σ_R along branch 3. The bifurcation point is at $c - c_s = -0.274$. In (b) only the eigenvalues with $|\sigma_I| < 550$ are plotted. The calculation for (b) was done with N = 512.

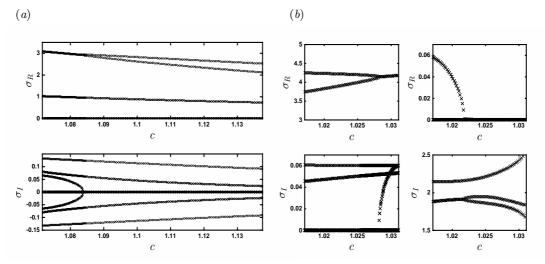


FIGURE 16. Real and imaginary parts of σ for superharmonic perturbations, p = 0, along (a) branch 1 and (b) branch 2, both for Q = 0.1.

by a factor of three. The bifurcation from the main branch occurs at the left-hand-side of the figure, where c = 1.0716, and the steepest waves featuring trapped bubbles are encountered at the right hand side, where c = 1.1375. In order to relate the eigenvalues computed at the bifurcation point, c = 1.0716 to those computed on the main branch, it is necessary to make the transformation $\sigma \rightarrow 3\sqrt{3}\sigma$. This transformation follows according to the timescale used in (3.1) and the shift in wavelength by a factor of three. We have confirmed that on making this transformation, all the of eigenvalues at the bifurcation point in the computation on branch 1 with $\lambda = 2\pi$ and p = 0 coincide with those obtained

from the union of the eigensets for p = 0 and $p = \pm 1/3$ in the main branch computation with $\lambda = 2\pi/3$.

Figure 16(b) shows the eigenvalues σ for superhamonic perturbations, p = 0, computed along branch 2 with Q = 0.1. In order to see clearly the important features, we have split the diagram into four panels. The bifurcation point from the main branch occurs at c =1.031 and the branch terminates with profiles in self-contact and with trapped bubbles at c = 1.017. The two left panels shows the merging of a pair of complex eigenvalues to form a real pair at c = 1.0281. The right panels show the collision of a pair of purely imaginary eigenvalues, which emerge from the bifurcation point at c = 1.031, to form a complex pair at c = 1.0217.

6. Concluding remarks

We have conducted a linear stability analysis of steadily travelling waves on fluid sheets of finite thickness. We have examined the stability of the solutions presented by Kinnersley (1976) and the additional solutions which appear as bifurcations from the symmetric Kinnersley branch identified by Blyth & Vanden-Broeck (2004). Our main result is that both symmetric and antisymmetric Kinnersley waves are in general unstable to superharmonic perturbations. The waves are also unstable to subharmonic perturbations. Where we have found instability by computing eigenvalues, we have confirmed its presence by numerical integration of the full time-dependent equations from a suitable initial condition. For small amplitude waves the growth rates in the linear stability problem are purely imaginary. The instability arises either as a collision of two purely imaginary eigenvalues at zero or away from zero. The former case is clearly permitted by the theory of MacKay & Saffman (1986).

The latter case is less clear as MacKay & Saffman stipulate that when two non-zero eigenvalues collide a necessary condition for instability is that they have different Krein signatures. Furthermore, MacKay (1987) showed that an eigenvalue cannot change its signature under the continuous change of a parameter; in our work we have continuously varied the wave speed c for a fixed H (see for example figure 2). We have calculated the Krein signature of the purely imaginary eigenvalues for perturbations about the flat state; details are provided in Appendix D. Referring to the particular case studied in figure 8 for antisymmetric base waves, we have computed the signature for all eigenvalues shown in the figure at the flat state $c - c_a = 0$ (see table 2 in Appendix D). We find that the two eigenvalues which eventually collide at $c - c_a = 0.54$ have the same signature at the flat state. If signature is preserved under the continuous change of a parameter (here $c - c_a$), this would appear to suggest that the instability bubble labelled B in figure 8 arises through a collision of eigenvalues of the same signature in direct contradiction of the Mackay & Saffman theory.

We may try to explain this apparent contradiction as follows. First, we note that in figure 8, the lower of the two eigenvalues which ultimately takes part in the collision, namely $\sigma_{s,m}^{\nu} = 0.474$, crosses another ($\sigma_{s,m}^{\nu} = 0.530$) at $c - c_a \approx 0.1$, and that these two eigenvalues involved in the crossing have opposite signature (see table 2). It may be the case that signature is exchanged during an eigenvalue crossing, so that the signature of the lower eigenvalue switches from positive to negative prior at the crossing at $c - c_a \approx 0.1$ without producing instability. This possibility appears to be consistent with the theory of MacKay (1987). Alternatively, it is possible that in our case signature is preserved under a continuous parameter change for a non-degenerate Hamiltonian system. We recall that for such a system there exists a non-degenerate symplectic form which induces a

M. G. Blyth and E. I. Părău

Hamiltonian flow,

$$JZ_t = \nabla_Z \mathcal{H},\tag{6.1}$$

where \mathcal{H} is the Hamiltonian and J is a non-singular matrix. Following Benjamin & Olver (1982) and Bridges & Donaldson (2011), we assume that we may write our system (in a frame of reference moving with the base wave) in the Hamiltonian form (6.1) with $Z(\xi,t) = (x, y, \hat{x}, \hat{y}, \phi, \hat{\phi})^T$ and where J is a 6×6 matrix whose elements are derivatives of the components of Z_{ξ} . Importantly, in this case (6.1) is degenerate since J is singular; in particular the kernel of J contains the vector Z_{ξ} (Bridges & Donaldson 2011). Accordingly the associated symplectic form is degenerate and the conditions of the theory of MacKay (1987) are not satisfied.

Appendix A. Derivation of the governing equations

We follow closely the derivation given by Choi & Camassa (1999) for the case of a flat bottom. We note that similar equations have been derived by Viotti *et al.* (2014) for a prescribed, fixed bottom shape. Our derivation allows for both an upper and a lower deformable surface.

Consider one period of the flow in a frame of reference moving at speed c in the physical x^*y^* plane within the region $0 \le x^* \le \lambda$ and $b^*(x^*, t) \le y^* \le h^*(x^*, t)$. We conformally map this region to the rectangular box in the complex $\xi\eta$ plane, $0 \le \xi \le \lambda$, $-H \le \eta \le 0$, where H is the conformal modulus which depends on time. We note that we choose the length of the rectangular box to be the same as the period in the physical plane. The mapping is given by $x^* + iy^* = f(\xi, \eta) + ig(\xi, \eta)$, where the right hand side is an analytic function in the mapped domain. The mapping is determined by solving the Laplace problem,

$$g_{\xi\xi} + g_{\eta\eta} = 0,$$

 $g = y(\xi, t) \text{ at } \eta = 0, \quad g = \hat{y}(\xi, t) \text{ at } \eta = -H,$ (A 1)

where $y(\xi, t) = h^*[x^*(\xi, 0, t), t]$ and $\hat{y}(\xi, t) = b^*[x^*(\xi, -H, t), t]$. It is convenient to express the mapped surface locations as Fourier series by writing

$$y(\xi,t) = \sum_{n=-\infty}^{\infty} a_n(t) \mathrm{e}^{\mathrm{i}nk\xi}, \qquad \hat{y}(\xi,t) = \sum_{n=-\infty}^{\infty} b_n(t) \mathrm{e}^{\mathrm{i}nk\xi}$$
(A 2)

where $k = 2\pi/\lambda$. The solution to (A 1) is found readily using the method of separation of variables, and is given by

$$g = a_0 + (a_0 - b_0)\eta/H + \sum' \left[a_n \frac{\sinh(nk[\eta + H])}{\sinh(nkH)} - b_n \frac{\sinh(nk\eta)}{\sinh(nkH)} \right] e^{ink\xi}, \quad (A3)$$

where the primed sum is over $n = -\infty$ to $n = \infty$ excluding n = 0. Making use of the Cauchy-Riemann equations, it follows that

$$x_{\xi} = 1 - T(y_{\xi}) + S(\hat{y}_{\xi}), \qquad \hat{x}_{\xi} = 1 - S(y_{\xi}) + T(\hat{y}_{\xi}), \qquad (A4)$$

where $x(\xi, t) = x^*(\xi, 0, t)$ and $\hat{x}(\xi, t) = x^*(\xi, -H, t)$. The nonlocal operators T and S are defined in (2.7) and (2.8).

The fluid problem for the stream function $\Psi(\xi,\eta)$ in the mapped plane is stated as

$$\Psi_{\xi\xi} + \Psi_{\eta\eta} = 0,$$

$$\Psi = \psi(\xi, t) \quad \text{on} \quad \eta = 0, \qquad \Psi = \hat{\psi}(\xi, t) \quad \text{on} \quad \eta = -H, \tag{A 5}$$

where

$$\psi(\xi,t) = \sum_{n=-\infty}^{\infty} \psi_n e^{ink\xi}, \qquad \hat{\psi}(\xi,t) = \sum_{n=-\infty}^{\infty} \hat{\psi}_n e^{ink\xi}, \qquad (A 6)$$

and the coefficients α_n , β_n are to be found. The solution is

$$\Psi = \psi_0 + (\psi_0 - \hat{\psi}_0)\eta/H + \sum' \left[\psi_n \frac{\sinh(nk[\eta + H])}{\sinh(nkH)} - \hat{\psi}_n \frac{\sinh(nk\eta)}{\sinh(nkH)}\right] e^{ink\xi}.$$
 (A 7)

Since $\Phi + i\Psi$, where Φ is the velocity potential, is analytic in the mapped domain, we can extract from (A 7) that

$$\phi_{\xi} = \frac{\psi_0 - \hat{\psi}_0}{H} - T(\psi_{\xi}) + S(\hat{\psi}_{\xi}), \qquad \hat{\phi}_{\xi} = \frac{\psi_0 - \hat{\psi}_0}{H} - S(\psi_{\xi}) + T(\hat{\psi}_{\xi}), \qquad (A8)$$

where $\phi(\xi, t) = \Phi(\xi, 0, t)$ and $\hat{\phi}(\xi, t) = \Phi(\xi, -H, t)$.

The kinematic conditions at the upper and lower surfaces are written in the mapped plane as

$$y_t x_{\xi} - x_t y_{\xi} = -\psi_{\xi}, \qquad \hat{y}_t \hat{x}_{\xi} - \hat{x}_t \hat{y}_{\xi} = -\hat{\psi}_{\xi}.$$
 (A 9)

Following Choi & Camassa (1999), we note that z_t/z_{ξ} is analytic inside the flow domain, where $z = x^* + iy^*$. From (A 9) it follows that

$$\operatorname{Im}\left(\frac{z_t}{z_{\xi}}\right)_{\eta=0} = -\frac{\psi_{\xi}}{J}, \qquad \operatorname{Im}\left(\frac{z_t}{z_{\xi}}\right)_{\eta=-H} = -\frac{\hat{\psi}_{\xi}}{\hat{J}}.$$
 (A 10)

The Jacobians J and \hat{J} were defined in (2.5). Exploiting the analyticity of z_t/z_{ξ} and proceeding via separation of variables as above, we derive the relations

$$\operatorname{Re}\left(\frac{z_t}{z_{\xi}}\right)_{\eta=0} = q(t) + T\left(\psi_{\xi}/J\right) - S(\hat{\psi}_{\xi}/\hat{J}), \qquad (A\,11)$$

$$\operatorname{Re}\left(\frac{z_t}{z_{\xi}}\right)_{\eta=-H} = \hat{q}(t) + S\left(\psi_{\xi}/J\right) - T(\hat{\psi}_{\xi}/\hat{J}), \qquad (A\,12)$$

for arbitrary functions q(t), $\hat{q}(t)$. In deriving (A 11) we have exploited the fact that $m(\psi_{\xi}/J) = m(\hat{\psi}_{\xi}/\hat{J})$, which itself can be demonstrated by applying Cauchy's theorem to z_t/z_{ξ} in the mapped domain. Recall that the average $m(\cdot)$ was defined in (2.9). Noting that $\operatorname{Re}(z_t/z_{\xi}) = (x_t x_{\xi} + y_t y_{\xi})/J$, we solve the first of (A 10) and (A 11) to obtain

$$x_t = x_{\xi} \left[T\left(\psi_{\xi}/J\right) - S(\hat{\psi}_{\xi}/\hat{J}) \right] + y_{\xi}\psi_{\xi}/J, \tag{A13}$$

$$y_t = y_{\xi} \left[T\left(\psi_{\xi}/J\right) - S(\hat{\psi}_{\xi}/\hat{J}) \right] - x_{\xi}\psi_{\xi}/J.$$
(A 14)

Similarly we solve the second of (A 10) and (A 12) to find

$$\hat{x}_t = \hat{x}_{\xi} \left[S(\psi_{\xi}/J) - T(\hat{\psi}_{\xi}/\hat{J}) \right] + \hat{y}_{\xi} \hat{\psi}_{\xi}/\hat{J},$$
 (A 15)

$$\hat{y}_t = \hat{y}_{\xi} \left[S(\psi_{\xi}/J) - T(\hat{\psi}_{\xi}/\hat{J}) \right] - \hat{x}_{\xi} \hat{\psi}_{\xi}/\hat{J}.$$
(A 16)

Following Choi & Camassa (1999) and Tiron & Choi (2012) we derive the Bernoulli

M. G. Blyth and E. I. Părău

equations on the upper surface and lower surface respectively,

$$\phi_t + \left[S(\hat{\psi}_{\xi}/\hat{J}) - T(\psi_{\xi}/J) \right] \phi_{\xi} + \frac{1}{2J} \left(\phi_{\xi}^2 - \psi_{\xi}^2 \right) + (\gamma/\rho)\kappa = \mathcal{B}(t), \tag{A17}$$

$$\hat{\phi}_t + \left[T(\hat{\psi}_{\xi}/\hat{J}) - S(\psi_{\xi}/J)\right]\hat{\phi}_{\xi} + \frac{1}{2\hat{J}}\left(\hat{\phi}_{\xi}^2 - \hat{\psi}_{\xi}^2\right) - (\gamma/\rho)\hat{\kappa} = \mathcal{B}(t), \tag{A18}$$

where $\mathcal{B}(t)$ is the Bernoulli constant.

The importance of the time-dependence of the conformal modulus H has recently been discussed by Turner & Bridges (2015). Indeed, these authors have demonstrated that treating H as a constant in a time-dependent calculation leads to erroneous results. However, for small amplitude wave calculations such as those presented in this paper, the error is of next order and does not compromise the integrity of our conclusions, which are based on calculations assuming a constant value of H.

Appendix B. Formulations for steady waves

It is instructive to compare our formulation of the problem for steadily propagating waves with that adopted by Kinnersley (1976). In particular we attempt to obviate potential confusion over the presence of a Bernoulli constant in our formulation, and that of others (e.g. Blyth & Vanden-Broeck 2004; Constantin & Strauss 2010; Blyth *et al.* 2011) and the absence of an explicitly-mentioned Bernoulli constant in Kinnersley's problem. (The issue of the Bernoulli constant is also discussed in the recent paper by Vasan & Deconinck 2013). Kinnersley's approach begins in a fixed (x, y) frame of reference relative to the propagating wave moving in the x direction, for which Bernoulli's condition on the upper free surface reads

$$\tilde{\phi}_t + \frac{1}{2} \left(\tilde{\phi}_x^2 + \tilde{\phi}_y^2 \right) + \frac{\gamma \kappa}{\rho} = C(t), \tag{B1}$$

where ϕ is the velocity potential and C(t) is the Bernoulli constant. The latter is removed by the transformation $\phi^* = \tilde{\phi} - \int_0^t C(t') dt$. Changing to a frame of reference travelling with the wave at the crest speed c_k , we introduce the travelling-wave coordinate $z = x - c_k t$ and the shifted potential $\phi = \phi^* + c_k z$ (compare Groves & Toland 1997). Substituting into (B 1) we find

$$\frac{1}{2}\left(\phi_z^2 + \phi_y^2\right) + \frac{\gamma\kappa}{\rho} = \frac{1}{2}c_k^2,\tag{B2}$$

where we have set $\hat{\phi}_t = 0$ on the assumption of steady flow in the travelling frame. Kinnersley constructed exact solutions to the Laplace equation for $\hat{\phi}$ subject to the dynamic boundary condition (B 2).

In our formulation, we solve the problem in the travelling wave frame with the dynamic boundary condition,

$$\frac{1}{2}\left(\phi_z^2 + \phi_y^2\right) + \frac{\gamma\kappa}{\rho} = \mathcal{B}.$$
(B3)

where \mathcal{B} is the time-independent Bernoulli constant. This equation has been derived by writing down the Euler momentum equation directly within the travelling wave-frame and integrating once. Introducing the conformal mapping discussed in section 2 and in Appendix A, we obtain the boundary conditions (3.4) on the upper (and lower) surfaces.

To rationalise the two approaches, we compare (B 2) with (B 3) and deduce that $c_k^2 =$

 $2\mathcal{B}$, so that our Bernoulli constant can be related to the speed of propagation of the waves relative to some inertial frame of reference.

Appendix C. Kinnersley's exact solutions for travelling waves

Kinnersley (1976) presented exact solutions in terms of elliptic functions, working from a slightly different statement of the problem, as is explained in Appendix B. Kinnersley's waves are classified as a two-parameter family according to the value of his parameter B, which is related to the flux in the fluid sheet, and his parameter $k \in (0, 1)$, which acts as a kind of measure of the fluid depth. Our waves are parameterised by c and H. For symmetric waves the transformation from Kinnersley's parameter set to ours is effected by taking

$$H = \frac{\pi B}{K(k)}, \qquad c = \left(\frac{2T}{\pi \rho c_k}\right) k^{\prime 2} K(k) \operatorname{sn}(B, k') \operatorname{cd}(B, k') \tag{C1}$$

where $k' = \sqrt{1-k^2}$, K(k) is the complete elliptic integral of the first kind, and sn and cd are Jacobi elliptic functions with modulus k' (see, for example, Byrd & Friedman 1971). Here c_k is the crest speed adopted by Kinnersely. It is related to our Bernoulli constant through $c_k = \sqrt{2\mathcal{B}}$ (see Appendix B). Using equations (35), (38) and (40) of Kinnersley (1976), we obtain the formula for the symmetric wave crest speed,

$$c_k = \left(\frac{4T\kappa_s}{\rho\lambda}\right)^{1/2} \left(1 + \frac{\kappa_s^2 a_s^2}{\lambda^2}\right)^{-1/4} \left(1 + \frac{k^2 \lambda^2}{\kappa_s^2 a_s^2}\right)^{-1/4}, \qquad \frac{a_s}{\lambda} = \frac{k}{\kappa_s} \operatorname{sc}(B, k'), \quad (C\,2)$$

where $\kappa_s = 2E(k) - k'^2 K(k)$, E(k) is the complete elliptic integral of the second kind, a_s is the wave height defined as the vertical distance from trough to crest, and sc is a Jacobi elliptic function (recall that we have set $\lambda = 2\pi$). For antisymmetric waves, the transformation from Kinnersley's parameter set to ours is given by

$$H = \frac{\pi B}{K(k)}, \qquad c = \left(\frac{2T}{\pi \rho c_k}\right) K(k) \operatorname{cs}(B, k') \operatorname{nd}(B, k'), \qquad (C3)$$

where cs and nd are Jacobi elliptic functions. Using Kinnersley's expressions, we obtain the formula for the antisymmetric crest speed,

$$c_k = \left(\frac{4T\kappa_a}{\rho\lambda}\right)^{1/2} \left(k'^2 + \frac{\kappa_a^2 a_a^2}{\lambda^2}\right)^{-1/4} \left(1 - \frac{k^2\lambda^2}{\kappa_a^2 a_a^2}\right)^{-1/4}, \quad \frac{a_a}{\lambda} = \frac{k}{\kappa_a} \operatorname{nc}(B, k'), \quad (C4)$$

with $\kappa_a = 2E(k) - K(k)$, where a_a is the wave height, and nc is a Jacobi elliptic function.

For our calculations we will fix H and vary c. We now demonstrate that in doing this we must always arrive at a limiting steady wave profile with a trapped bubble. If His fixed it is straightforward to show that $B = HK(k)/\pi$ is monotonic increasing in k. It can then be shown that a_s/λ is a monotonic increasing function of k and becomes unbounded as $k \to k_0$, where k_0 satisfies $\operatorname{cn}(HK(k_0)/\pi, k'_0) = 0$ (recall that $\operatorname{sc} = \operatorname{sn/cn}$). Consequently a_s/λ becomes arbitrarily large as $k \to k_0$, and certainly larger than the threshold value stipulated by Kinnersley for self-intersecting waves (see his figure 3). We note that c is a continuous function of k over $[0, k_0]$ and so varying c corresponds to varying k and hence we must always arrive at a limiting wave profile with a trapped bubble, and non-physical self-intersecting profiles beyond this. A similar argument holds for antisymmetric waves which must also eventually enclose a trapped bubble and then self-intersect. M. G. Blyth and E. I. Părău

For completeness, we mention that Kinnersley showed that in the limit $k \to 1$, symmetric waves approach a limiting profile described nearly by Billingham (2006) as the 'string of beads' solution in which a periodic sequence of bulbous fluid beads, confined by upper and lower surfaces composed of parts of ellipses, are connected by asymptotically narrow neck regions providing a smooth transition from one bead to the next (see figure 5 of Kinnersley 1976). The gap between the necks on the upper and lower surface is asymptotically small, so that the waves are almost in contact. The wave profiles in this limit do not self-intersect provided that B is in the range $[0, \pi/4]$. At $B = \pi/4$ the beads are semicircular, and for $B > \pi/4$, the profiles self-intersect in the region of the necks. Noting that $K \to \infty$ as $k \to 1$, the 'string of beads' solution may be obtained numerically using the present framework by fixing B and then increasing k towards 1. The corresponding values of H and c in this process come from the formulae in (C1). We have confirmed that this procedure yields elliptic string-of-bead type profiles, connected by neck regions which nicely match Kinnersley's asymptotic solution (72), although considerable numerical difficulties are encountered in computing these profiles for values of k very close to one.

Appendix D. Krein signature

Following MacKay & Saffman (1986) we compute the Krein signatures for linear perturbations by considering the sign of the total energy, E, in one wave period in a frame of reference travelling at a nominated speed c_f . The energy is defined as $E = K + V - c_f P$, where K is the kinetic energy, V is the potential energy and P is the momentum transfer in the x direction through the ends of the reference frame. Individually, these terms are given as

$$K = \int_{\mathcal{A}} \frac{1}{2} \rho |\nabla \phi|^2 \, \mathrm{d}A, \quad V = \int_{\mathcal{S}_U} \gamma \left[(1 + \eta_x^2)^{1/2} - 1 \right] \, \mathrm{d}l + \int_{\mathcal{S}_L} \gamma \left[(1 + \zeta_x^2)^{1/2} - 1 \right] \, \mathrm{d}l,$$
$$P = \int_{\mathcal{A}} \rho \phi_x \, \mathrm{d}A, \tag{D1}$$

where ϕ is the velocity potential, \mathcal{A} is the area between the upper and the lower surface contained in one wave period, and \mathcal{S}_U , \mathcal{S}_L are the upper and lower surfaces in a period, and η is the corresponding displacement of each surface, and l is the arc length along each surface. The Krein signature is positive if E > 0 and negative if E < 0. The signature is particularly simple to calculate in the limit of small amplitude linear waves. In this case, to leading order we find using the divergence theorem for the K and P integrals and the symmetry or antisymmetry of the linear waves for the V integral,

$$K = \frac{1}{2}\rho \int_0^\lambda \phi \phi_y|_{y=\frac{H}{2}} - \phi \phi_y|_{y=-\frac{H}{2}} \, \mathrm{d}x, \quad V = \frac{\gamma}{2} \int_0^\lambda \eta_x^2 \, \mathrm{d}x + \frac{\gamma}{2} \int_0^\lambda \zeta_x^2 \, \mathrm{d}x,$$
$$P = \rho \int_0^\lambda \zeta_x \phi|_{y=-H/2} - \eta_x \phi|_{y=H/2} \, \mathrm{d}x. \tag{D 2}$$

According to linear stability theory (Taylor 1959), for waves with real wavenumber \hat{k} (which we allow to be positive or negative) and frequency $\hat{\omega}$, travelling on a sheet of fluid otherwise at rest, we have the following results. For symmetric waves, we have the dispersion relation $\hat{\omega}^2 = (\gamma/\rho)\hat{k}^3 \tanh(\hat{k}H/2)$, and

$$\phi = \phi_0 \cosh(\hat{k}y) e^{i(kx - \hat{\omega}t)} + c.c., \quad \eta = i\hat{k}\phi_0\hat{\omega}^{-1}\sinh(\hat{k}H/2) e^{i(kx - \hat{\omega}t)} + c.c., \quad (D3)$$

$\sigma_{s,m}^{\nu}$	$\sigma_{a,m}^\nu$	ν	m	s_K
_	0.299	1	2	1
0.474	_	-1	-2	-1
0.530	_	1	3	1
0.791	_	-1	-1	-1
_	1.049	1	3	1

TABLE 2. Eigenvalues, $\sigma_{a,m}^{\nu}$ and $\sigma_{s,m}^{\nu}$, and their Krein signatures, s_K , according to (4.26) and (4.27), and (D 7) and (D 8), applied for $c_f = c_a = 1.471$, for the flat sheet case $c - c_a = 0$ in figure 8 for H = 1.

with $\zeta = -\eta$, where ϕ_0 is an arbitrary complex constant, and c.c. denotes the complex conjugate. For antisymmetric waves, the dispersion relation is $\hat{\omega}^2 = (\gamma/\rho)\hat{k}^3 \coth(\hat{k}H/2)$, and we have

$$\phi = \phi_0 \sinh(\hat{k}y) e^{i(\hat{k}x - \hat{\omega}t)} + c.c., \quad \eta = i\hat{k}\phi_0\hat{\omega}^{-1}\cosh(\hat{k}H/2) e^{i(\hat{k}x - \hat{\omega}t)} + c.c., \quad (D 4)$$

with $\zeta = \eta$. For both symmetric and antisymmetric linear waves, we find

$$K = V = 2\pi\rho|\phi_0|^2 \frac{\dot{k}}{|\hat{k}|} \sinh(\hat{k}H), \qquad P = 4\pi\rho \frac{\dot{k}^2}{\hat{\omega}|\hat{k}|} \sinh(\hat{k}H)|\phi_0|^2. \tag{D5}$$

The total energy as defined above is

$$E = K + V - c_f P = 4\pi \rho \frac{\hat{k}}{\hat{c}|\hat{k}|} \sinh(\hat{k}H) |\phi_0|^2 (\hat{c} - c_f),$$
(D 6)

where $\hat{c} = \hat{\omega}/\hat{k}$. Consistent with section 4, and recalling that we are working in this paper with steady waves of period 2π , we decompose the wavenumber \hat{k} by writing $\hat{k} = p + m$, where p is a real number in the range [0, 1) and m is an integer. This allows us to relate the wave energy, and consequently the Krein signature, to the form of the perturbations adopted in (4.11). Furthermore, we may meaningfully attribute a Krein signature for a particular steady wave branch in the limit of zero amplitude by choosing $c_f = c_s$ for symmetric waves and $c_f = c_a$ for antisymmetric waves. Following MacKay & Saffman (1986), we calculate the Krein signature s_K by scrutinising the sign of E. As in the main body of the paper we set $\gamma = \rho = 1$. For symmetric perturbations we have

$$s_K = \operatorname{sgn}\left[\nu \operatorname{Im}(\sigma_{s,m}^{\nu})\right] = \operatorname{sgn}\left[\frac{\hat{c} - c_f}{\hat{c}}\right] = \operatorname{sgn}\left[\left[\hat{k}^3 \tanh(H\hat{k}/2)\right]^{1/2} - \nu \hat{k}c_f\right], \quad (D\,7)$$

where $\nu = \pm 1$ and $\hat{k} = p + m$ and $c_f = c_s$ or c_a . For antisymmetric perturbations, we have

$$s_K = \operatorname{sgn}\left[\nu \operatorname{Im}(\sigma_{a,m}^{\nu})\right] = \operatorname{sgn}\left[\frac{\hat{c} - c_f}{\hat{c}}\right] = \operatorname{sgn}\left[\left[\hat{k}^3 \operatorname{coth}(H\hat{k}/2)\right]^{1/2} - \nu \hat{k}c_f\right], \quad (D\,8)$$

for $c_f = c_s$ or c_a .

To provide an example, we consider the stability calculation for antisymmetric base waves with H = 1 shown in figure 8. Using the preceding formulae, we compute the

Krein signatures for the eigenvalues shown in the figure at $c - c_a = 0$. The results are presented in table 2.

Acknowledgements

We thank Dr Z. Wang for carrying out independent verification of some of our numerical calculations. We also thank Prof. T. Bridges and other colleagues in the water waves community for helpful discussions on Krein signature. The work of MGB was partly supported by the EPSRC under grant EP/K041134/1. The work of EP was partly supported by the EPSRC under grant EP/J019305/1.

REFERENCES

- AKERS, B. & NICHOLLS, D. P. 2012 Spectral stability of deep two-dimensional gravity water waves: repeated eigenvalues. SIAM J. Appl. Math. 72 (2), 689–711.
- AKERS, B. & NICHOLLS, D. P. 2013 Spectral stability of deep two-dimensional gravity-capillary water waves. Stud. Appl. Math. 130 (2), 81–107.
- AKERS, B. & NICHOLLS, D. P. 2014 The spectrum of finite depth water waves. Eur. J. Mech.-B/Fluids 46, 181–189.
- BARLOW, N. S., HELENBROOK, B. T. & LIN, S. P. 2011 Transience to instability in a liquid sheet. J. Fluid Mech. 666, 358–390.
- BENJAMIN, T. B & FEIR, J. E. 1967 The disintegration of wave trains on deep water part 1. theory. J. Fluid Mech. 27 (03), 417–430.
- BENJAMIN, T. B. & OLVER, P. J. 1982 Hamiltonian structure, symmetries and conservation laws for water waves. J. Fluid Mech. 125, 137–185.
- BENNEY, D. J. & ROSKES, G. J. 1969 Wave instabilities. Stud. Appl. Math 48 (377), 377–385.
- BILLINGHAM, J. 2006 Surface tension-driven flow in a slender wedge. SIAM J. Appl. Math. 66 (6), 1949–1977.
- BLYTH, M. G., PĂRĂU, E. I. & VANDEN-BROECK, J.-M. 2011 Hydroelastic waves on fluid sheets. J. Fluid Mech. 689, 541–551.
- BLYTH, M. G. & VANDEN-BROECK, J-M 2004 New solutions for capillary waves on fluid sheets. J. Fluid Mech. 507, 255–264.
- BRIDGES, T. J. & DONALDSON, N. M. 2011 Variational principles for water waves from the viewpoint of a time-dependent moving mesh. *Mathematika* 57 (01), 147–173.
- BYRD, P. F. & FRIEDMAN, M. D. 1971 Handbook of elliptic integrals for Engineers and Scientists. New York: Springer.
- CHEN, B. & SAFFMAN, P. G. 1980 Numerical evidence for the existence of new types of gravity waves of permanent form on deep water. *Stud. Appl. Math.* **62**, 1–21.
- CHEN, B. & SAFFMAN, P. G. 1985 Three-dimensional stability and bifurcation of capillary and gravity waves on deep water. *Stud. Appl. Math.* **77** (2), 125–147.
- CHOI, W. & CAMASSA, R. 1999 Exact evolution equations for surface waves. J. Engng. Mech. **125** (7), 756–760.
- CONSTANTIN, A. & STRAUSS, W. 2010 Pressure beneath a stokes wave. Comm. Pure Appl. Math. 63 (4), 533–557.
- CRAPPER, G. D. 1957 An exact solution for progressive capillary waves of arbitrary amplitude. J. Fluid Mech. 2 (06), 532–540.
- CROWDY, D. G. 1999 Exact solutions for steady capillary waves on a fluid annulus. J. Nonlin. Sci. 9 (6), 615–640.
- DECONINCK, B. & OLIVERAS, K. 2011 The instability of periodic surface gravity waves. J. Fluid Mech. 675, 141–167.
- DECONINCK, B. & TRICHTCHENKO, O. 2014 Stability of periodic gravity waves in the presence of surface tension. *Eur. J. Mech.-B/Fluids* **46**, 97–108.
- DIAS, F. & KHARIF, C. 1999 Nonlinear gravity and capillary-gravity waves. Ann. Rev. Fluid Mech. 31 (1), 301–346.

- DJORDJEVIC, V. D. & REDEKOPP, L. G. 1977 On two-dimensional packets of capillary-gravity waves. J. Fluid Mech. **79** (04), 703–714.
- DYACHENKO, A. I., KUZNETSOV, E. A., SPECTOR, M. D. & ZAKHAROV, V. E. 1996*a* Analytical description of the free surface dynamics of an ideal fluid (canonical formalism and conformal mapping). *Phys. Lett. A* **221** (1), 73–79.
- DYACHENKO, A. I., ZAKHAROV, V. E. & KUZNETSOV, E. A. 1996b Nonlinear dynamics of the free surface of an ideal fluid. *Plasma Phys. Rep.* 22, 829–840.
- GROVES, M. D. & TOLAND, J. F. 1997 On variational formulations for steady water waves. Arch. Rat. Mech. and Anal. 137 (3), 203–226.
- HAMMACK, J. L. & HENDERSON, D. M. 1993 Resonant interactions among surface water waves. Ann. Rev. Fluid Mech. 25 (1), 55–97.
- HOGAN, S. J. 1985 The fourth-order evolution equation for deep-water gravity-capillary waves. Proc. Roy. Soc. A **402** (1823), 359–372.
- HOGAN, S. J. 1988 The superharmonic normal mode instabilities of nonlinear deep-water capillary waves. J. Fluid Mech. 190, 165–177.
- KINNERSLEY, W. 1976 Exact large amplitude capillary waves on sheets of fluid. J. Fluid Mech. 77 (02), 229–241.
- KREIN, M. G. 1950 A generalization of some investigations of linear differential equations with periodic coefficients **73**, 445–448.
- LONGUET-HIGGINS, M. S. 1978 The instabilities of gravity waves of finite amplitude in deep water. i. superharmonics. *Proc. Roy. Soc. Lond. A* pp. 471–488.
- MACKAY, R. S. 1987 Stability of equilibria of hamiltonian systems. Hamiltonian Dynamical Systems: A reprint selection pp. 137–153.
- MACKAY, R. S. & SAFFMAN, P. G. 1986 Stability of water waves. Proc. Roy. Soc. Lond. A **406** (1830), 115–125.
- PEREGRINE, D. H., SHOKER, G. & SYMON, A. 1990 The bifurcation of liquid bridges. J. Fluid Mech. 212, 25–39.
- RAYLEIGH, LORD 1896 The theory of sound. vol. ii .
- SAFFMAN, P. G. 1985 The superharmonic instability of finite-amplitude water waves. J. Fluid Mech. 159, 169–174.
- SANDSTEDE, B. 2002 Stability of travelling waves pp. 983–1055, In: B. Fiedler, ed. Handbook of Dynamical Systems II, North-Holland.
- SQUIRE, H. B. 1953 Investigation of the instability of a moving liquid film. British J. Appl. Phys. 4 (6), 167.
- TAYLOR, G. I. 1959 The dynamics of thin sheets of fluid. ii. waves on fluid sheets. Proc. Roy. Soc. Lond. A 253 (1274), 296–312.
- TIRON, R. & CHOI, W. 2012 Linear stability of finite-amplitude capillary waves on water of infinite depth. J. Fluid Mech. 696, 402–422.
- TURNER, M. R. & BRIDGES, T. J. 2015 Time-dependent conformal mapping of doublyconnected regions. Advances in Computational Mathematics pp. 1–26.
- VASAN, V. & DECONINCK, B. 2013 The bernoulli boundary condition for traveling water waves. Appl. Math. Lett. 26 (4), 515–519.
- VIOTTI, C., DUTYKH, D. & DIAS, F. 2014 The conformal-mapping method for surface gravity waves in the presence of variable bathymetry and mean current. *Proceedia IUTAM* **11**, 110–118.
- WANG, Z. 2015 Private communication.
- WILKENING, J. & VASAN, V. 2015 Comparison of five methods of computing the dirichlet– neumann operator for the water wave problem. *Contemp. Math.* 635, 175–210.
- WILLIAMSON, J. 1936 On the algebraic problem concerning the normal forms of linear dynamical systems. Amer. J. Math. pp. 141–163.